# STATE OF LOUISIANA

# I-10 AND I-12 COLLEGE FLYOVER RAMP DESIGN-BUILD PROJECT

EAST BATON ROUGE PARISH

STATE PROJECT NO. H.013897 FEDERAL PROJECT NO. H0113897

# **REQUEST FOR PROPOSALS**

February 11, 2020 CONFORMED COPY

TABLE OF CONTENTS







#### TABLE OF CONTENTS

#### **INSTRUCTIONS TO PROPOSERS**

**Instructions to Proposers** 

Appendix A – Technical Proposal Instructions

Appendix B – Lump Sum Price Proposal Instructions

Appendix C – Proposal Forms

Form of Proposal

Non-Collusion Form

Proposal Bond

Form C – Single Point of Contact

Form CR – Commitment to Assign Identified Resources to Project

Form CRBI – Certification Regarding Prohibition of

Discriminatory Boycotts of Israel

Form CRCF – Certification Regarding Use of Contract Funds for Lobbying

Form DBEC – Disadvantaged Business Enterprise Certification

Form DU – Design Unit Descriptions

Form KP – Key Personnel Information

Form LSI – Letter of Subcontract Intent

Form NS – Named Subcontractors

Form O – One-on-One Meeting Confidentiality and Non-

Disclosure Agreement

Form PC1 – Price Center 1, Preliminaries and General

Requirements

Form PC2 – Price Center 2, Project-Wide Engineering and Design

Activities

Form PC3 – Price Center 3, Project-Wide Maintenance of Traffic

Form PC4 – Price Center 4, Project-Wide Environmental

Mitigation and Compliance

Form PC5 - Price Center 5, Project-Wide Hazardous and

Contaminated Substances Remediation Activities

Form PCD – Price Center Descriptions

Form PCP – Schedule of Progress Checkpoints

Form PP – Lump Sum Price Proposal Cover Sheet

Form PPS-P – Proposal Periodic Payment Schedule (Format)

Form Q – Request for Proposals Question Form

Form SP – Schedule of Prices

#### **CONTRACT DOCUMENTS**

Part 1 – Design-Build Agreement

Appendix A – Project Scope

Part 2 – Design-Build Sections 100s

DB 101 – Acronyms and Abbreviations and Definitions

DB 102 – Requirements and Conditions

DB 103 – Partnering, Bonds, and Notice to Proceed
Appendix 103A – Payment, Performance, and Retainage Bonds Form

DB 104 – Scope of Work

DB 105 – Control of the Work

DB 106 – Control of Material

DB 107 – Legal Relations and Responsibility to the Public Appendix 107A – Federal Aviation Administration Notice of Proposed Construction or Alteration

DB 108 – Prosecution and Progress

 $Appendix\ 108A-Forms$ 

Appendix 108B – Baseline Progress Schedule

Appendix 108C – Key Personnel Qualifications and Requirements

DB 109 – Lump Sum Price, Progress, and Payment Appendix 109A - Forms

DB 110 – [PLACEHOLDER]

DB 111 – Design Management and Design Quality Control Appendix 111A - Forms

DB 112 – Construction Quality Control and Quality Assurance

DB 113 – Design-Builder's Quality Plan

DB 114 – Federal Requirements

Appendix 114A – Federal Requirements Appendix

DB 115 – Project Closeout

College Flyover DB – Draft Final CQAP February 2020.pdf

#### Part 3 – Design Requirements and Performance Specifications

Appendix A – Performance Specifications

**Drainage Performance Specification** 

**Environmental Performance Specification** 

Geotechnical Performance Specification

Intelligent Transportation Systems Performance Specification

Lighting Performance Specification

Maintenance During Construction Performance Specification

Maintenance of Traffic Performance Specification

Pavement Structure Performance Specification

Permanent Traffic Control Performance Specification

Project Office and Field Office Performance Specification

**Public Information Performance Specification** 

Right-of-Way Acquisition Performance Specification

Roadway Performance Specification

Sound Barriers Performance Specification

Structures Performance Specification

**Utilities Performance Specification** 

#### Part 4 – Request for Proposals Plans

Appendix A – I-10 & I-12 College Dr Flyover Ramp Project Limits and Conceptual Layout

# <u>APPENDIX B – I-10 & I-12 COLLEGE DR FLYOVER RAMP REVISED</u> PROJECT LIMITS

#### Part 5 – Engineering Data

folder: Baton Rouge Green

file: H.013897 BRG Cost Estimate.pdf

folder: Bridge Reports

folder: 052770 - I-10 WB over Wards Creek

file: Inspection Report.pdf file: Rating Report.pdf

folder: 611950 - I-10 WB over I-12 EB

file: Inspection Report.pdf file: Rating Report 1997.pdf file: Rating Report 2002.pdf

folder 612090 - I-12 WB to I-10 EB (Ramp)

file: Inspection Report.pdf file: Rating Report.pdf

folder: Bridge Lead Testing

file: H.013897 10Wover12E and 12Wto10E Lead Test Results file: H.013897 10W over Ward Creek Lead Test Results.pdf

folder: Environmental

folder: Environmental Documents [Placeholder]

file: H.013897 USACE JD

file: H.013897 CE Document FHWA APP.pdf

folder: Noise Study

file: H.013897 TNM Model

folder: Permits

folder: Shape Files

file: 040\_012\_001\_Wetlands\_061418.cpg file: 040\_012\_001\_Wetlands\_061418.dbf file: 040\_012\_001\_Wetlands\_061418.idx file: 040\_012\_001\_Wetlands\_061418.prj file: 040\_012\_001\_Wetlands\_061418.sbn file: 040\_012\_001\_Wetlands\_061418.sbx file: 040\_012\_001\_Wetlands\_061418.shx file: 040\_012\_001\_Wetlands\_061418.shx

folder: Phase I ESA

file: H.004100 Phase I ESA Report

file: H.004100 Phase I ESA Report-Appendices

folder: Geotechnical Data

file: H.013897 Boring Logs-Final-Sealed

file: H.013897 Geotechnical Field and Lab Report

file: H.013897 Raw geotechnical data.gpj

```
file: H.013897 Soil Survey
folder: Hydraulics
       file: H.013897 Hydraulics Analysis.pdf
folder: Non-Standard Items
       file: NS Latex Modified Concrete Overlay (05-17).pdf
       file: NS Visual Barrier (09-19).pdf
       file: NS Fiber Optic Cable (05-17) (NSITS).pdf
       file: NS_Fiber_Optic_Conn_Splice_(05-17)_(NSITS).pdf
       file: NS_Fiber_Optic_Conn_Splice_Tray_(05-17)_(NSITS).pdf
       file: NS_Pullbox_In_Ground_(05-17)_(NSITS).pdf
       file: NS Splice Closure, Outdoor (05-17) (NSITS).pdf
folder: Special Provisions
       file: SP Removal of Bridge (Hydrodemolition)(04-19).pdf
folder: Survey
       folder: Updated Survey
              folder: ALG File
                     file: H.004100.5_Phase II & III.alg
              folder: Documents
                     file: H.004100.5_Project Control Report.pdf
                     file: H.004100.5 Project Location Report Phase III.pdf
                     file: H.004100.5_TBM Tubultation Form_Phase III.pdf
                     file: H.005100.5 Utility Letter District.pdf
                     file: H.004100.5_Utility Letter HQ.pdf
                     file: H.004100.5 Utility Owner Contact List.xls
                     file: H.004100.5 Work Area Sketch.pdf
              folder: Electronic Survey
                     file: H.004100.5 2D Alignment Phase III.dgn
                     file: H.004100.5 DTM Phase III.dgn
                     file: H.004100.5_DTM Phase III_Bridges.dgn
                     file: H.004100.5 Phase III.alg
                     file: H.004100.5_Phase III.dgn
                     file: H.004100.5 Phase III.dtm
                     file: H.004100.5 Phase III All Points.txt
                     file: H.004100.5_Phase III_All Points 2.txt
                     file: H.004100.5 Phase III City Lake Bridge.dtm
                     file: H.004100.5_PhaseIII_I10 at College.dtm
                     file: H.004100.5 PhaseIII I10 over I12.dtm
                     file: H.004100.5 Phase III I10.dtm
                     file: H.004100.5_Phase III_I12 LOOP TO I10.dtm
                     file: H.004100.5 Phase III Narin Dr.dtm
                     file: H.004100.5 Phase III Wards Creek.dtm
              folder: Field Data
                     folder: Bench Levels
```

```
folder: GSIFiles (150 files with GSI file extensions)
folder: Levels
      file: 171195 DIGITAL FIELDBOOK - FORTE &
      TABLADA – FINAL.xls
      file: 17200000CO011519 Line06.xls
      file: 17200000CO011619 Line01.xls
      file: 17200000CL011619 Line01.xls
      file: 17200000CL011719 Line01.xls
      file: 17200000CL012219_Line01.xls
      file: 17200000CL012219 Line02.xls
      file: 17200000CL032119 Line01.xls
      file: 17200000CL032519 Line01.xls
      file: 17200000CL032619 Line01.xls
      file: 17200000CL032719_Line01.xls
      file: 17200000ML021319 Line01.xls
      file: 17200000WB011619 Line01.xls
      file: 17200000WB011719 Line01.xls
      file: 17200000WB012919 Line01.xls
      file: 17200000WB013119 Line01.xls
      file: 17200000WB020519_Line02.xls
      file: 17200000WB020619 Line01.xls
      file: 17200000WB020719 Line01.xls
      file: 17200000WB021419_Line01.xls
      file: 17200000WB021419_Line02.xls
      flie: 17200000WB031119 Line01.xls
      file: 17200000WB032119 Line01.xls
      file: 17200000WW011419 Line01.xls
      file: 17200000WW011619 Line01.xls
      file: 17200000WW011719 Line01.xls
      file: 17200000WW011719_Line02.xls
      file: 17200000WW022819 Line01.xls
      file: 17200000WW030719 Line01.xls
      file: 17200000WW030719 Line02.xls
      file: 17200000WW0112219_Line01.xls
folder: FWD
      file:H.004100.5_Phase III.fwd
folder: GPS Files
      folder: GPS-2
             folder: 01-11-18
                    file: 1232 0111 080849.m00
                    file: 1232_0111_124011.m00
             folder: 01-12-18
                    file: 1232 0112 075010.m00
                    file: 1232_0112_130310.m00
             folder: 01-19-18
                    file: 1232_0119_100233.m00
```

```
folder: 02-20-18
             file:1232 0220 131354.m00
      folder: 04-05-18
             file: 6683_0405_074220.m00
folder: GPS-5
      folder: 01-12-18
             file: 0612 0112 074423.m00
      folder: 01-16-18
             file: 1232_0116_073828m00
             file: 1232_0116_115558m00
      folder: 01-18-18
             file:6683 0118 113117.m00
folder: GPS-6
      folder: 01-11-18
             file: 6683 0111 081531.m00
      folder: 01-16-18
             file: 4170 0116 120602.m00
      folder: 01-18-18
             file: 1232_0118_100101.m00
      folder: 01-19-18
             file: 6683_0119_102300.m00
folder: GPS-7
      folder: 01-11-18
             file: 6712_0111_080126.m00
      folder: 01-18-18
             file: 6712_0118_091735.m00
folder: GPS-8
      folder: 01-11-18
             file: 4170_0111_080515.m00
      folder: 01-16-18
             file:6712_0116_123515.m00
      folder: 01-18-18
             file: 4170 0118 092933.m00
      folder: 02-20-18
             file: 1232 0220 101540.m00
folder: GPS-9
      folder: 01-11-18
             file: 6683_0111_135927.m00
      folder: 01-12-18
             file: 6683_0112_130237.m00
      folder: 01-16-18
             file: 4170_0116_072049.m00
      folder: 02-20-18
             file: 4170_0220_124840.m00
folder: GPS-10
      folder: 01-12-18
```

```
file: 6712_0112_125402.m00
                            folder: 01-18-18
                                   file: 6683 0118 093037.m00
                                   file: 6683_0118_134818.m00
                     folder: GPS-11
                            folder: 01-11-18
                                   file: 6712 0111 124943.m00
                            folder: 01-18-18
                                   file: 4170_0118_115538.m00
                     folder: GPS-12
                            folder: 01-12-18
                                   file: 6683 0112 075302.m00
                            folder: 01-16-18
                                   file: 6712_0116_072259.m00
                            folder: 01-18-18
                                   file: 1232_0118_121943.m00
                                   file: 1232 0118 133605.m00
                            folder: 04-05-18
                                   file: 4170 0405 073233.m00
                     folder: GPS-13
                            folder: 01-12-18
                                   file: 4170_0112_130601.m00
                            folder: 01-18-18
                                   file: 4170_0118_140948.m00
                     folder: GPS-14
                            folder: 01-12-18
                                   file: 4170 0112 081625
                            folder: 01-18-18
                                   file: 6712 0118 144222.m00
                     folder: GPS-15
                            folder: 04-05-18
                                   file: 1232 0405 074701.m00
                                   file: 1232 0405 074752.m00
                     folder: GPS-16
                            folder: 04-05-18
                                   file: 6712_0405_074548.m00
                                   file: 6712 0405 074700.m00
                                   file: 6712 0405 074807.m00
              folder: Processed Files (231 files with .fwd file extension)
              folder: RAW (446 files with .sdr file extensions and 261
              files with .raw file extensions)
folder: Field Notes (212 files with .pdf file extensions)
folder: Reference File Update
       file: H.004100.5_Phase III_Additional Bridge Data.dgn
       file: H.004100.5 Phase III Additional Bridge Data.fwd
folder: Property Survey
```

```
folder: Geometry
      file: H013897 RWpnts.csv
folder: Miscellaneous Plats
      file: 2486 001.pdf
      file: assessor info.pdf
      file: CLOISTER THE.jpg
      file: CLOISTER THE.pdf
      file: CLOISTER THE_7A.jpg
      file: CLOISTER THE_7A.pdf
      file: CORPORATE SQUARE 44A (1).jpg
      file: CORPORATE SOUARE 44A (1).pdf
      file: CORPORATE SQUARE 44A.jpg
      file: CORPORATE SQUARE 44A.pdf
      file: H103897_MAPS.pdf
      file: index map 1.pdf
      file: index map 2.pdf
      file: index map 2a.pdf
      file: index map 2b.pdf
      file: index maps.pdf
      file: JEFFERSON PLACE 1.jpg
      file: JEFFERSON PLACE 1.pdf
      file: JEFFERSON PLACE_1.jpg
      file: JEFFERSON PLACE 1.pdf
      file: maps.pdf
folder: Survey
      file: Baton_Rouge_East_O30091D1_geo.pdf
      file: Baton Rouge West O30091D2 geo.pdf
      file: border_right-of-way_plan.dgn
      file: border right-of-way plan title sheet.dgn
      file: border right-of-way plan-Default.dwn
      file: H013897_000.dgn
      file: H013897 000.pdf
      file: H013897 001.dgn
      file: H013897_001.pdf
      file: H013897_002.dgn
      file: H013897_002.pdf
      file: H013897 003.dgn
      file: H013897 003.pdf
      file: H013897 004.dgn
      file: H013897_004.pdf
      file: h013897 exrw.dgn
      file: H013897 Property Survey.pdf
      file: Points.dgn
      file: right-of-way_title sheet.dgn
      file: VIC-5.tfw
      file: VIC-5.tiff
```

folder: Traffic

```
file: La DOTD and FHWA Draft MOU for IMR (4-9-20).pdf
                     folder: Additional Traffic Data
                            folder: Origin Destination Data
                                   file: H.013897 LADOTD Provided Origin Destination
                                   Information
                            file: 1 Appendix 1A- Count Checklists.pdf
                            file: 7 Appendix 1B- Final Data Collection Results Report (College
                            TMC 3-31-2011).pdf
                            file: 2019 Congestion Scan (Essen to Acadian).png
                            file: 2019 Congestion Scan (Siegen to LA 1).png
                            file: College (Bennington to Concord) NB ADT.pdf
                            file: College (Bennington to Concord) SB ADT.pdf
                            file: College (Concord to Perkins) NB ADT.pdf
                            file: College (Concord to Perkins) SB ADT.pdf
                            file: College (Constitution to Bennington) NB ADT.pdf
                            file: College (Constitution to Bennington) SB ADT.pdf
                            file: College (Corporate to I-10 WB Ramp) NB ADT.pdf
                            file: College (Corporate to I-10 WB Ramp) SB ADT.pdf
                            file: College (I-10 WB Ramp to I-10 EB Ramp) NB ADT.pdf
                            file: College (I-10 WB Ramp to I-10 EB Ramp) SB ADT.pdf
                            file: College @ Constitution and I-10 EB (9-9-14) (S-327) .pdf
                            file: College @ Corporate (03-17-20) (C-026) .pdf
                            file: College @ I-10 WB 2-10-11.pdf
                            file: College @ I-10 Westbound (3-18-20) (S-036).pdf
                            file: Congestion Scan Results.xls
                            file: I-10 EB @ College Dr Volume.ipg
                            file: I-10 EB @ College Dr Volume.pdf
                            file: Site 59 COLLEGE DR @ I-10 WB RAMPS.pdf
                           file: Speed Curves from Essen to Acadian.pdf
                     folder: Traffic Assignment
                            file: H.013897 2015 BaseYear NoBuild.pdf
                     folder: Traffic Assignments
                            file: CRPC Traffic Assignment 2022-2042.pdf
                            file: CRPC TransCAD Map 2022 and 2042.pdf
                     folder: MOU
                           file: H.013897 – FHWA Approved MOU for IMR.pdf<del>LA DOTD</del>
and FHWA - Signed MOU for IMR.pdf
                     folder: Sign Support Reports
                            file: 6117-060 8.18.2016.pdf
                           file: 6117-079 9.20.2016.pdf
                            file: 6117-080 9.10.2016.pdf
                            file: 6117-120 10.12.2016.pdf
                           file: 6117-126 10.12.2016.pdf
                            file: 6117-127 10.12.2016.pdf
                            file: 6117-128 10.12.2016.pdf
```

```
file: 6117-133 10.14.2016.pdf
       file: 6117-134 10.14.2016.pdf
       file: 6117-136 10.14.2016.pdf
       file: 6117-137 10.14.2016.pdf
       file: 6117-138 10.14.2016.pdf
       file: 6117-141 10.20.2016.pdf
       file: 6117-192 12.21.2016.pdf
       file: 6117-192 12.21.2016.pdf
folder: Mesoscopic Model
       folder: Final AM
              folder: errors
              folder: Media
              folder: Scripts
              folder: tmp
              file: BR AM FINAL.dqp
              folder: BR_AM_FINAL (zipped)
              file: charts
              file: legends
              file: properties
              folder: Scenarios (zipped)
              file: timespace
              file: worksheets
       folder: Final PM
              folder: Animation
                     folder: layers
                            file: Vehicles
                            file: Web Basemap
                     folder: PM
                            folder: Calibration 22
                                 file: Dynameg 191014 131846.webm
                                 file: Dynameq_191014_144141 (MP4)
                            file: custom subareas
                            file: dynameg subareas
              folder: errors
              folder: Media
              folder: Scripts
              folder: tmp
              file: BR_PM_FINAL.dqp
              file: charts
              file: legends
              file: properties
              folder: Scenarios (zipped)
              file: timespace
              file: worksheets
       file: 3TrafficVolume_VehicleClassCounts_UpdateOct2018_map
       .kmz
```

folder: Appendix A-2 - Raw Traffic Count Data (zipped)

folder: Appendix B-1 - CRPC Travel Demand Model (zipped)

<u>folder: Appendix B-2 - Traffic Signal Inventory (zipped)</u>

folder: Appendix B-3 - Origin-Destination Data (zipped)

file: DYNAMEQ Model User Information.pdf

file: H004100-Traffic Eng Analysis Rpt - Mesoscopic Model

Development and Calibration-FINAL.pdf

folder: Traffic Counts

file: Legend for traffic counts.pdf

file: Site 10-11-55.pdf

file: Site 56.pdf file: Site 57.pdf

file: Site 58.pdf

Part 6 – Design Builder's Proposal [PLACEHOLDER]

#### REFERENCE DOCUMENTS

folder: As Builts

file: 450-10-0010 As-built I-10 and I-12 College to Airline.pdf file: 450-10-19 AB I-10 College to Seigen-structure asbuilts.pdf

file: 450-10-0099 AB I-10 - I-12 widening 2.pdf file: 450-10-0999 AB I-10 - I-12 widening.pdf file: 450-10-0108 I-12 - LA 3246 (Siegen LN).pdf

file: 450-10-0113 and 454-01-0064 I-10 and I-12 Sound walls.pdf

file: 450-10-0123 I-10 off-ramp at College Drive.pdf file: 454-10-0113 As built of 2-7x7 RCB extension.pdf

file: 737-96-0035 ITS Asbuilts.pdf

file: 737-96-0035 ITS in Interchange-H.013897.pdf

file: 737-96-0087 AB - signs.pdf

file: As-built EB Profile from Lakes to split.pdf file: As-built WB Profile from Lakes to split.pdf

file: H.012748 Baton Rouge hubsites-emergency generator-asbuilts.pdf

file: 454-01-0054 I-12 Widening I-10 to I-12 AB.pdf

file: 454-01-0054 I-12 Widening I-10 to I-12 Final Tracing.pdf

folder: Geotechnical

file: H.013897 Geotech Report - Resistivity Testing.pdf

folder: Baton Rouge Green

file: BRG Tree Inventory.pdf

folder: Conceptual Layouts folder: Layouts

file: CBR\_10\_8

file: CBR\_10\_9

```
file: CBR_11_8
              file: CBR 11 9
              file: College Dr Flyover-Revised.dgn
              file: Existing RW.dgn
              file: H.013897 College Dr to I10-I12 Exhibit V2-black-image
              file: H.013897 Conceptual layouts-mod ramps
              file: I-10 College Dr Tight Flyover Exit Ramp Profile
              file: I-10 College Dr Tight Flyover Exit Ramp with I-12 Exit Ramp Inside
              file: I-10 College Dr Western Tight Flyover Exit Ramp Profile
              file: I-10 College Dr Western Tight Flyover Exit Ramp
       folder: Public Input
              file: H.013897 Public Input Alt Layout
folder: Environmental Documents
       file: H.013897 Draft CE Document.pdf
folder: Hydraulics
       folder: EBR Drainage and Sewer
              file: 044d.tif
              file: 045d.pdf
              file: Bocage Lakes – 3<sup>rd</sup> Drainage.tif
              file: Cortana – As-Built Wye – Trunk Line.tif
              file: Cortana – As-Built Wye.tif
              file: Cortana – Drainage.tif
              file: Jeff Place Office Park – As-Built Wye.pdf
              file: Jeff Place Office Park – Drainage.pdf
              file: Jefferson PL – 1<sup>st</sup> 2<sup>nd</sup> 3<sup>rd</sup> As-Built Wye.pdf
              file: Jefferson Place 5<sup>th</sup> Drainage.pdf
              file: Jefferson Place 5<sup>th</sup> Final.pdf
              file: The Cloister – 1<sup>st</sup> As-Built Wye.tif
              file: The Cloister – 1<sup>st</sup> Drainage.tif
       folder: EBR Outfall Shape Files
              file: EBR_DRAINAGE_OUTFALL.cpg
              file: EBR DRAINAGE OUTFALL.dbf
              file: EBR DRAINAGE OUTFALL.idx
              file: EBR DRAINAGE OUTFALL.pri
              file: EBR DRAINAGE OUTFALL.shp
              file: EBR DRAINAGE OUTFALL.shp
              file: EBR DRAINAGE OUTFALL.shx
       folder: I-10 W College Dr to Wards Creek Outfall photos
              file: Barnes_and_Noble_Outfall.jpg
              file: Citiplace Apts Ward Creek outfall.jpg
              file: Citiplace_Movie_N_Side_Ward_outfall.jpg
              file: CrackerBarrel Billboard Outfall.ipg
              file: I-10 Ditch outfalls list.xls
              file: Richmond_Inn_and Suites_outfall.jpg
```

```
file: W_of_Gordan_McKernan_Outfall.jpg
              file: W Ward Creek-Citiplace Apts end Section Outfall.jpg
       folder: USACE FRR Project EBR
              file: ART-EBR FeasibilityStudyV1 - Main Report and EIS.pdf
              file: ART-EBR FeasibilityStudyV2 - FCSA, EBR Drainage Projects, and
              Engineering Investigations.pdf
              file: EBR FRMP Details.pdf
              file: EBR FRMP Map.pdf
              file: EBR FRMP Overview.pdf
      folder: USACE Hydraulic Models
                    folder: Land Cover
                           file: LandCover-All Wetland.13.hdf
                           file: LandCover-All Wetland.13.tif
                     folder: Ward Creek Terrain
                           file:DOTD LiDAR 06m Ward.DOTD LiDAR 06m
                            Ward.tif
                            file: DOTD LiDAR_06m_Ward.hdf
                           file: DOTD_LiDAR_06m_Ward.vrt
                           file: ReadMe
                           file: Ward Creek.g07
                           file: Ward Creekg07.hdf
folder: ITS
      file: I-10 & I-12 College Drive to Essen Lane.kmz
folder: Lighting
       file: H.012875 Juban lighting construction plans.pdf
folder: Median Barrier Details
       file: Single slope barrier detail 42in and 48in min-example 1.pdf
       file: Single slope barrier detail 42in and 48in min-example 2.pdf
       file: Single slope barrier detail 54in min-example 1.pdf
       file: Single slope barrier detail 54in min-example 2.pdf
       file: Single slope barrier detail 54in min-example 3.pdf
folder: SUE
      file: H.013897 SUE 12-2019
       file: H.013897 Entergy map I-10 split 1.pdf
      file: H.013897 Entergy Service Points
folder: Traffic
      folder: Draft IMR
              file: College Dr IMR Appendix B_8.8.19.pdf
              file: College Dr IMR Appendix C 8.8.19.pdf
              file: College Dr IMR Appendix D 10.4.19.pdf
              file: College Dr IMR Chapter 1 DCR 8.8.19.pdf
              file: College Dr IMR Chapter 2 8.8.19.pdf
```

file: College Dr IMR Chapter 3\_8.8.19.pdf

file: College Dr IMR DCR Appendix-Appendix A\_8.8.19.pdf

# STATE OF LOUISIANA

# I-10 & I-12 COLLEGE DR FLYOVER RAMP DESIGN-BUILD PROJECT

EAST BATON ROUGE PARISH

STATE PROJECT NO. H.013897 FEDERAL PROJECT NO. H013897

# **REQUEST FOR PROPOSALS**

February 11, 2020 CONFORMED COPY

## **INSTRUCTIONS TO PROPOSERS**







## TABLE OF CONTENTS

1.0		INTRODUCTION	1		
1.1		PROJECT GOALS1			
	1.2	THE PROPOSAL			
		1.2.1 Documents in the Request for Proposals			
		1.2.2 Executive Summary	22		
		1.2.3 Technical Proposal			
		1.2.4 Lump Sum Price Proposal	2 <del>2</del>		
		1.2.5 Inclusion in Contract	2 <del>2</del>		
		1.2.6 Required Forms			
		1.2.7 Language in Proposal	33		
		1.2.8 Property of the Louisiana Department of Transportation and Develo	pment3 <del>3</del>		
		1.2.9 Errors.	33		
	1.3	ABBREVIATIONS			
	1.4	DEFINITIONS	44		
	1.5	IMPROPER CONDUCT	6 <del>6</del>		
		1.5.1 Prohibited Activities			
		1.5.2 Non-Collusion Form	6 <del>6</del>		
	1.6	LANGUAGE REQUIREMENTS	77		
	1.7	PROPOSAL SCHEDULE	77		
		1.7.1 Anticipated Schedule			
		1.7.2 Proposal Due Date	8 <del>8</del>		
	1.8	INSURANCE	88		
	1.9	CHANGES TO THE PROPOSER'S ORGANIZATION	88		
	1.10	INELIGIBLE FIRMS	9 <del>9</del>		
		1.10.1 List of Ineligible Firms			
	1.11	PROJECT SCOPE AND BUDGET	10 <del>10</del>		
	1.12	DISADVANTAGED BUSINESS ENTERPRISE REQUIREMENTS	11 <del>11</del>		
	1.13	ENVIRONMENTAL STATUS AND MITIGATIONS			
	<u>1.14</u>	PROHIBITION OF DISCRIMINATORY BOYCOTTS OF ISRAEL	12 <del>12</del>		
<b>2.0</b>		PROCUREMENT PROCESS	12 <del>12</del>		
	2.1	METHOD OF PROCUREMENT	12 <del>12</del>		
	2.2	RECEIPT OF THE REQUEST FOR PROPOSALS AND OTHER			
	<u>INFOI</u>	RMATION			
		2.2.1 Louisiana Department of Transportation and Development Designa			
		of Contact	13 <del>13</del>		
		2.2.2 Rules of Contact			
	2.3	ADDENDA AND RESPONSES TO QUESTIONS			
		2.3.1 Addenda	14 <u>14</u>		
		2.3.2 Correspondence and Information.			
		2.3.3 Responses to Questions.			
		2.3.4 Date for Issuance of Final Addendum and Responses to Questions .			
	2.4	COMPLIANT PROPOSAL			
	2.5	NON-PUBLIC PROCESS	16 <del>15</del>		

2.6	PROPOSAL STIPEND.	17 <del>16</del>
2.7	SUBMISSION OF PROPOSALS	17 <del>17</del>
	2.7.1 Submission of a Proposal	
	2.7.2 Modifications to a Proposal	18 <del>17</del>
	2.7.3 Withdrawal of a Proposal	
	2.7.4 Public Opening of Lump Sum Price Proposals	
	2.7.5 Late Proposals	18 <del>18</del>
<u>2.8</u>	EXAMINATION OF THE REQUEST FOR PROPOSALS AND WORK S	SITE19 <del>18</del>
3.0	PROPOSAL REQUIREMENTS	19 <del>19</del>
3.1	LICENSING REQUIREMENTS	19 <del>19</del>
3.2	CURRENCY	19 <del>19</del>
3.3	PROPOSAL BOND.	
	3.3.1 Requirements	19 <del>19</del>
	3.3.2 Return of Proposal Bond	
	3.3.3 Surety Requirements	
	3.3.4 Rights Reserved	
3.4	SIGNATURES REQUIRED	20 <del>20</del>
3.5	NUMBERS OF DOCUMENTS	20 <del>20</del>
	3.5.1 Proposal Bond	2020
	3.5.2 Technical Proposal	
	3.5.3 Lump Sum Price Proposal	20 <del>20</del>
	3.5.4 Cost of Preparing Proposal	20 <del>20</del>
	3.5.5 Obligation to Award	
4.0	PRE-PROPOSAL MEETINGS AND SUBMITTALS	21 <del>20</del>
4.1	JOINT INFORMATIONAL MEETINGS	2121
4.2	ONE-ON-ONE MEETINGS	2121
4.3	ALTERNATIVE TECHNICAL CONCEPT SUBMITTALS	$\frac{21}{21}$
4.3	4.3.1 Alternative Technical Concepts	
	4.3.2 Preliminary ATC Process	
	4.3.2.1 Preliminary ATC Requirements	
	4.3.2.2 Initial Determination by the LA DOTD.	2323
	4.3.3 Pre-Proposal Submission of Alternative Technical Concepts	
	4.3.4 Louisiana Department of Transportation and Development Review	
	Proposal Submission of Alternative Technical Concepts	
	4.3.5 Incorporation of Alternative Technical Concepts in the Contract	2527
	Documents	2525
	4.3.6 Confidentiality	
	4.3.7 Alternative Technical Concept Meetings	2625
	4.5.7 Mechative rechinear Concept Weetings	
5.0	CONTRACT AWARD AND EXECUTION	26 <del>25</del>
<u>5.1</u>	CONTRACT AWARD	26 <del>25</del>
5.2	EXECUTION OF CONTRACT	27 <del>2</del> 6
6.0	PROPOSAL EVALUATIONS	27 <del>27</del>
U·U	I KOI OBAL E YALUA HONS	

<u>6.1</u>	6.1 EVALUATION FACTORS AND CRITERIA		
	6.1.1 Proposal Responsiveness		
6.1.2 Pass/Fail Evaluation Factors			
	<u>6.1.2.1</u>	Legal Pass/Fail Evaluation Factor	29 <del>29</del>
	6.1.2.2 Financial Pass/Fail Evaluation Factor		
	6.1.3 Technical Evaluation Factors and Subfactors and Their Relative		
		e	
	6.1.3.1	Technical Solutions Technical Evaluation Factor	
	<u>6.1.3.2</u>	<del></del>	
		mp Sum Price Proposal	
6.2	EVALUA	TION GUIDELINES	32 <del>32</del>
	6.2.1 Te	chnical Solutions and Organization and Key Personnel Technical	
		n Factors	
		ting/Scoring Conversion Table	
<u>6.3</u>		CATIONS	
<u>6.4</u>		UM AFTER PROPOSAL SUBMISSION	
6.5		ESENTATIONS	
		neral	
		ound Rules	
		der of Presentations	
6.6		ON DETERMINATION	
<u>6.7</u>	CONFIRM	MATION OF TECHNICAL SCORE	<u>36<del>35</del></u>
7.0	PROTEST	TS	36 <del>36</del>
7.1	WRITTEN	N PROTESTS ONLY	36 <del>36</del>
7.2		CONTENTS	
7.3		DECISION	
<u>8.</u>		HE LOUISIANA DEPARTMENT OF TRANSPORTATION AND	
<b>DEVELO</b>	PMENT'S	RIGHTS AND DISCLAIMERS	37 <del>37</del>
0.4	THE LOW	WALLIA DED LOCALED AND COMPANY AND	
<u>8.1</u>		ISIANA DEPARTMENT OF TRANSPORTATION AND	2727
		T'S RIGHTS	37 <del>31</del>
8.2		ISIANA DEPARTMENT OF TRANSPORTATION AND	2020
DEVE	LOPMENT	T'S DISCLAIMER	<u>39<del>38</del></u>
		<b>APPENDICES</b>	
APPEND	X A	TECHNICAL PROPOSAL INSTRUCTIONS	
APPEND	ХВ	LUMP SUM PRICE PROPOSAL INSTRUCTIONS	

PROPOSAL FORMS

APPENDIX C

#### 1.0 **INTRODUCTION**

This Request for Proposals (RFP) is issued by the Louisiana Department of Transportation and Development (LA DOTD) to seek competitive Proposals for the I-10 & I-12 College Dr Flyover Ramp Design-Build (DB) Project (Project).

Proposals will only be considered from those Proposers that have been notified of their inclusion on the Short-List.

In the preparation of the Proposals, Proposers should address and/or consider the Project goals identified in Instructions to Proposers (ITP) Section 1.1.

See also Contract Documents, Part 1 – DB Agreement, Appendix A - Project Scope.

#### PROJECT GOALS 1.1

The Louisiana Department of Transportation and Development's goals for the Project are as follows:

- A Project that improves the flow of traffic to College Drive from the I-10 and I-12 A) West mainlines;
- Construction sequencing, staging, and maintenance of traffic (MOT) that minimize B) impacts to the surrounding property owners, business owners, and the traveling public;
- Design and construction that increases facility resiliency and minimizes disruption C) to the traveling public due to weather incidents;
- A Project that includes innovative means and methods of construction while D) remaining within the corridor established by the National Environmental Policy Act (NEPA) document;
- A Project that is responsive to stakeholders; E)
- A Project that will be aesthetically cohesive with surrounding infrastructure; F)
- A Project that adheres to the Design-Builder's Safety Plan and is completed with G) no Project-related fatalities; and
- A Project completed on-time and within budget. H)

#### 1.2 THE PROPOSAL

#### 1.2.1 **Documents in the Request for Proposals**

The documents issued as part of this Request for Proposals consist of the following:

A) Instructions to Proposers;

- B) Additional documents issued by Addenda to this Request for Proposals;
- C) Contract Documents Parts 1 through 6, inclusive of the following parts:
  - 1) Part 1 – Design-Build Agreement;
  - 2) Part 2 – Design-Build Sections 100s;
  - 3) Part 3 – Design Requirements and Performance Specifications;
  - 4) Part 4 – Request for Proposals Plans:
  - 5) Part 5 – Engineering Data; and
  - 6) Part 6 – Design-Builder's Proposal; and
- D) Reference Documents.

The components of the RFP are intended to be complementary and to describe and provide for a fair and competitive procurement process. Prior to execution of the Contract, the components of the RFP complement one another in the descending order of precedence stated above. After execution of the Contract, the order of precedence is governed by Contract Documents, Part 2 -DB Sections 100s, DB Section 102-1.

#### 1.2.2 **Executive Summary**

An Executive Summary, not to exceed two pages, highlighting the positive elements of the Proposer's Technical Proposal must be included with the Technical Proposal. The Executive Summary must not include or allude to any information regarding schedule or price, but should emphasize the benefits to the LA DOTD contained in the Technical Proposal. The Executive Summary will not be considered confidential and, as such, should not contain any confidential proprietary or trade secret information. After the public opening of the Lump Sum Price Proposals, the Executive Summary of any or all Proposers may be made public, at the sole discretion of the LA DOTD.

#### 1.2.3 **Technical Proposal**

The Technical Proposal must be submitted as specified in Appendix A to this ITP, which is entitled "Technical Proposal Instructions."

#### 1.2.4 **Lump Sum Price Proposal**

The Lump Sum Price Proposal must be submitted as specified in Appendix B – Lump Sum Price Proposal Instructions to this ITP.

#### 1.2.5 **Inclusion in Contract**

The Technical Proposal and the Lump Sum Price Proposal submitted by the successful Proposer will be included with and bound into the Contract as Part 6 – Design-Builder's Proposal at execution.

#### 1.2.6 Required Forms

Failure to provide all the information and all completed forms (*see* Appendix C – Proposal Forms to this ITP) in the format specified in Appendix A – Technical Proposal Instructions and Appendix B – Lump Sum Price Proposal Instructions of this ITP may result in the LA DOTD's rejection of the Proposal or giving it a lower rating. All blank spaces in the Proposal forms must be filled in as noted and no change will be made in the phraseology of the RFP or in the items mentioned therein. Any alterations, additions (other than expanding forms in order to properly include all required information), or deletions made to the format of the forms contained in Appendix C – Proposal Forms may render a Proposal non-responsive.

## 1.2.7 Language in Proposal

The verbiage used in each Proposal will be interpreted and evaluated based on the level of commitment provided by the Proposer. Tentative commitments will be given no consideration. For example, phrases such as "we may" or "we are considering" will be given no consideration in the evaluation process since they do not indicate a firm commitment.

# 1.2.8 Property of the Louisiana Department of Transportation and Development

All documents submitted by the Proposer in response to this RFP will become the property of the LA DOTD, except for any documents that have been properly identified as containing confidential proprietary or trade secret information in accordance with Section 2.5. Documents will not be returned to the Proposer.

#### **1.2.9** Errors

If any mistake, error, or ambiguity is identified by the Proposer at any time during the Proposal process in any of the documents supplied by the LA DOTD, the Proposer shall notify the LA DOTD of the alleged mistake, error, or ambiguity and the recommended correction in writing in accordance with Section 2.2. Failure to do so will be deemed a waiver of any claim for additional compensation associated therewith.

#### 1.3 ABBREVIATIONS

ATC Alternative Technical Conce	ept
---------------------------------	-----

CE Categorical Exclusion

CFR Code of Federal Regulations

DB Design-Build

DBE Disadvantaged Business Enterprise FHWA Federal Highway Administration

ITP Instructions to Proposers

JV Joint Venture

LaDEQ Louisiana Department of Environmental Quality

LA DOTD Louisiana Department of Transportation and Development

LLC Limited Liability Company
RFP Request for Proposals

RFQ	Request for Qualifications
ROW	Right of Way
SOQ	Statement of Qualifications
UPS	United Parcel Service
US	United States
USACE	United States Army Corps of Engineers
USPS	United States Postal Service
WQC	Water Quality Certification

#### 1.4 **DEFINITIONS**

"Addenda/Addendum" means supplemental additions, deletions, and modifications to the provisions of the RFP after the release date of the RFP.

"Advertisement" means the public announcement in the form of the Notice of Intent inviting qualified Proposers to obtain a Request for Qualifications (RFQ) and submit a Statement of Qualifications (SOQ). The Advertisement included a brief description of the Work proposed to be the subject of the procurement with an announcement of where the RFQ was to be obtained, the terms and conditions under which SOQs were received, and such other matters as the LA DOTD deemed advisable to include therein. The Advertisement for this Project was published on July 11, 2019.

#### "Affiliate" means any of the following:

- A) A Person which directly or indirectly, through one or more intermediaries, controls, is controlled by, or is under common control with the following:
  - 1) The Proposer; or
  - 2) Any other Principal Participant.
- B) An Affiliate may also be any Person for which ten percent or more of the equity interest in such Person is held directly or indirectly, beneficially or of record, by the following:
  - 1) The Proposer;
  - 2) Any Principal Participant; or
  - 3) Any Affiliate of the Proposer under part (A) of this definition.

For purposes of this definition, the term "control" means the possession, directly or indirectly, of the power to cause the direction of the management of a Person, whether through voting securities, by contract, by family relationship, or otherwise.

"Clarifications" means a written exchange of information initiated by LA DOTD that takes place between a Proposer and the LA DOTD after the receipt of all Proposals during the evaluation process. The purpose of Clarifications is to address ambiguities, omissions, errors or mistakes, and clerical revisions in Proposals.

- "<u>Designer</u>" means a Principal Participant, Specialty Subcontractor, or in-house designer that leads the team furnishing or performing the design of the Project.
- "Instructions to Proposers" means those documents included in the RFP containing directions for the preparation and submittal of information by the Proposers in response to the RFP.
- "Louisiana Department of Transportation and Development" means the LA DOTD or its representatives.
- "Person" means any individual, firm, corporation, company, Limited Liability Company (LLC), Joint Venture (JV), or partnership.
- "<u>Price Reasonableness</u>" means a price, in its nature and amount, which does not exceed that which would be incurred by a prudent person in the conduct of competitive business. What is reasonable depends upon a variety of considerations and circumstances, including the following:
  - A) Whether it is the type of cost generally recognized as ordinary and necessary for the conduct of the Proposer's business or the Contract performance;
  - B) Generally accepted sound business practices and federal and state laws and regulations;
  - C) The Proposer's responsibilities to the LA DOTD, other customers, the owners of the business, its employees, and the public at large;
  - D) Any significant deviations from the Proposer's established practices;
  - E) Comparisons of price information to the engineer's estimate and to the LA DOTD's historic costs for similar Work; and
  - F) Comparisons of price information submitted by other Proposers.

#### "Principal Participant" means any of the following entities:

- A) The Proposer;
- B) If the Proposer is a JV, partnership, or LLC any joint venturer, partner, or member of the Proposer; and/or
- C) All Persons and legal entities holding (directly or indirectly) a 15% or greater interest in the Proposer.
- "Project" means the improvements to be designed and constructed by the Design-Builder and all other Work product to be provided by the Design-Builder in accordance with the Contract Documents.
- "Proposal" means the offer (in response to the RFP) of the Proposer for the Work, when executed and submitted in the prescribed format and on the prescribed forms and including any Clarifications.

- "Proposer" means an entity submitting a Proposal for the Project in response to this RFP. For purposes of the Contract Documents, the Design-Builder means a Proposer.
- "Request for Proposals" means the document identifying the Project and its Work to be performed and Materials to be furnished in response to which a Proposal may be submitted by a Proposer. The RFP includes the ITP, Contract Documents, and Reference Documents. The RFP is issued only to Proposers that are on the Short-List.
- "Request for Qualifications" means the LA DOTD's RFQ issued on August 13, 2019.
- "Short-List" means the list of those Proposers that have submitted SOQs that the LA DOTD determined, through evaluation of the SOQs, are the most highly qualified Proposers and that are invited to submit Proposals in response to this RFP.
- "Specialty Subcontractor" means those consultants or subcontractors identified by the Proposer to perform Work critical to the success of the Project, such as the Designer or any subcontractors for bridges, structures, pavement, or other specialty Work.
- "Stakeholder" means any party that has a vested interest in the Project or authority to approve or control specific aspects of the Project or elements that will impact the outcome of the Project. This includes, but is not limited to, the LA DOTD, FHWA, local city and parish governments, permitting agencies, and utility companies and the associated staff members of these entities.
- "Statement of Qualifications" means the submission made by a Proposer in response to the RFQ, including all Clarifications thereto submitted in response to requests by the LA DOTD.
- "Weakness" means a flaw in the Proposal that is determined by the LA DOTD to increase the risk of unsuccessful Contract performance. A significant Weakness in the Proposal is a flaw that is determined by the LA DOTD to appreciably increase the risk of unsuccessful Contract performance.

For definitions of other initially capitalized terms, see Contract Documents, Part 2 – DB Sections 100s, DB Section 101-3.

#### 1.5 **IMPROPER CONDUCT**

#### 1.5.1 **Prohibited Activities**

If the Proposer, or Person(s) representing the Proposer, offers or gives any advantage, gratuity, bonus, discount, bribe, or loan of any sort to the LA DOTD, including its agents or Person(s) representing the LA DOTD at any time during this procurement process, the LA DOTD will immediately disqualify the Proposer, the Proposer shall forfeit its Proposal Bond, the Proposer shall not be entitled to any payment, and the LA DOTD may sue the Proposer for damages.

#### 1.5.2 **Non-Collusion Form**

The Proposer shall provide the Non-Collusion Form (Appendix C – Proposal Forms to this ITP). See also Appendix A – Technical Proposal Instructions to this ITP.

## 1.6 LANGUAGE REQUIREMENTS

All correspondence regarding the RFP, Proposal, Alternative Technical Concepts (ATC), and the Contract must be in the English language. If any original documents required for the Proposal are in any other language, the Proposer shall provide an English translation, which will take precedence in the event of conflict with the original language.

## 1.7 PROPOSAL SCHEDULE

## 1.7.1 Anticipated Schedule

The following schedule is anticipated. The Louisiana Department of Transportation and Development reserves the right to alter these dates.

Schedule Event	Date
Final date for receipt of Proposer comments on the Draft RFP	December 4, 2019 12:00 p.m. (Central)
Issue date of the final RFP	February 11, 2020
Date for one-on-one meetings regarding ATCs and other technical issues, if held ( <i>see</i> Section 4.2)	March 4, 5, and 6, 2020
Date for one-on-one meetings regarding ATCs and other technical issues, if held ( <i>see</i> Section 4.2)	Week of March 2330, 2020
Final date for receipt of Proposer ATCs	April 7 <u>14</u> , 2020 12:00 p.m. (Central)
Issue date for responses to Proposer ATCs	April 21, 2020
Final date for receipt of Proposer RFP questions	May 5, 2020 12:00 p.m. (Central)
Issue date for final Addendum and/or answers to Proposer RFP questions	May 19, 2020
Proposal due date	June 2, 2020 12:00 p.m. (Central)
Public Opening of Lump Sum Price Proposals	June 30, 2020
Award	July 28, 2020
Contract executed and Notice to Proceed	August 25, 2020

#### 1.7.2 Proposal Due Date

The completed Proposal shall be delivered to the LA DOTD's designated point of contact at the address specified below, no later than 12:00 p.m. (Central Time), on the Proposal due date specified in Section 1.7.1:

Louisiana Department of Transportation and Development

Attention: Peggy Jo Paine, P.E. Innovative Procurement Manager

Courier	Mail
Innovative Procurement Manager's Office	P.O. Box 94245
Room 302-CC	Baton Rouge, LA
1201 Capitol Access Road	70802-9245.
Baton Rouge, LA 70802-4438	

#### 1.8 INSURANCE

Refer to Contract Documents, Part 2 – DB Sections 100s, DB Section 107-2.2 for insurance requirements. Insurance certificates must be submitted with the Contract that has been signed by the Proposer, as a condition to execution by the LA DOTD.

#### 1.9 CHANGES TO THE PROPOSER'S ORGANIZATION

It is a requirement of the LA DOTD that the Proposer's organization, including, Principal Participants, Specialty Subcontractors, and key management personnel, identified in the SOQ remain intact for the duration of the procurement process and the Contract. A Proposer may propose substitutions for participants after the SOQ submittal. However, such changes will require written approval by the LA DOTD, which approval may be granted or withheld in the LA DOTD's sole discretion. Requests for changes must be made in writing no later than 30 working days prior to the due date for submittal of the Proposals. Requests for changes in any of the Principal Participants, the Designer, a subcontractor responsible for performing more than 15% of the design, a subcontractor responsible for performing more than 20% of the construction, or Specialty Subcontractors will be particularly scrutinized. A rejection of the requested change by the LA DOTD, or the failure of the Proposer to request LA DOTD approval of the change, may result in the disqualification of the Proposer.

If a request is made to add to the organization, other than the addition of subcontractors, the Proposer shall submit with its request that information specified for a Principal Participant or Designer in the RFQ, including legal and financial data as well as the information for quality evaluation. If a Principal Participant or Designer is being deleted, the Proposer shall submit such information as may be required by the LA DOTD to demonstrate that the changed team meets the RFQ criteria. The LA DOTD specifically reserves the right to accept or reject the requested change. A rejection of the requested change by the LA DOTD, or the failure of the Proposer to request LA DOTD approval of the change, may result in the disqualification of the Proposer.

If the Proposer wishes to change any of the Key Personnel presented by the Proposer in its SOQ, the Proposer must submit a request to change its organization in writing not later than 30 working days prior to the Proposal due date identified in Section 1.7.1. If a request is made to

change any Key Personnel, the Proposer shall submit with its request that information specified for that Key Personnel in the RFQ, including a resume. The LA DOTD specifically reserves the right to accept or reject the requested change. A rejection of the requested change by the LA DOTD, or the failure of the Proposer to request LA DOTD approval of the change, may result in the disqualification of the Proposer.

The Proposer's submission of a Proposal in response to this RFP is an acknowledgment and certification that the Proposer is committed to assigning the resources identified in its SOQ and Proposal, including Key Personnel and other staff identified by name, equipment, Material, supplies, and facilities to this Project if the Proposer is awarded the Contract, to the extent that assigning these resources remains within the control of the Proposer and its Principal Participants.

#### 1.10 **INELIGIBLE FIRMS**

The Proposers' attention is directed to 23 Code of Federal Regulations (CFR) Part 636 Subpart A and in particular to Subsection 636.116, regarding organizational conflicts of interest. A potential organizational conflict of interest may occur where consultants and/or their subcontractors that assisted the LA DOTD in the preparation of the RFQ or this RFP, including the firms listed in Section 1.10.1, participate as a Proposer or a member of a Proposer in response to that RFQ/RFP. However, the LA DOTD may determine that there is not an organizational conflict of interest for a consultant or subcontractor under the following circumstances:

- A) Where the role of the consultant or subcontractor was limited to provision of preliminary design, reports, or similar "low level" documents that will be incorporated into the RFP and did not include assistance in the development of the ITP or evaluation criteria at either the RFQ or RFP phase; and
- B) Where all documents and reports that were delivered to LA DOTD by the consultant or subcontractor are made available to all the Proposers through the RFQ or the RFP.

The Proposer shall include a full disclosure of all potential organizational conflicts of interest in its Proposal. The successful Proposer and its Principal Participants must disclose all relevant facts concerning any past, present, or currently planned interests which may present an organizational conflict of interest. The successful Proposer and its Principal Participants must state how their interests, or those of their chief executives, directors, key personnel, or any proposed subcontractor may result, or could be viewed as, an organizational conflict of interest.

In addition, any firm that is rendered ineligible due to any state or federal action is ineligible to participate with any Proposer. A Proposer must not submit a Proposal, nor will a Proposal be considered, if the Proposer or any Principal Participant or Designer is on the LA DOTD's list of Disqualified Contractors or Consultants or is debarred by the LA DOTD, any other agency of the State of Louisiana, or the federal government on the date of submission of the Proposal, opening of the Lump Sum Price Proposal, or award. If a Subcontractor identified in a Proposer's Proposal is placed on the LA DOTD's list of Disqualified Contractors or Consultants or is debarred by the LA DOTD, any other agency of the State of Louisiana, or the federal government on the date of the submission of the Proposal, opening of the Lump Sum Price Proposal, or award, the LA DOTD specifically reserves the right to require the affected Proposer

to replace the disqualified or debarred Subcontractor prior to that Proposer's Proposal being considered or eligible for award under this procurement.

#### 1.10.1 List of Ineligible Firms

The following firms are subject to the requirements set forth in this Section 1.10:

- A) Nossaman LLP; Arcadis U.S., Inc.;
- B) Ardaman and Associates, Inc.;
- C) Bowlby & Associates, Inc.;
- D) Cardno, Inc.;
- E) Civil Design & Construction, Inc.;
- F) Earth Search, Inc.;
- G) ESP Associates, Inc.;
- H) Evans-Graves Engineers, Inc;
- H) Forte & Tablada, Inc.;
- Franklin Industries, LLC;
- **K)**J) HNTB Corporation;
- **→**K) NTB Associates, Inc.;
- M)L) Providence Engineering and Design, LLC;
- N)M) SDR Engineering Consultants, Inc.;
- ON) Sigma Consulting Group, Inc.;
- P)O) SJB Group, LLC;
- (P)P) Terracon Consultants;
- R)O) T. Y. Lin International; and
- S)R) Urban Systems, Inc.

#### 1.11 PROJECT SCOPE AND BUDGET

Proposers shall refer to Contract Documents, Part 1 – DB Agreement, Appendix A – Project Scope for a description of the Project's scope. The LA DOTD anticipates that the Contract for this Project will not exceed a range of \$35 million to \$45 million.

#### 1.12 DISADVANTAGED BUSINESS ENTERPRISE REQUIREMENTS

The LA DOTD has determined that Disadvantaged Business Enterprise (DBE) requirements apply to design and construction of the Project, and has adopted a DBE Program to provide DBEs opportunities to participate in the business activities of the LA DOTD as service providers, vendors, contractors, subcontractors, advisors, and consultants. The LA DOTD has adopted the definition of DBEs set forth in 49 CFR 26.5. The Proposer's DBE compliance obligations are governed by all applicable federal DBE regulations, including 49 CFR Part 26, as well as applicable requirements set forth in the Contract Documents and the LA DOTD's DBE Program document.

The LA DOTD's DBE requirements applicable to the Contract are set forth in Contract Documents, Part 2 - DB Sections 100s, DB Section 114-2 and Appendix 114A, and LA DOTD's DBE Program adopted pursuant to 49 CFR Part 26. The DBE participation goal for the Project is 7% for the Work performed under the Contract. As set forth in Section A2.2(I) of Appendix A – Technical Proposal Instructions, each Proposer shall submit a certification concerning DBE requirements (Form DBEC, *see* Appendix C – Proposal Forms to this ITP) with its Proposal. Failure to provide the required DBE certification will be considered a breach of the Proposal requirements and will render a Proposal non-responsive.

The selected Proposer shall provide DBE commitments in the form required by the LA DOTD as DBE subcontractors are identified, in accordance with Part 2 - DB Sections 100s, DB Section 114-2 and Appendix 114A, and the LA DOTD's DBE Program.

#### 1.13 ENVIRONMENTAL STATUS AND MITIGATIONS

The LADOTD is pursuing a Categorical Exclusion (CE) for this Project. It is anticipated to be completed by April 2020. The final environmental clearance may determine particular items within the final scope of services, as well as many Project requirements. Any Work described herein is subject to adjustment due to any determinations as a result of the approved CE and any required permits. In accordance with 23 C.F.R. § 636.109, no commitment is made as to any alternative under evaluation in the NEPA process, including the no-build alternative.

In addition, the LA DOTD anticipates the following permits at a minimum will be required prior to construction of the Project.

PERMITTING	PERMIT TYPE	PURPOSE
AGENCY		
United States Army	Section 10/404	Impacts to wetlands and
Corps of Engineers	<del>permit</del>	other waters of the US
(USACE)		determined to be
		jurisdictional
Issued by the	Clean Water Act	Impacts to waters and
Louisiana Department	Section 401	<del>jurisdictional wetlands.</del>
of Environmental	Water Quality	
Quality (LaDEQ)	Certification	
-	<del>(WQC)</del>	

PERMITTING AGENCY	PERMIT TYPE	PURPOSE
	Clean Water Act 402, Storm Water permit, (Louisiana Pollutant Discharge Elimination System)	Stormwater discharge for construction activities

The LA DOTD has initiated the permitting process and it has been determined that the United States Army Corps of Engineers (USACE) Section 10/404 and the LaDEQ Clean Water Act Section 401 Water Quality Certification permits are not required based on the conceptual layout; it is anticipated to be completed prior to the Proposal due date identified in Section 1.7.1. Howeverhowever, if changes are required due to the design and construction of the Project, the Design-Builder will be required to re-evaluate and complete the permitting process.

It will be the responsibility of the Design-Builder to comply with mitigation requirements and any other requirements or general conditions of any permits. If the Design-Builder chooses to modify the data on which any permits are based or a permit itself, a modification in the mitigation requirements may ensue. The Design-Builder will be responsible to construct or pay for, at its sole expense, any and all required permit modifications/mitigation.

#### 1.14 PROHIBITION OF DISCRIMINATORY BOYCOTTS OF ISRAEL

In preparing its Proposal, the Proposer has considered all proposals submitted from qualified, potential subcontractors and suppliers, and has not, in the solicitation, selection, or commercial treatment of any subcontractor or supplier, refused to transact or terminated business activities, or taken other actions intended to limit commercial relations, with a person or entity that is engaging in commercial transactions in Israel or Israeli-controlled territories, with the specific intent to accomplish a boycott or divestment of Israel. Proposer also has not retaliated against any person or other entity for reporting such refusal, termination, or commercially limiting actions. LA DOTD reserves the right to reject the Proposal of the Proposer if this certification is subsequently determined to be false, and to terminate any contract awarded based on such a false response.

#### 2.0 PROCUREMENT PROCESS

#### 2.1 METHOD OF PROCUREMENT

The Contract will be procured per Louisiana Revised Statutes 48:250.2 and 48:250.3. The intent of the LA DOTD is to award the Contract to the qualified Proposer with the lowest adjusted score, as per Louisiana Revised Statutes Section 48:250.3(H)(2).

This procurement process has included the following two steps:

A) Request for Qualifications and Statement of Qualifications (determination of the Short-List); and

B) Request for Proposals and Proposals (selection of the Design-Builder from Proposers on the Short-List that submit Proposals).

The Design-Builder will be selected based on both Pass/Fail Evaluation Factors and Technical Evaluation Factors that, when combined with price and time, result in the lowest adjusted score.

# 2.2 RECEIPT OF THE REQUEST FOR PROPOSALS AND OTHER INFORMATION

The RFP and other information may be obtained by Proposers that have been notified of their inclusion on the Short-List by the LA DOTD.

# 2.2.1 Louisiana Department of Transportation and Development Designated Point of Contact

The LA DOTD's designated point of contact for this Project is the LA DOTD's Project Manager, Catherine Mastin, P.E.

The LA DOTD will only consider questions regarding the RFP if submitted in writing by a Proposer on the Short-List. All such requests must be submitted in the Microsoft Word format shown on Form Q (*see* Appendix C – Proposal Forms to this ITP) to the LA DOTD's designated point of contact for this Project at DBI-10/I-12CollegeFlyover@LA.GOV.

All questions must be received by the LA DOTD at the Electronic-mail (E-mail) address specified in this Section 2.2.1 no later than the date specified in Section 1.7.1. Only written requests to the above addressee will be considered. No requests for additional information or clarification to any other LA DOTD office, consultant, or employee will be considered. All responses will be in writing and will be delivered without attribution to all Proposers.

In general, the LA DOTD will not consider any correspondence delivered in any other way except as specified above, except the LA DOTD may convene informational and/or one-on-one meetings with Proposers, as it deems necessary.

#### 2.2.2 Rules of Contact

The rules are designed to promote a fair, unbiased, legally defensible procurement process. The LA DOTD is the single source of information regarding the Contract procurement. The following rules of contact will apply during Contract procurement for the Project, and commenced on the date of the Advertisement. Contact includes face-to-face, telephone, facsimile, E-mail, or formal written communications. Any contact determined to be improper, at the sole discretion of the LA DOTD, may result in disqualification:

A) A Proposer or any of its team members must not communicate with another Proposer or its team members with regard to the Project, this RFP or either Proposer's Proposal, except that subcontractors that are shared between two or more Proposers may communicate with their respective Proposer team members so long as those Proposers establish a protocol to ensure that the subcontractor will not act as a conduit of information between Proposers. Contact among Proposer organizations is allowed during LA DOTD sponsored informational meetings;

- B) The Proposers shall correspond with the LA DOTD regarding this RFP only through the LA DOTD's and Proposer's designated representatives;
- C) The Proposers shall not contact any LA DOTD employees, including, department heads; members of the evaluation teams, DB Qualifications Evaluation Committee, or Proposal Review Committee; and any official who will participate in the decision to award the Contract regarding the Project except through the process identified above. Contact between Proposer organizations and LA DOTD employees is allowed during LA DOTD sponsored informational meetings and one-on-one meetings;
- D) Any communications determined to be improper, at the sole discretion of the LA DOTD, may result in disqualification, at the sole discretion of the LA DOTD;
- Any official information regarding the Project will be disseminated from the LA E) DOTD's designated point of contact identified in Section 2.2.1. Any official correspondence will be in writing and signed by the LA DOTD's designated point of contact;
- F) The LA DOTD will not be responsible for any verbal exchange or any other information or exchange that occurs outside the official process specified herein; and
- G) The Proposers shall not contact Stakeholder staff regarding the Project.

#### 2.3 ADDENDA AND RESPONSES TO QUESTIONS

#### 2.3.1 Addenda

The LA DOTD reserves the right to issue Addenda relating to this RFP at any time during the period of the procurement. The LA DOTD is responsible for providing Addenda only to the Proposers on the Short-List. Persons or firms that obtain the RFP from sources other than the LA DOTD bear the sole responsibility for obtaining any Addenda issued by the LA DOTD for the Project.

#### 2.3.2 **Correspondence and Information**

The Proposer shall note that no correspondence or information from the LA DOTD or anyone representing the LA DOTD regarding the RFP or the Proposal process in general will have any effect unless it is in compliance with Section 2.2.2.

#### 2.3.3 **Responses to Ouestions**

Each Proposer is responsible for reviewing the RFP prior to the dates specified for submission of questions relating to the RFP in Section 1.7.1 and for requesting interpretation of any discrepancy, deficiency, ambiguity, error, or omission contained therein, or of any provision that the Proposer otherwise fails to understand. Any such question must be submitted in accordance with Section 2.2.1. The LA DOTD will provide written responses to questions received from Proposers as specified in Section 2.2.1. Summaries of the questions and responses will be sent to all short-listed Proposers without attribution. The responses will not be considered part of the

Contract but may be relevant in interpreting the Contract.

#### 2.3.4 Date for Issuance of Final Addendum and Responses to Questions

The LA DOTD does not anticipate issuing any Addenda and/or responses to questions related to the RFP later than the date specified in Section 1.7.1.

#### 2.4 COMPLIANT PROPOSAL

The Proposer shall submit a Proposal, consisting of a Technical Proposal as well as a Lump Sum Price Proposal, which provides all the information required by the ITP. The Proposer's Proposal may be rejected if the Proposal, or any portion thereof, does not fully comply with the instructions and rules contained in the ITP, including the appendices.

Each Proposal, consisting of a Technical Proposal as well as a Lump Sum Price Proposal, must be submitted in the official format which is specified by the LA DOTD. The Proposer shall sign each copy of the Proposal submitted to the LA DOTD.

Proposals may be considered non-responsive and may be rejected for any of the following reasons:

- A) If the Proposal is submitted in a format other than that furnished or specified by the LADOTD; if it is not properly signed; if the Form of Proposal (*see* Appendix C Proposal Forms to this ITP) is altered except as contemplated herein; if any form included in Appendix C Proposal Forms is altered to either add, delete, or change the form in any way (other than expanding forms in order to properly include all required information); or if any part of the required format is deleted from the Proposal package;
- B) If the Proposal or any portion thereof is illegible or contains any omission, erasures, alterations, or items not called for in the RFP or contains unauthorized additions, conditional Proposals, or alternate Proposals not approved through the formal ATC process, or other irregularities of any kind, and if the LA DOTD determines that such irregularities make the Proposal incomplete, indefinite, or ambiguous as to its meaning;
- C) If the Proposer adds any provisions reserving the right to accept or reject an award or to enter into a Contract following award;
- D) If the Proposer attempts to limit or modify the required form of any required surety bond, if the Proposal Bond (*see* Appendix C Proposal Forms to this ITP) is not provided, and/or if requested information deemed material by the LA DOTD is not provided;
- E) If the Lump Sum Price Proposal is determined to be non-responsive under Section 6.1.4; and
- F) If for any other reason the LA DOTD determines the Proposal to be non-responsive.

#### 2.5 NON-PUBLIC PROCESS

The LA DOTD will maintain a process to ensure confidentiality for the duration of this procurement. In accordance with Louisiana Revised Statutes Section 48:255.1, the LA DOTD may require each Proposer to furnish sufficient information that will indicate the financial and other capacities of the Proposer to perform the proposed Work. This information will be subject to audit and must be submitted by the Proposer in a format clearly marked "confidential," and the information contained therein will be treated as confidential and will be exempted from the provisions of Louisiana Revised Statutes Sections 44:1 through 37.

Further, if the Proposer submits information in its Proposal that it wishes to protect from disclosure, the Proposer must do the following:

- A) Clearly mark all proprietary or trade secret information as such in its Proposal at the time the Proposal is submitted and include a cover sheet stating "DOCUMENT CONTAINS CONFIDENTIAL PROPRIETARY OR TRADE SECRET INFORMATION" and identifying each section and page which has been so marked;
- B) Include a statement with its Proposal justifying the Proposer's determination that certain records are proprietary or trade secret information for each record so defined:
- C) Submit one copy of the Proposal that has all the proprietary or trade secret information deleted from the Proposal and label such copy of the Proposal "Public Copy" or certify in its cover letter that the Proposal contains no proprietary or trade secret information; and
- D) Upon notice from the LA DOTD that a request for release of information has been received, the Proposer shall immediately defend any action seeking release of the records it believes to be proprietary or trade secret information and indemnify, defend, and hold harmless the LA DOTD and the State of Louisiana and its agents and employees from any judgments awarded against the LA DOTD and its agents and employees in favor of the party requesting the records, including any and all costs connected with that defense. This indemnification survives the LA DOTD's cancellation or termination of this procurement or award and subsequent execution of a Contract. In submitting a Proposal, the Proposer agrees that this indemnification and duty to defend survives as long as the confidential business information is in the possession of the State.

Proposers and the LA DOTD agree that any records pertaining to this procurement will remain confidential until Contract execution, unless such records are proprietary or trade secret information. Should the LA DOTD receive a request for the release of information not already protected prior to Contract execution, the Proposer, whose information is requested, will defend and hold harmless the LA DOTD as set forth in Section 2.5(D).

#### 2.6 PROPOSAL STIPEND

By submitting a Proposal in response to the RFP, the Proposer acknowledges that the LA DOTD reserves the right to use any ideas, representations, or information contained in the Proposal in connection with any Contract awarded for the Project or in connection with a subsequent procurement.

The stipend amount is \$125,000.00 and shall be paid to each fully responsive Proposer (as determined for both the Technical Proposal and Lump Sum Price Proposal) not chosen as the successful Proposer. In order to receive a stipend, the unsuccessful Proposer must receive a rating of pass on all Pass/Fail Evaluation Factors and an overall technical rating of "acceptable-" (acceptable minus) or higher for all Technical Evaluation Subfactors.

In the event that the procurement is cancelled prior to the Proposal due date, Proposers will be provided the opportunity, at their option, of attending an interview and delivering to the LA DOTD the work product of their Proposal preparations to date. There is no specific format required for such work product. Those Proposers that choose to attend the interview and deliver their work product may be paid a portion of the stipend amount, at the LA DOTD's discretion, for the work product. No portion of the stipend amount will be paid in the event a Proposer chooses not to attend the interview or chooses not to deliver its work product.

#### 2.7 SUBMISSION OF PROPOSALS

#### 2.7.1 Submission of a Proposal

The Proposal must be submitted in accordance with this Instructions to Proposers and the following requirements:

- A) The Technical Proposal must be accordingly distinguished in a sealed container(s) clearly marked as "Technical Proposal I-10 & I-12 College Dr Flyover Ramp DB Project." (*See* Appendix A Technical Proposal Instructions.) The Lump Sum Price Proposal must be accordingly distinguished in a single sealed container and clearly marked as "Lump Sum Price Proposal I-10 & I-12 College Dr Flyover Ramp DB Project." The Proposal, consisting of the Technical Proposal and Lump Sum Price Proposal, must be delivered to the designated point of contact at the address identified in Section 1.7.2;
- B) The State Project Number H.013897 and Federal Project Number H013897 and the fact that this is a Proposal for the I-10 & I-12 College Dr Flyover Ramp DB Project must be clearly shown on the cover of the containers. The name and address of the Proposer must be clearly marked on the outside of the containers;
- C) When sent by United States Postal Service (USPS) or private carrier [i.e., FedEx, DHL, or United Parcel Service (UPS)], the sealed containers must be sent in accordance with this ITP to the LA DOTD at the address of and in care of the designated point of contact, and must be received by such designated point of contact no later than the time specified in Section 1.7.2. In the alternative, a Proposal may be hand-delivered by the Proposer prior to the specified time on the

Proposal due date to the designated point of contact identified in Section 1.7.2; and

D) Where certified copies are required, the Proposer shall stamp the document or cover with the words "Certified True Copy" and have the stamp oversigned by the Proposer's designated point of contact.

#### 2.7.2 Modifications to a Proposal

A Proposer may modify its Proposal in writing prior to the time on the Proposal due date identified in Section 1.7.1 and to the designated point of contact specified in Section 1.7.2 of the ITP . The modification must conform in all respects to the requirements for submission of a Proposal. Modifications must be clearly delineated as such on the face of the document to prevent confusion with the original Proposal and must specifically state that the modification supersedes the previous Proposal and all previous modifications, if any. If multiple modifications are submitted, they must be sequentially numbered so the LA DOTD can accurately identify the final Proposal. The modification must contain complete Proposal sections, complete pages, or complete forms as described in Appendix A – Technical Proposal Instructions and Appendix B – Lump Sum Price Proposal Instructions of this ITP. Line item changes will not be accepted. Telegraphic, facsimile, or other electronically transmitted modifications will not be considered by the LA DOTD as modifications.

#### 2.7.3 Withdrawal of a Proposal

A Proposer may withdraw its Proposal, consisting of a Technical Proposal as well as a Lump Sum Price Proposal, only by a written and signed request that is received by the LA DOTD prior to the Proposal due date identified in Section 1.7.1 and prior to the time and to the designated point of contact specified in Section 1.7.2. If a Proposer withdraws any portion of its Proposal, consisting of a Technical Proposal as well as a Lump Sum Price Proposal, then it will be deemed to have withdrawn its Proposal in its entirety.

Following withdrawal of its Proposal, the Proposer may submit a new Proposal, provided that it is received prior to the time designated in Section 1.7.2 on the Proposal due date identified in Section 1.7.1 and submitted in accordance with the requirements of this ITP. The Proposer agrees that its Proposal will remain valid for 180 calendar days following the Proposal due date identified in Section 1.7.1. In the event a Proposer withdraws all or any part of its Proposal within 180 calendar days following the Proposal due date identified in Section 1.7.1 without written consent of the LA DOTD, the Proposer shall forfeit its Proposal Bond.

#### 2.7.4 Public Opening of Lump Sum Price Proposals

There will be a public opening of the Lump Sum Price Proposals, at which time the adjusted score for the Lump Sum Price Proposal will be calculated.

#### 2.7.5 Late Proposals

The LA DOTD will not consider any late Proposals.

#### 2.8 EXAMINATION OF THE REQUEST FOR PROPOSALS AND WORK SITE

The Proposer shall carefully examine the site of the proposed Work, including material pits and haul roads, and the complete RFP, including Reference Documents, before submitting a Proposal.

The submission of a Proposal will be considered prima facie evidence that the Proposer has made such examination and is satisfied as to the conditions to be encountered in performing the Work and as to the requirements of the Contract. The Proposer must so certify on the Form of Proposal (*see* Appendix C – Proposal Forms) in order for the Proposal to be valid.

#### 3.0 PROPOSAL REQUIREMENTS

#### 3.1 LICENSING REQUIREMENTS

Proposers shall be licensed as required by applicable federal and state laws, rules, and regulations including, but not limited to, Louisiana Revised Statutes Section 48:250.3(B). Evidence of proper licensing shall be required to be provided prior to award of the Contract to the apparently successful Proposer.

#### 3.2 CURRENCY

The Lump Sum Price Proposal must be priced in United States (US) dollars currency only.

#### 3.3 PROPOSAL BOND

#### 3.3.1 Requirements

A Proposal Bond (*see* Appendix C – Proposal Forms) must accompany the Lump Sum Price Proposal that is submitted for the Project.

#### 3.3.2 Return of Proposal Bond

Proposal Bonds will not be returned to the unsuccessful Proposers. All Proposal Bonds will be destroyed after Contract execution.

#### 3.3.3 Surety Requirements

Any Proposal Bond provided in accordance with this Section 3.3 must be issued by a surety that is qualified in accordance with Louisiana Revised Statutes 48:255(D).

#### 3.3.4 Rights Reserved

Each Proposer understands and agrees, by submitting its Proposal, that the LA DOTD reserves the right to reject any and all Proposals, or part of any Proposal, and that the Proposal may not be withdrawn for a period of 180 calendar days subsequent to the Proposal due date identified in Section 1.7.1 without written consent of the LA DOTD.

Each Proposer further understands and agrees that if it should withdraw any part or all of its Proposal within 180 calendar days after the Proposal due date identified in Section 1.7.1 without

the consent of the LA DOTD; should refuse or be unable to enter into the Contract; should refuse or be unable to furnish adequate and acceptable performance and payment bonds; should refuse or be unable to furnish adequate and acceptable insurance, as provided herein; or should refuse or be unable to furnish the information requested in this RFP, it must forfeit its Proposal Bond.

The Proposer understands that any material alteration of documents specified in this Section 3.3 or any of the material terms contained on the Proposal Bond (*see* Appendix C – Proposal Forms), other than that requested, will render the Proposal non-responsive and non-compliant.

#### 3.4 SIGNATURES REQUIRED

The Form of Proposal (*see* Appendix C- Proposal Forms) and the Lump Sum Price Proposal Cover Sheet (Form PP, Appendix C – Proposal Forms to this ITP) must be signed by all parties or Person(s) constituting the Proposer (i.e., by authorized representatives of all JV or LLC members or general partners, if the Proposer is a JV, LLC, or partnership, if that JV, LLC, or partnership has been specifically created for the purposes of proposing on this Project). If any signatures are provided pursuant to a power of attorney, the original or a certified copy of the power of attorney must be provided, together with evidence of authorization.

#### 3.5 NUMBERS OF DOCUMENTS

#### 3.5.1 Proposal Bond

One original of the Proposal Bond (*see* Appendix C – Proposal Forms) must be provided, with three certified copies.

#### 3.5.2 Technical Proposal

One original and ten certified copies, and one electronic copy, of the Technical Proposal (*see* Appendix A – Technical Proposal Instructions) must be provided.

#### 3.5.3 Lump Sum Price Proposal

One original and three certified hard copies, and one electronic copy, of the Lump Sum Price Proposal (*see* Appendix B – Lump Sum Price Proposal Instructions) must be provided.

#### 3.5.4 Cost of Preparing Proposal

The cost of preparing the Proposal and any costs incurred at any time before or during the Proposal process, including costs incurred for any informational or one-on-one meetings or oral presentations, must be borne by the Proposer.

#### 3.5.5 Obligation to Award

The LA DOTD is under no obligation to award the Contract to the Proposer submitting the lowest adjusted score Proposal, to award to the apparent successful Proposer, or to award the Contract at all.

The Contract is to be financed by bonds which are anticipated to be sold after identification of the successful Proposer. The Contract award to the selected Proposer is contingent upon LA DOTD having the necessary funds for this Project from the bond sale.

#### 4.0 PRE-PROPOSAL MEETINGS AND SUBMITTALS

The LA DOTD reserves the right to hold either joint informational meetings or individual oneon-one meetings with all Proposers at any time prior to the Proposal due date identified in Section 1.7.1.

#### 4.1 **JOINT INFORMATIONAL MEETINGS**

Although the LA DOTD does not anticipate any joint informational meetings during this procurement, the LA DOTD may hold joint informational meetings with all Proposers at any time prior to the Proposal due date identified in Section 1.7.1. If the LA DOTD determines that a joint informational meeting is in the best interest of this procurement, an invitation to the joint informational meeting will be sent to each Proposer on the Short-List identifying the specifics of the time, date, and location; attendees; anticipated agenda; and whether or not attendance at the joint informational meeting is mandatory.

#### 4.2 ONE-ON-ONE MEETINGS

The LA DOTD may hold one-on-one meetings with individual Proposers at any time prior to the Proposal due date specified in Section 1.7.1. If one-on-one meetings are offered to one or more Proposers on the Short-List, they will be offered to all Proposers on the Short-List.

If the LA DOTD determines that one-on-one meetings are in the best interest of this procurement, an invitation to a one-on-one meeting will be sent to each Proposer on the Short-List identifying the specifics of the time, date, and location; attendees; and whether or not attendance at the one-on-one meetings is mandatory.

Any information and documents necessary for the preparation of Proposals that are disclosed by the LA DOTD during the course of a one-on-one meeting will be made available to all Proposers as soon as practicable, provided that the LA DOTD will not disclose such information if doing so would reveal a Proposer's confidential business strategy. All Proposers and the LA DOTD agree that any other communications exchanged during the course of a one-on-one meeting will remain confidential until Contract execution, unless records are exchanged that are proprietary or trade secret information. Should the LA DOTD receive a request for the release of information, not already protected, prior to Contract execution, the Proposer whose information is requested will defend and hold harmless the LA DOTD as set forth in Section 2.5(D).

#### 4.3 ALTERNATIVE TECHNICAL CONCEPT SUBMITTALS

#### **4.3.1** Alternative Technical Concepts

Sections 4.3.1 through 4.3.6 set forth a process for pre-Proposal review of ATCs conflicting with the requirements for design and construction of the Project, or otherwise requiring a modification of the Contract Documents. This process is intended to allow Proposers to incorporate innovation and creativity into the Proposals, in turn allowing the LA DOTD to consider Proposer ATCs in making the selection decision, to avoid delays and potential conflicts in the design

associated with deferring of reviews of ATCs to the post-award period, and, ultimately, to obtain the best value for the public.

Alternative Technical Concepts eligible for consideration hereunder are limited to those deviations from the requirements of the RFP that result in performance and quality of the end product that is equal to or better than the performance and quality of the end product absent the deviation, as determined by the LA DOTD in its sole discretion. A concept is not eligible for consideration as an ATC if, in the LA DOTD's sole judgment, it is premised upon or would require any of the following:

- A) A reduction in Project scope, performance, or reliability;
- B) The addition of a separate project to the Contract (such as expansion of the scope of the Project to include additional roadways); or
- C) An increase in the amount of time required for final acceptance of the Project; or.

Further environmental evaluation of the Project.

Any ATC that has been pre-approved may be included in the Proposal, subject to the conditions set forth herein.

If a Proposer is unsure whether a concept is consistent with the requirements of the RFP or if that concept would be considered an ATC by the LA DOTD, the LA DOTD recommends that Proposer submit such concept for review as an ATC.

#### 4.3.2 Preliminary ATC Process

Proposers are provided an opportunity to propose confidential ATCs preliminarily to the LA DOTD for early consideration and review prior to a formal ATC as further defined in Section 4.3 ("Preliminary ATCs").

If a Proposer is unsure whether a concept is consistent with the requirements of the RFP or if that concept would be considered an ATC by the LA DOTD, the LA DOTD recommends that the Proposer submit such concept as a Preliminary ATC.

Formal ATCs are not limited to the concepts presented as a Preliminary ATCs. Proposers submitting such concepts directly as a formal ATC are subject to the LA DOTD's determination of acceptance without advance feedback.

#### **4.3.2.1** Preliminary ATC Requirements

A Proposer shall submit Preliminary ATCs via E-mail for review to the LA DOTD's designated point of contact specified in Section 2.2.1. If a Proposer submits a Preliminary ATC, it is the Proposer's responsibility to ensure adequate time is provided to meet the schedule deadline for receipt of the Proposer's ATC identified in Section 1.7.1.

The Preliminary ATC submittal requirements include the following for each Preliminary ATC:

- A) A general description (not to exceed two pages) of the proposed ATC, how the ATC will be used on the Project, the proposed location of the ATC, and any other pertinent information that would provide a clear understanding of the potential ATC; and
- B) References to requirements of the Contract Documents that are inconsistent with the proposed ATC and an explanation of the nature of the deviations from said requirements.

Preliminary ATC submittals shall not constitute a formal ATC, and a Proposer that wishes to utilize an ATC must make a formal ATC submittal pursuant to this Section 4.3.

#### 4.3.2.2 Initial Determination by the LA DOTD

Within five Business Days after the receipt of a Preliminary ATC, the LA DOTD will make one of the following determinations with respect to each submitted Preliminary ATC and will notify the Proposer that:

- A) The Preliminary ATC can be formally submitted for LA DOTD review as an ATC, subject to further refinement and submission of supporting information pursuant to Section 4.3.3; or
- B) The Preliminary ATC is not suitable for formal submission as an ATC with an appropriate explanation.

#### 4.3.3 Pre-Proposal Submission of Alternative Technical Concepts

A Proposer may submit ATCs for review to the LA DOTD until the applicable last date and time for submittal of ATCs identified in Section 1.7.1. Five hard copies An electronic copy of each ATC submittal, including a narrative description of the ATC and technical information as described below, shall be submitted to the LA DOTD's designated point of contact at the E-mail address specified in Section 1.7.22.2.1. In addition, one electronic copy of each ATC shall be submitted to the LA DOTD's designated point of contact specified in Section 2.2.1. All ATCs shall be submitted with a cover sheet identifying the Proposer and stating "I-10 & I-12 College Dr Flyover Ramp DB Project - Confidential ATCs." The Proposer shall clearly identify the submittal as a request for review of an ATC under this ITP. If the Proposer does not clearly designate its submittal as an ATC, the submission will not be treated as an ATC by the LA DOTD.

Pre-Proposal Alternative Technical Concept submissions must include the following:

- A) A sequential ATC number identifying the Proposer and the ATC number (multi-part or multi-option ATCs must be submitted as separate individual ATCs with unique sequential numbers);
- B) A description and conceptual drawings of the configuration of the ATC or other appropriate descriptive information, if appropriate;

- C) The locations where, and an explanation of how, the ATC will be used on the Project;
- D) Any changes in roadway requirements, including traffic maintenance, associated with the ATC;
- E) Any changes in the anticipated life of the item(s) comprising the Alternative Technical Concept;
- F) Any reduction in the time period necessary to design and construct the Project resulting from implementing the ATC, including, as appropriate, a description of method and commitments:
- G) References to requirements of the RFP which are inconsistent with the proposed ATC, an explanation of the nature of the deviations from said requirements, and a request for approval of such deviations;
- H) The analysis justifying use of the ATC and why the deviation, if any, from the requirements of the RFP should be allowed;
- A preliminary analysis and quantitative discussion of potential impacts on vehicular traffic (both during and after construction), environmental permitting, community impact, safety, and life-cycle Project and infrastructure costs, including impacts on the cost of repair, maintenance, and operation;
- J) A description of other projects where the ATC has been used, the degree of success or failure of such usage and names and contact information including telephone numbers and E-mail addresses for project owner representatives that can confirm such statements;
- K) A description of added risks to the LA DOTD or third parties associated with implementing the ATC;
- L) An estimate of any additional LA DOTD, Design-Builder, and third-party costs associated with implementation of the ATC;
- M) An estimate of the adjustment to the Lump Sum Price Proposal should the ATC be approved and implemented; and
- N) An analysis of how the ATC is equal or better in quality and performance than the requirements of the Contract Documents.

The Proposer shall not make any public announcement or disclosure to third parties concerning any ATC until after pre-approval (including conditional pre-approval) has been obtained. Following pre-approval (including conditional pre-approval), if a Proposer wishes to make any such announcement or disclosure, it must first notify the LA DOTD in writing of its intent to take such action, including details as to date and participants, and obtain the LA DOTD's prior written consent, in its sole discretion, to do so.

If the LA DOTD determines, based on a proposed ATC or otherwise, that the RFP contains an error, ambiguity, or mistake, the LA DOTD reserves the right to modify the RFP to correct the error, ambiguity, or mistake, regardless of any impact on a proposed ATC.

# 4.3.4 Louisiana Department of Transportation and Development Review of Pre-Proposal Submission of Alternative Technical Concepts

The LA DOTD may request additional information regarding proposed ATCs at any time and will, in each case, return responses to each Proposer regarding its ATC on or before the applicable last date set forth in Section 1.7.1, provided that the LA DOTD has received all required and requested information regarding such ATC.

The LA DOTD will make a preliminary determination on whether to approve an ATC for submission. However, the Proposer will be responsible for ensuring that the final submittal complies with the requirements of the RFP. After submission of final ATCs, the LA DOTD will make a final determination on whether to approve; conditionally approve, provided certain conditions are met; or reject an ATC.

Approval of an ATC will constitute a change in the specific requirements of the Contract Documents associated with the approved ATC for that specific Proposer. Each Proposer, by submittal of its Proposal, acknowledges that the opportunity to submit ATCs was offered to all Proposers, and waives any right to object to the LA DOTD's determinations regarding acceptability of ATCs.

The LA DOTD's rejection of a pre-Proposal submission of an ATC will not entitle any Proposer to an extension of the Proposal due date or the date that the ATCs are due; <u>provided</u>, <u>however</u>, that the foregoing does not limit the LA DOTD's absolute and sole right to modify the Proposal due date or any other date in connection with this procurement.

The LA DOTD anticipates that its comments provided to a Proposer will be sufficient to enable that Proposer to make any necessary changes to its ATCs. However, if a Proposer wishes additional explanation regarding necessary changes, the Proposer may provide a written request for additional explanation under Section 2.2.1.

# **4.3.5** Incorporation of Alternative Technical Concepts in the Contract Documents

Following award of the Contract, the ATCs that were pre-approved by the LA DOTD and incorporated in the Proposal by the successful Proposer will be included in the Contract Documents. If the LA DOTD responded to any ATC by stating that it would be acceptable if certain conditions were met, those conditions will become part of the Contract Documents. Notwithstanding anything to the contrary herein, if the Design-Builder does not comply with one or more LA DOTD conditions of pre-approval for an ATC or the Design-Builder fails to obtain a required third party approval for an ATC, the Design-Builder will be required to comply with the original requirements of the RFP without additional cost or extension of time as set forth in the Contract.

#### 4.3.6 Confidentiality

The ATCs and all communications regarding ATCs submitted by the Proposer and all subsequent communications regarding that ATC will be considered confidential in accordance with Section 2.5.

#### 4.3.7 Alternative Technical Concept Meetings

Time permitting, the LA DOTD will consider a Proposer's request for a one-on-one meeting regarding submitted ATCs prior to the Proposal due date.

#### 5.0 CONTRACT AWARD AND EXECUTION

#### 5.1 CONTRACT AWARD

Unless all Proposals are rejected or this procurement is cancelled, after evaluation of the Pass/Fail Evaluation Factors and Technical Evaluation Factors, the LA DOTD will open Lump Sum Price Proposal and calculate the lowest adjusted score. The Secretary will solely make the selection of the Proposer with the lowest adjusted score.

The Contract is to be financed by bonds which are anticipated to be sold after identification of the successful Proposer. The Contract award to the selected Proposer is contingent upon LA DOTD having the necessary funds for this Project from the bond sale.

Within 15 working days after receipt of the Contract, the selected Proposer shall deliver to the LA DOTD, along with the appropriate number of executed originals of the DB Agreement, one original and three certified copies of the following:

- A) Required payment and performance bonds;
- B) Insurance certificates; and
- C) Evidence that the Design-Builder (including its Principal Participants, if relevant), Designer, and any subcontractors performing design and/or construction work are properly licensed, if not previously provided.

Failure to comply with the above may result in cancellation of the notice of award and forfeiture of the Proposal Bond.

The Contract with the selected Proposer will not be effective until both the Design-Builder and the LA DOTD have signed it.

Refer to Contract Documents Part 1 – Design-Build Agreement for a sample of the DB Agreement that the selected Proposer will be required to sign. The selected Proposer shall not make any additions to, deletions from, or changes in the required DB Agreement.

At the time of the return of the executed Contract, the successful Proposer shall furnish a payment bond and a performance bond. The surety and form of the bonds must be acceptable to the LA DOTD, and may be rejected by the LA DOTD in its sole discretion.

#### 5.2 EXECUTION OF CONTRACT

The successful Proposer will be required to execute four originals of the Contract and to comply in all respects with the statutory provisions relating to the Contract within 15 working days of the date of the delivery of the Contract Documents by the LA DOTD. In case of failure or refusal on the part of the successful Proposer to deliver the duly executed Contract to the LA DOTD within the 15 working day period herein mentioned, the amount of the Proposal Bond may be forfeited and paid to the LA DOTD.

The selected Proposer shall, with its executed Contract, provide the LA DOTD the Proposer's Federal Internal Revenue Service Employer Identification Number, or, if the Proposer is an individual with no employer identification number, the Proposer's Social Security Number.

If the Contract is not executed by the LA DOTD within 20 working days following receipt from the successful Proposer of the signed Contract and all appropriate and satisfactory documents identified in Section 5.1(A) through (C), the Proposer shall have the right to withdraw the Proposal without penalty.

If the LA DOTD and the successful Proposer fail to execute the Contract within the time periods identified above, award of the Contract may be made to the apparent "next" successful Proposer, or the work may be re-advertised and completed under a different contract or otherwise, as the LA DOTD may decide.

The Contract will not be effective until it has been fully executed by all of the parties thereto.

#### 6.0 PROPOSAL EVALUATIONS

The Proposals must be submitted in two separate parts as per the ITP, the written Technical Proposal and the Lump Sum Price Proposal. Other than the Executive Summary and any announcements made at the Lump Sum Price Proposal public opening, the information contained in the Proposal will not be disclosed to the public or any Proposer until after Contract execution.

The written Technical Proposal will be evaluated by the Proposal Review Committee on the Pass/Fail Evaluation Factors and Technical Evaluation Subfactors identified in the ITP. The Proposal Review Committee consists of the following members, or their designees:

- A) Catherine Mastin, P.E., Project Manager and Chair;
- B) Todd Donmyer, P. E., District 61 Engineer Administrator;
- C) Ryan Hoyt, P.E., Traffic Engineering Management Administrator;
- D) Robert Isemann, P.E., Assistant Road Design Engineer Administrator;
- E) Paul Vaught, P.E., Assistant Bridge Design Administrator; and
- F) Kris Wascom, P.E., Construction Area Engineer.

If any member of the Proposal Review Committee listed in Section 6.0(A) through (F) needs to be replaced due to an unforeseeable circumstance, Proposers will be notified as expeditiously as possible.

Each Proposal Review Committee member will be required to review each Technical Proposal in its entirety. After such review is completed, the LA DOTD reserves the right to schedule Proposer Oral Presentations in accordance with Section 6.5. Subsequent to the Proposer Oral Presentations, if held, the Proposal Review Committee will meet to discuss each Proposer's Technical Proposal and Oral Presentation.

After the meeting of the Proposal Review Committee, each Proposal Review Committee member will determine the pass/fail status of each Pass/Fail Evaluation Factor. Each Proposal Review Committee member will then determine the technical rating and assign a technical score for each Technical Evaluation Subfactor.

After each Proposal Review Committee member assigns a technical score for each Technical Evaluation Subfactor, the Chair of the Proposal Review Committee will conduct a mathematical calculation, taking into account each member's Technical Evaluation Subfactor, technical score and weighting to arrive at the technical score for each Proposer's Technical Evaluation Factors for each member of the Proposal Review Committee.

Upon determination of the technical score for each Proposer's Technical Evaluation Factor for each member of the Proposal Review Committee, the Chair of the Proposal Review Committee will then conduct a mathematical calculation, taking into account each Proposer's Technical Evaluation Factor technical score and weighting for each member of the Proposal Review Committee, to arrive at the member's Technical Proposal Technical Score for each Proposer. The Proposal Review Committee members' Technical Proposal Technical Scores for each Proposer will be averaged to determine that Proposer's Final Technical Proposal Technical Score.

The Lump Sum Price Proposals will be subject to a public opening, at which adjusted scores will be determined. The adjusted scores will be determined by the following formula:

Adjusted Score = [(Lump Sum Price Proposal) + (Time Value)] ÷ Final Technical Proposal Technical Score.

The following applies for purposes of the above formula:

- A) Lump Sum Price Proposal = the Total Proposed Lump Sum Contract Price on Form SP of the Proposal;
- B) Time Value = \$20,000.00 x (the number of days from Notice to Proceed to final acceptance on Form SP of the Proposal); and
- C) Final Technical Proposal Technical Score = the average of the Technical Proposal Technical Scores assigned by each member of the Proposal Review Committee, in accordance with this Section 6.0.

The LA DOTD reserves the right to award a Contract, to reject any or all Proposals, or to advertise for new Proposals, if in the judgment of the LA DOTD the best interests of the public will be promoted thereby.

Proposers are encouraged to keep in mind and address the Project goals identified in Section 1.1 in their Proposals.

#### 6.1 EVALUATION FACTORS AND CRITERIA

Legal and Financial evaluation factors and elements will be evaluated on a pass/fail basis.

Organization and Key Personnel and Technical Solutions subfactors and elements will be rated on a qualitative basis by each member of the Proposal Review Committee prior to conversion to a score in accordance with Table 6-2, "Rating/Scoring Conversion Table."

A Proposal must receive a pass on all Pass/Fail Evaluation Factors listed in Section 6.1.2 for the Proposal to be further evaluated and rated based on the Technical Evaluation Factors identified in Section 6.1.3.

#### **6.1.1** Proposal Responsiveness

An initial responsiveness review of the Proposal will be performed prior to any evaluation in order to determine that all information requested in this RFP is provided and in the format specified in Appendix A – Technical Proposal Instructions. In addition, a responsiveness review of the Lump Sum Price Proposals will be performed after opening of the Lump Sum Price Proposals (*see* Section 6.1.4).

#### 6.1.2 Pass/Fail Evaluation Factors

Each Proposal must achieve a rating of pass on any Pass/Fail Evaluation Factor listed in Sections 6.1.2.1 through 6.1.2.2 to receive further consideration. Failure to achieve a pass rating on any Pass/Fail Evaluation Factor after any Clarifications, if utilized, (*see* Section 6.2.3) will result in the Proposal being declared non-responsive and the Proposer being disqualified.

#### 6.1.2.1 Legal Pass/Fail Evaluation Factor

The Legal Pass/Fail Evaluation Factor includes the following elements:

- A) A properly executed Form of Proposal, (Appendix C Proposal Forms of this ITP);
- B) Evidence of a license to practice engineering and surveying within the State of Louisiana, or a commitment to obtain the appropriate license prior to Contract award, for any member of the Proposer team performing design or surveying;
- C) For any member of the Proposer team performing construction work, evidence of that license to perform such work within the State of Louisiana or a commitment to obtain the license prior to Contract award;

- D) Completion and submittal of specified forms and documents;
- E) A disclosure regarding any potential organizational conflicts of interest, as further explained at Section 1.10; and
- F) Compliance with Instructions to Proposers legal requirements.

The specific information to be submitted is identified in Appendix A – Technical Proposal Instructions, Section A2.2 to this ITP.

#### 6.1.2.2 Financial Pass/Fail Evaluation Factor

Financial evidence must show updated evidence or reaffirmation of the Proposer's continuing capability to secure performance and payment bonds covering the specific terms of the Contract. (*See* Section A3.2 of Appendix A – Technical Proposal Instructions to this ITP and Contract Documents, Part 2 – DB Sections 100s, DB Section 103-2 and Appendix 103A - Payment, Performance, and Retainage Bonds Form.)

# 6.1.3 Technical Evaluation Factors and Subfactors and Their Relative Importance

The following are the technical evaluation factors:

- A) Technical Solutions Technical Evaluation Factor; and
- B) Organization and Key Personnel Technical Evaluation Factor.

The Technical Solutions Technical Evaluation Factor is assigned a weight of 75%. The Organization and Key Personnel Technical Evaluation Factor is assigned a weight of 25%.

#### 6.1.3.1 Technical Solutions Technical Evaluation Factor

The Technical Solutions Technical Evaluation Factor is made up of the following subfactors:

- A) Project Understanding and Overall Technical Concept Subfactor;
- B) Traffic Operations and Safety Subfactor;
- C) Construction Sequencing and Maintenance of Traffic Subfactor;
- D) Structures Subfactor;
- E) Roadway and Drainage Subfactor; and
- F) Aesthetics Subfactor.

The subfactor listed in Section 6.1.3.1(A) is assigned a weight of 25%. The subfactors listed in Sections 6.1.3.1(B) and (C) are each assigned a weight of 20%. The subfactors listed in Sections 6.1.3.1(D) and (E) are each assigned a weight of 15%. The subfactor listed in Section 6.1.3.1(F) is assigned a weight of 5%.

Specific information to be submitted is identified in Section A4.0 of Appendix A – Technical Proposal Instructions to this ITP.

#### 6.1.3.2 Organization and Key Personnel Technical Evaluation Factor

The Organization and Key Personnel Technical Evaluation Factor is made up of the following subfactors:

- A) Proposer's Organization; and
- B) Proposer's Key Personnel.

The Proposer should note that the Design-Builder's Project Manager must not be identified to fulfill multiple Key Personnel roles. Similarly, Key Personnel that are members of the Proposer's quality organization must not fulfill multiple roles (for example, the same person cannot be assigned as the Quality Manager and the Construction Quality Control Manager).

The subfactor listed in Section 6.1.3.2(A) is assigned a weight of 25%. The subfactor listed in Section 6.1.3.2(B) is assigned a weight of 75%.

Specific information to be submitted is identified in Section A5.0 of Appendix A – Technical Proposal Instructions to this ITP.

#### **6.1.4** Lump Sum Price Proposal

The Proposer shall submit a Lump Sum Price Proposal, which must include a proposed Lump Sum Contract Price and proposed days, for all services in fulfillment of the requirements and within the constraints of this RFP. The Lump Sum Price Proposal must be submitted in accordance with Appendix B – Lump Sum Price Proposal Instructions to this ITP. The total proposed Lump Sum Contract Price shown in the Lump Sum Price Proposal of the successful Proposer will be the Lump Sum Contract Price if the Contract is awarded.

Specific information to be submitted is identified in Appendix B – Lump Sum Price Proposal Instructions to this ITP. The following elements will be considered in the Lump Sum Price Proposal evaluations:

- A) Proposed Lump Sum Contract Price;
- B) Consistency of the Proposal Periodic Payment Schedule with the Proposed Baseline Progress Schedule; and
- C) Price Reasonableness (*see* Form SP, Appendix C to this Instructions to Proposers).

Each Lump Sum Price Proposal must specify the sum for which the work will be performed according to the RFP and the proposed days in which the work will be performed. The lowest adjusted score will be determined by the LA DOTD by evaluating both Pass/Fail Evaluation Factors and Technical Evaluation Factors and combining the final total technical score with the proposed Lump Sum Contract Price and proposed days using the formula identified in Section 6.0.

The price must be indicated in words. For example, "\$1,234,567.89" indicated in words is "one million two hundred thirty-four thousand five hundred sixty-seven dollars and eighty-nine cents."

The Proposer's proposed Lump Sum Contract Price must not include any fraction of a cent.

Any Proposal may be deemed nonresponsive which in any manner fails to conform to the conditions of the RFP.

The LA DOTD may determine that the Lump Sum Price Proposal is non-responsive if the LA DOTD determines, in its sole discretion, that any of the following are applicable:

- 1) The Lump Sum Price Proposal does not provide all information in conformance with and in the format prescribed by the ITP;
- 2) The Lump Sum Price Proposal contains a Proposal Periodic Payment Schedule that is significantly inconsistent with the Proposed Baseline Progress Schedule; and/or
- 3) The Lump Sum Price Proposal contains unreasonable prices on Form SP (*see* Appendix C Proposal Forms to this ITP).

#### **6.2 EVALUATION GUIDELINES**

## 6.2.1 Technical Solutions and Organization and Key Personnel Technical Evaluation Factors

The Technical Solutions Technical Evaluation Subfactors identified in Section 6.1.3.1 and the Organization and Key Personnel Technical Evaluation Factor identified in Section 6.1.3.2, and elements thereof, will be evaluated in accordance with the guidelines provided in this Section 6.2.1 by each member of the Proposal Review Committee.

The Technical Solutions Technical Evaluation Subfactors and Organization and Key Personnel Technical Evaluation Subfactors will be rated by each member of the Proposal Review Committee using a qualitative/descriptive (adjectival) method. The following qualitative/descriptive ratings will be used in the rating of each Technical Solutions Technical Evaluation Subfactor and each Organization and Key Personnel Technical Evaluation Subfactor.

Each Technical Solutions Technical Evaluation Subfactor rating and each Organization and Key Personnel Technical Evaluation Subfactor rating will then be converted into a Technical Solutions Technical Evaluation Factor score or a Organization and Key Personnel Technical Evaluation Factor score for each Proposal Review Committee member for each Proposer. Each Proposal Review Committee member's Technical Solutions Evaluation Factor score and Organization and Key Personnel Technical Evaluation Factor score will be used to calculate the technical score for each Proposal Review Committee member for each Proposer.

**EXCEPTIONAL** ~ The Proposer has demonstrated an approach that is considered to significantly exceed stated criteria in a way that is beneficial to the LA DOTD. This rating indicates a consistently outstanding level of quality with very little or no risk that this Proposer would fail to meet the requirements of the solicitation. There are essentially no Weaknesses.

**GOOD** ~ The Proposer has demonstrated an approach that is considered to exceed stated criteria. This rating indicates a generally better than acceptable quality with little risk that this Proposer would fail to meet the requirements of the solicitation. Weaknesses, if any, are very minor.

**ACCEPTABLE** ~ The Proposer has demonstrated an approach that is considered to meet the stated criteria. This rating indicates an acceptable level of quality. The subfactor demonstrates a reasonable probability of success. Weaknesses are minor and can be readily corrected.

**UNACCEPTABLE** ~ The Proposer has demonstrated an approach that indicates significant Weaknesses and/or unacceptable quality. The subfactor fails to meet the stated criteria and/or lacks essential information and is conflicting and/or unproductive. There is no reasonable likelihood of success. Weaknesses are so major and/or extensive that a major revision to the subfactor would be necessary.

In assigning ratings the LA DOTD may assign "+" or "-" (such as, "exceptional -," "good +," and "acceptable +") to the ratings to better differentiate within a rating in order to more clearly differentiate between the Proposers.

#### **6.2.2** Rating/Scoring Conversion Table

After each member of the Proposal Review Committee assigns a rating for each Technical Solutions Technical Evaluation Subfactor and each Organization and Key Personnel Technical Evaluation Subfactor, as appropriate, each rating shall be converted to a score using Table 6-2, Rating/Scoring Conversion Table.

Table 6-2 Rating/Scoring Conversion Table

Technical Evaluation Subfactor Rating	Technical Evaluation Subfactor Technical Score
Exceptional +	1,250
Exceptional	1,150
Exceptional -	1,075
Good +	1,025
Good	1,000
Good -	975
Acceptable +	925
Acceptable	850
Acceptable -	750
Unacceptable	0

#### 6.3 CLARIFICATIONS

The Proposer shall provide accurate and complete information to the LA DOTD. If information is not complete, the LA DOTD will either declare the Proposal non-responsive or notify the Proposer that it will not be allowed to participate further in the procurement of this Project until

all information requested is provided. Insufficient or omitted information may be brought to the attention of the Proposer by the LA DOTD, in its sole discretion, through a request for Clarifications, including submittal of corrected, additional, or missing documents. If a response is not provided prior to the deadline for submission of the response, the Proposal may be declared non-responsive.

All requests for Clarifications and responses must be in writing by E-mail and be limited to answering the specific information requested by the LA DOTD.

#### 6.4 ADDENDUM AFTER PROPOSAL SUBMISSION

In the event a material error is discovered in the RFP during the Proposal evaluation process, the LA DOTD will issue an Addendum to all Proposers that have submitted Proposals requesting revised Proposals based upon the corrected RFP.

#### 6.5 ORAL PRESENTATIONS

#### 6.5.1 General

The LA DOTD may, in its sole discretion, require Proposers to make formal oral presentations with regard to their Technical Proposals. The purpose of oral presentations is to afford each Proposer the following opportunities:

- A) Highlight the most significant aspects of its Technical Proposal;
- B) Communicate its understanding of the ITP requirements and other documents included in the RFP; and
- C) Respond to LA DOTD questions.

The LA DOTD will use the information gained from the oral presentation to assist in its evaluation of the Technical Proposals.

#### 6.5.2 Ground Rules

If oral presentations are used, no more than four speakers may participate in the oral presentation, but other representatives of a Proposer's team may attend. Oral presentations will be limited to one hour in length. The LA DOTD will terminate briefings promptly at the end of the hour. Presenters may use visual aids to state or illustrate key points and supporting information. One complete copy of the complete presentation (including all visual aids) used in the oral presentation must be left with the LA DOTD at the conclusion of the presentation.

Proposers shall not include or make reference to any price or schedule information in the oral presentations. Oral presentations must not be used to fill in missing or incomplete information that is required in the written Proposals. Topics or issues not addressed in the written Proposal must not be discussed during the oral presentations.

Upon conclusion of the presentation, the presenters will be asked to recess outside the room while the LA DOTD develops clarification questions. After the recess, the presenters will return to answer the questions. This question-and-answer session will be limited to one hour in length.

The LA DOTD may tape record, videotape, and/or transcribe all or any part of the oral presentations.

#### **6.5.3** Order of Presentations

If oral presentations are scheduled, the LA DOTD will establish the order of the oral presentations on a random basis. Once formally established, the oral presentation date and time is not negotiable. The LA DOTD will notify each Proposer by letter of the date, time, and place of the oral presentation. Failure to appear within the specified block of time will result in a Proposer's forfeiture of the opportunity to make an oral presentation. If the Proposer arrives late within the specified block of time, the Proposer will be allowed to make a presentation, but the block of time will not be extended.

#### 6.6 SELECTION DETERMINATION

The Secretary will award the Contract based on the lowest adjusted score. The importance of quality in the completed Project requires that the maximum possible flexibility be afforded the Design-Builder to plan, design, construct, and control the Project. The LA DOTD's procedures for the evaluation and selection of Proposals are structured to provide a comprehensive evaluation of quality that when combined with price and days will result in the selection of the appropriate Design-Builder.

The Proposal Review Committee will rate the Proposals for pass/fail and technical capability. In determining the successful Proposer, each Proposal Review Committee member will evaluate each Technical Evaluation Subfactor and assign a Technical Evaluation Subfactor rating and score for each Proposer using the guidelines in Sections 6.2.1 and 6.2.2. The Chair of the Proposal Review Committee will subsequently conduct mathematical calculations, taking into account each Technical Evaluation Subfactor score and weight, to determine each Proposal Review Committee member's Technical Evaluation Factor scores for each Proposer. The Chair of the Proposal Review Committee will then conduct mathematical calculations, taking into account each Technical Evaluation Factor score and weight, to determine each Proposal Review Committee member's Technical Proposal Technical Score for each Proposer. The average of these Technical Proposal Technical Scores will result in the Final Total Technical Score for each Proposer.

The LA DOTD will also determine whether the Lump Sum Price Proposals are responsive.

The LA DOTD will not Award the Contract to any Proposer that receives a fail rating on any Pass/Fail Evaluation Factor (Section 6.1.2) or receives a Technical Evaluation Subfactor Technical Score of less than 850 (i.e., an "unacceptable" rating) for any Technical Evaluation Subfactor (Sections 6.1.3.1 and 6.1.3.2). The LA DOTD will not award the Contract to any Proposer that the LA DOTD determines has submitted a non-responsive Proposal (Lump Sum Price Proposal or Technical Proposal).

Unless all Proposals are rejected or this procurement is cancelled, the Contract will be awarded to the responsive Proposer offering a fully compliant Proposal that, after evaluation of the Pass/Fail Evaluation Factors and Technical Evaluation Subfactors, results in the lowest adjusted score.

#### 6.7 CONFIRMATION OF TECHNICAL SCORE

Within two Calendar Days after notification by the LA DOTD of all Technical Proposal Technical Scores, a Proposer may request a meeting with the LA DOTD to confirm its Final Total Technical Score, including review of the final rating and scoring of each member of the Proposal Review Committee of the Pass/Fail Evaluation Factors and Technical Evaluation Subfactor ratings for each Technical Proposal. If a technical score confirmation meeting is timely requested, the LA DOTD will notify the Proposer of the time, place, and date for the meeting. No detailed information concerning information contained in another Proposer's Proposal will be discussed or provided to the requesting Proposer at the meeting. All technical score confirmation meetings will be held prior to the opening of Lump Sum Price Proposals.

#### 7.0 PROTESTS

This Section 7.0 sets forth the exclusive protest remedies available with respect to the selection determination of the successful Proposer. Each Proposer, by submitting its Proposal, expressly recognizes the limitation on its rights to protest contained herein, expressly waives all other rights and remedies, and agrees that the decision on any protest, as provided herein, will be final and conclusive. These provisions are included in this RFP expressly in consideration for such waiver and agreement by the Proposers. If a Proposer disregards, disputes, or does not follow the exclusive protest remedies set forth in this RFP, it shall indemnify, defend, and hold the LA DOTD and its directors, officers, officials, employees, agents, representatives, and consultants harmless from and against all liabilities, expenses, costs (including attorneys' fees and costs), fees, and damages incurred or suffered as a result of such Proposer's actions. The submission of a Proposal by a Proposer will be deemed the Proposer's irrevocable and unconditional agreement with such indemnification obligation.

#### 7.1 WRITTEN PROTESTS ONLY

All protests must be in writing. Protests must be delivered to Darhlene Major, (Protest Official) at DBI-10/I-12CollegeFlyover@LA.GOV.

All protests must be submitted within five calendar days from the public opening of Lump Sum Price Proposals. Any protest not set forth in writing within the time limits specified in these procedures is null and void and will not be considered.

#### 7.2 PROTEST CONTENTS

All Protests must include the following information:

- A) The name and address of the Proposer;
- B) The State Project number and Federal Project number;

- C) A detailed statement of the nature of the protest and the grounds on which the protest is made; and
- D) All factual and legal documentation in sufficient detail to establish the merits of the protest. Evidentiary statements must be provided under penalty of perjury.

The protestor shall have the burden of proving its protest by clear and convincing evidence. No hearing will be held on the protest, but it will be decided on the basis of the written submissions by the Protest Official or her designee.

#### 7.3 PROTEST DECISION

The Protest Official or her designee will issue a written decision regarding any protest within seven calendar days, at which time the LA DOTD will not proceed with the procurement until after the written decision is issued. The decision issued in writing by the Protest Official or her designee is the final decision of LA DOTD. No further right of appeal is granted herein.

# 8.0 THE LOUISIANA DEPARTMENT OF TRANSPORTATION AND DEVELOPMENT'S RIGHTS AND DISCLAIMERS

## 8.1 THE LOUISIANA DEPARTMENT OF TRANSPORTATION AND DEVELOPMENT'S RIGHTS

The LA DOTD may investigate the qualifications of any Proposer under consideration, may require confirmation of information furnished by a Proposer, and may require additional evidence of qualifications to perform the Work described in this RFP. The LA DOTD reserves the right, in its sole and absolute discretion, to do any of the following:

- A) Reject any or all Proposals;
- B) Issue a new Request for Proposals;
- C) Cancel, modify, or withdraw the entire Request for Proposals;
- D) Issue Addenda, supplements, and modifications to this Request for Proposals;
- E) Modify the Request for Proposals process (with appropriate notice to Proposers);
- F) Appoint a Proposal Review Committee and, if necessary, evaluation teams and/or subcommittees to review Proposals and seek the assistance of outside technical experts in Proposal evaluation;
- G) Approve or disapprove the use of subcontractors and/or substitutions and/or changes of Proposer team members or Key Personnel from the SOQs;
- H) Revise and modify, at any time before the Proposal due date identified in Section 1.7.1, the factors it will consider in evaluating Proposals and to otherwise revise or expand its evaluation methodology. If such revisions or modifications are made, the LA DOTD will circulate an Addendum to all Proposers on the Short-List setting forth the changes to the evaluation factors or methodology. The LA

DOTD may extend the Proposal due date identified in Section 1.7.1 if such changes are deemed by the LA DOTD, in its sole discretion, to be material and substantive;

- I) Seek or obtain data from any source that has the potential to improve the understanding and evaluation of the Proposals;
- J) Disqualify any Proposer that changes its organization (as represented in its SOQ) without LA DOTD written approval;
- K) Hold the Proposals under consideration for a maximum of 180 calendar days after the Proposal due date specified in Section 1.7.1; and/or
- L) Refuse to issue an RFP to a prospective Proposer and to refuse to consider a Proposal, once submitted, or reject a Proposal if such refusal or rejection is based upon, but not limited to, the following:
  - 1) Failure on the part of a Principal Participant to pay, satisfactorily settle, or provide security for the payment of claims for labor, equipment, material, supplies, or services legally due on previous or ongoing contracts;
  - 2) Default on the part of a Principal Participant or Designer under previous contracts;
  - 3) Unsatisfactory performance of previous work by the Proposer, a Principal Participant, and/or a Designer;
  - 4) Issuance of a notice of debarment, suspension, or disqualification under LA DOTD or federal policies or regulations to the Proposer, a Principal Participant, and/or a Designer;
  - 5) Submittal by the Proposer of more than one Proposal for the same work under the Proposer's own name or under a different name;
  - 6) Evidence of collusion between a prospective Proposer (or any Principal Participant or Designer) and other Proposer(s) (or Principal Participants or Designers) in the preparation of an SOQ, proposal, or bid for any LA DOTD project; and/or
  - 7) Uncompleted work or default on a contract in another jurisdiction for which the prospective Proposer or a Principal Participant is responsible, which in the judgment of the LA DOTD might reasonably be expected to hinder or prevent the prompt completion of additional work if awarded.

This RFP does not commit the LA DOTD to enter into a Contract, nor does it obligate the LA DOTD to pay for any costs incurred in preparation and submission of Proposals or in anticipation of a Contract. By submitting a Proposal, a Proposer disclaims any right to be paid for such costs.

# 8.2 THE LOUISIANA DEPARTMENT OF TRANSPORTATION AND DEVELOPMENT'S DISCLAIMER

In issuing this RFP and undertaking the procurement process contemplated herein, the LA DOTD specifically disclaims the following:

- A) Any liability or commitment to provide sales tax or other revenues to assist in carrying out any and all phases of the Project; and
- B) Any obligation to reimburse a Proposer for any costs it incurs under this procurement.

In submitting a Proposal in response to this RFP, the Proposer is specifically acknowledging these disclaimers.

### STATE OF LOUISIANA

### I-10 & I-12 COLLEGE DR FLYOVER RAMP DESIGN-BUILD PROJECT

EAST BATON ROUGE PARISH

STATE PROJECT NO. H.013897 FEDERAL PROJECT NO. H013897

### REQUEST FOR PROPOSALS

February 11, 2020 CONFORMED COPY

### INSTRUCTIONS TO PROPOSERS

# APPENDIX A TECHNICAL PROPOSAL INSTRUCTIONS







#### TABLE OF CONTENTS

A1.0	GENER	AL INSTRUCTIONS	1
A2.0	LEGAL	PASS/FAIL EVALUATION FACTOR	2
A2.1	OBJECT	TIVES	2
A2.2	LEGAL	INFORMATION FOR SECTION 1 OF THE TECHNICAL	
	PROPOS	SAL	2
A3.0		CIAL PASS/FAIL EVALUATION FACTOR	
A3.1	OBJECT	TIVES	4
A3.2	FINANC	CIAL INFORMATION FOR SECTION 2 OF THE TECHNICAL	
	PROPOS	SAL	4
A4.0	<b>TECHN</b>	ICAL SOLUTIONS TECHNICAL EVALUATION FACTOR	4
A4.1	OBJECT	TIVES	4
A4.2	TECHN	ICAL SOLUTIONS INFORMATION FOR SECTION 3 OF THE	
	TECHN	ICAL PROPOSAL	5
	A4.2.1	Project Understanding and Overall Technical Concept Subfactor	5
	A4.2.2	Traffic Operations and Safety Evaluation Subfactor	6
	A4.2.3	Construction Sequencing and Maintenance of Traffic Subfactor	6
	A4.2.4	Structures Evaluation Subfactor	6
	A4.2.5	Roadway and Drainage Evaluation Subfactor	7
	A4.2.6		
A5.0	ORGAN	IIZATION AND KEY PERSONNEL TECHNICAL	
	<b>EVALU</b>	ATION FACTOR	8
A5.1		TIVES	
A5.2	ORGAN	IZATION AND KEY PERSONNEL INFORMATION FOR	
	SECTIO	N 4 OF THE TECHNICAL PROPOSAL	8
	A5.2.1		
	A5.2.2		
A6.0	FORMA	AT AND ORGANIZATION OF THE TECHNICAL PROPOSAL	

#### A1.0 GENERAL INSTRUCTIONS

This Appendix A – Technical Proposal Instructions to the Instructions to Proposers (ITP) describes the specific instructions for preparing the Technical Proposals.

The Proposer shall submit the information required by this Appendix A – Technical Proposal Instructions in the organization and format, and using the forms, specified herein. Failure to provide the requested information on the forms and in the format specified may result in the Louisiana Department of Transportation and Development (LA DOTD) declaring the Technical Proposal non-responsive. Failure to provide all the information requested in this Appendix A – Technical Proposal Instructions may result in the LA DOTD declaring the Technical Proposal non-responsive.

Upon Award, the Technical Proposal of the selected Proposer will be incorporated into the Contract in Contract Documents Part 6 – Design-Builder's Proposal.

Technical Proposals must be submitted in one volume, tabbed appropriately (*see* Table A – Outline for Submission of the Technical Proposal) containing the following information:

- A) Legal;
- B) Financial;
- C) Technical Solutions; and
- D) Organization and Key Personnel.

All Proposal information submitted in the Technical Proposal will be used for evaluating the Proposals.

All forms named herein are found in Appendix C – Proposal Forms unless otherwise noted.

Text must be in English in a standard font, a minimum of 12 points in height, single-spaced. Pages must be 8½ inch by 11 inch white paper, with simple lettered/numbered dividers for each section/subsection. Single-sided pages must be used except for pre-printed information, such as corporate brochures.

Drawings or sketches must be submitted on 11 inch by 17 inch and/or 8 ½ inch by 11 inch white paper.

The Proposer shall number each page in each section consecutively (i.e., 1-1, 1-2; 2-1, 2-2). The Proposer shall include page numbers centered at the bottom of each page.

The Proposer shall present information clearly and concisely. Documentation that is illegible may be rejected and may lead to disqualification.

The information must be easily reproducible by normal black and white photocopying machines. Color photographs, renderings, and brochures must be adequately bound and suitably protected for handling and circulation during review.

The Technical Proposal is limited to a total of 100 pages, exclusive of tabs and divider pages, cover letters, the Executive Summary, calculations, specifications, drawings or sketches, required forms (found in Appendix C – Proposal Forms), organization charts, and resumes. In addition, the Proposer shall provide one field roll presenting the overall Project layout, which will not count against the page limitation.

The Proposer should be aware that, in accordance with Louisiana Revised Statutes Section 48:250.3(H)(1)(a)(i), the schedule and price must not be made known to the Proposal Review Committee. As such, any reference to schedule or price in the Technical Proposal, whether a direct reference or an inference may render the Proposal non-responsive and preclude the Proposer from selection.

#### A2.0 LEGAL PASS/FAIL EVALUATION FACTOR

#### A2.1 OBJECTIVES

The objective of the Legal Pass/Fail Evaluation Factor is to identify legally constituted Proposers able to submit Proposals, enter into the Contract, and complete the Work and that have obtained all required licenses or committed to do so prior to award of the Contract.

# A2.2 LEGAL INFORMATION FOR SECTION 1 OF THE TECHNICAL PROPOSAL

The Proposer shall submit the following legal information:

- A) The Form of Proposal that constitutes a firm offer to the LA DOTD valid for 180 calendar days after the Proposal due date. The Form of Proposal must be executed by the Proposer or by its legally authorized representative, and by each Joint Venture (JV) or Limited Liability Company (LLC) member or general partner (as applicable) by their respective legally authorized representatives, if that JV, LLC, or partnership has been specifically created for the purposes of proposing on this Project;
- B) Form NS, Named Subcontractors and Suppliers, including the percentage of the proposed Lump Sum Contract Price that represents anticipated Subcontractor and Supplier participation (not specific dollar value of participation). The Proposer shall show all Major Subcontractors (Subcontractors performing ten percent or more of the value of the Work), Major Suppliers (Suppliers providing products and Material valued in excess of ten percent of the value of the Work), and the Designer and known Architectural/Engineering (A/E) subconsultants on Form NS;
- C) Evidence in the form of a Certificate of Authority issued by the Louisiana Secretary of State certifying that the Proposer is qualified and authorized to do business in the State of Louisiana, or a commitment to become registered prior to award of the Contract, regardless of whether such information was submitted with the Proposer's Statement of Qualifications (SOQ);

- D) Evidence that one or more Principal Participants of the Proposer, or the Proposer itself, holds the appropriate licenses from the Louisiana Professional Engineering and Land Surveying Board and the State Licensing Board for Contractors or a commitment signed by authorized representatives of the Proposer and its Principal Participants, if relevant, to become licensed prior to award of the Contract. Not only must the Designer firm itself be appropriately licensed, but so must be any designers of record employed by the Designer firm for this Project;
- E) A notarized Power of Attorney naming the individual who signed the Proposal on the Proposer's behalf as its attorney-in-fact, with authority to execute and deliver the Proposal, any Clarifications, and the Design-Build (DB) Agreement on the Proposer's behalf and to act for and bind the Proposer in all matters relating to the Proposal. If the individual who signed the Proposal on the Proposer's behalf is an officer of the Proposer, a Power of Attorney is not required.(F) If the Proposer is a JV, LLC, or partnership that has been specifically created for the purposes of proposing on this Project, it shall also submit the following:
  - 1) Evidence that each member of the JV, LLC, or partnership will be jointly and severally liable for any and all of the duties and obligations, including performance, of the Proposer assumed under the Proposal and under any Contract arising therefrom, should its Proposal be accepted by the LA DOTD; and
  - A notarized Power(s) of Attorney executed by each JV member, LLC member, or general partner, naming the individual who signed the Proposal and joint and several liability document on its behalf as its attorney-in-fact, with authority to execute the Proposal, joint and several liability document, and Contract, as appropriate, on its behalf and to act for and bind it in all matters relating to the Proposal;
- G) The Non-Collusion Form certifying that the Proposal is not the result of, and has not been influenced by, collusion;
- H) Designation of the Proposer's single point of contact and provision of the information requested on Form C, Single Point of Contact (*see* Appendix C Proposal Forms). The single point of contact must be the Proposer's designated Project Manager. It is the preference of the LA DOTD that the Proposer grant the single point of contact, at a minimum, a limited Power of Attorney granting the single point of contact the authority to communicate with the LA DOTD during the procurement process and to make commitments on behalf of the Proposer during the procurement process. If such Power of Attorney is granted by the Proposer to its single point of contact, the Power of Attorney must be included in the Proposer's Technical Proposal;
- Form DBEC, Disadvantaged Business Enterprise Certification (see Appendix C Proposal Forms to this ITP) concerning Disadvantaged Business Enterprise (DBE) requirements;

- J) Form CRCF (*see* Appendix C Proposal Forms to this ITP), certifying that no federal appropriated funds have been or will be paid for lobbying activities and no other funds have been paid or will be paid to influence governmental decisions regarding the Project;
- K) Form CRBI (*see* Appendix C Proposal Forms to this ITP), certifying that the Proposer it is not engaging in a boycott of Israel, and shall, for the duration of the Contract, refrain from a boycott of Israel; and
- L) A disclosure of any potential organizational conflicts of interest, as further explained at Section 1.10 of the ITP, including disclosure of all relevant facts concerning any past, present, or currently planned interests which may present an organizational conflict of interest. The disclosure must state how the Proposer's interests, or those of its chief executives, directors, Key Personnel, or any proposed Subcontractors may result in, or could be viewed as, an organizational conflict of interest. If the LA DOTD determines that an actual or potential conflict of interest exists that cannot be avoided, neutralized, or mitigated, that Proposer will not be eligible for award of the Contract.

#### A3.0 FINANCIAL PASS/FAIL EVALUATION FACTOR

#### A3.1 OBJECTIVES

To identify Proposers with demonstrated capability to undertake the financial responsibilities associated with the Project, specifically bonding.

# A3.2 FINANCIAL INFORMATION FOR SECTION 2 OF THE TECHNICAL PROPOSAL

The Proposer shall submit letter(s) of commitment to provide performance and payment bonds as per Part 2 – DB Sections 100s, DB Section 103-2 and Appendix 103A - Payment, Performance, and Retainage Bond Form from surety(ies) meeting the requirements of qualification for a surety as provided by Louisiana Revised Statutes 48:255(D).

#### A4.0 TECHNICAL SOLUTIONS TECHNICAL EVALUATION FACTOR

#### A4.1 OBJECTIVES

The following are the objectives for the Technical Solutions technical evaluation factor:

- A) To identify Proposers with a demonstrated understanding of the overall Project requirements through the applicable design concepts presented;
- B) To transition the improvements in a predicable manner for the traveling public;
- C) To allow traffic to be safely maintained during construction phases while minimizing delays and inconvenience to the public;
- D) To provide efficient and innovative design and construction solutions;

- E) To identify design and construction solutions that optimize the utilization of existing right-of-way (ROW) and reduce utility impacts;
- F) To develop an aesthetically consistent design; and
- G) To identify the best overall proposed solution for the Project, including the following elements:
  - 1) Project understanding and overall technical concept;
  - 2) Traffic operations and safety;
  - 3) Construction sequencing and maintenance of traffic;
  - 4) Structures;
  - 5) Roadway and drainage; and
  - 6) Aesthetics.

## A4.2 TECHNICAL SOLUTIONS INFORMATION FOR SECTION 3 OF THE TECHNICAL PROPOSAL

#### A4.2.1 Project Understanding and Overall Technical Concept Subfactor

The Proposer shall submit a summary of the overall Project concept that will meet or exceed the requirements of the LA DOTD's goals for the Project (*see* Section 1.1 of the ITP), the Project Scope (*see* Appendix A – Project Scope to Contract Documents, Part 1 – Design-Build Agreement), and the Performance Specifications (*see* Appendix A – Performance Specifications to Contract Documents, Part 3 – Design Requirements and Performance Specifications). Key elements that must be discussed include the following:

- A) A description and detailed layout of the overall Project concept including, but not limited to, final bridge and roadway layout and identification of limits of construction and proximity to surrounding properties;
- B) A description and detailed layout of how this Project interfaces with existing infrastructure to remain in-place as well as how this Project will facilitate future improvements along the I-10 and I-12 corridors;
- C) Identification and detailed layout of right-of-way parcels and construction servitudes required to facilitate construction (if necessary);
- D) Identification of utilities, Intelligent Transportation System ("ITS") facilities, and highway lighting elements that will be impacted by the Project and how these impacts will be mitigated; and
- E) A list and brief description of the significant issues and risks facing the Design-Builder and/or the LA DOTD and the proposed mitigation.

#### A4.2.2 Traffic Operations and Safety Evaluation Subfactor

The Proposer shall submit a summary of the proposed traffic operations and safety plan that will meet or exceed the requirements of the Performance Specifications (*see* Appendix A – Performance Specifications to Contract Documents, Part 3 – Design Requirements and Performance Specifications). Key elements that must be discussed include the following:

- A) A description and basis for the proposed traffic solutions;
- B) A description and detailed layout of all final lane configurations including, but not limited to, intersection control type and merge, diverge, and directional movements;
- C) A description of proposed safety measures that meet or improve existing conditions; and
- D) A description and detailed layout of proposed permanent signage and pavement markings.

#### A4.2.3 Construction Sequencing and Maintenance of Traffic Subfactor

The Proposer shall submit a summary of the proposed construction sequencing and maintenance of traffic plan that will meet or exceed the requirements of the Performance Specifications (*see* Appendix A – Performance Specifications to Contract Documents, Part 3 – Design Requirements and Performance Specifications). Key elements that must be discussed include the following:

- A) Construction sequencing and methodology for the structures. Specifically, installation details and equipment required for constructing the structures must be defined and explained. This shall include, but will not be limited to, details for installing the foundations, constructing the substructures, and erecting the superstructures;
- B) A traffic sequencing plan, including, among other topics, the use of detours and construction sequencing with a plan and timing for closing and opening lanes to traffic; and
- C) A description and detailed layout of how the Project site will interface with the existing infrastructure to remain in-place and the traveling public, including, but not limited to, equipment staging and layout, site access, and material storage and laydown during construction activities.

#### A4.2.4 Structures Evaluation Subfactor

The Proposer shall submit summary information for all structures that demonstrates how proposed design and construction will meet or exceed the requirements provided in the Performance Specification (*see* Appendix A – Performance Specifications to Contract Documents, Part 3 – Design Requirements and Performance Specifications). Key elements that must be discussed include the following:

 A) Design methodology of the superstructure, substructure, and foundation systems, including the system-wide design approach that will ensure efficiency and aesthetic consistency for all structures;

- B) Type, size, and location details for all bridge structures and wall location drawings (as applicable);
- C) A description of how the proposed structure has minimal visual and noise impacts on the surrounding neighborhoods and community;
- D) Preliminary foundation design, describing the foundation elements to be used for all structures, and monitoring methods to ensure capacity and overall quality; and
- E) The approach to rehabilitation and/or repair of existing structural elements.

#### A4.2.5 Roadway and Drainage Evaluation Subfactor

The Proposer shall submit summary information for roadway and drainage that demonstrates how proposed design and construction will meet or exceed the requirements provided in the Performance Specifications (*see* Appendix A – Performance Specifications to Contract Documents, Part 3 – Design Requirements and Performance Specifications). Key elements that must be discussed include the following:

- A) A description of the design solution, including, but not limited to, geometric details of the proposed horizontal and vertical layout;
- B) A description of how roadside safety will be addressed (such as, barriers, guardrails, and drainage structures);
- C) A description of any potential requests for deviations from American Association of State Highway Transportation Officials (AASHTO) design criteria and the LA DOTD Design Guidelines that may require a design exception (design deviations are not considered ATCs);
- D) Proposed pavement design, (through lanes and shoulders) to be used for new pavements and pavements to be replaced. Information should include details on design criteria and methods, details of materials/mixes to be used, and details of the internal drainage system of any aggregate base courses; and
- E) A description of the proposed roadway drainage construction methods and material types and justification of why they were chosen.

#### A4.2.6 Aesthetics Evaluation Subfactor

The Proposer shall submit a narrative and visual representations of the proposed design features to be incorporated by the Design-Builder into the Project, which will optimize the visual impact of the Project, minimize impacts to the surrounding neighborhoods, and reflect the surrounding area.

# A5.0 ORGANIZATION AND KEY PERSONNEL TECHNICAL EVALUATION FACTOR

#### A5.1 OBJECTIVES

The following are the objectives for the Organization and Key Personnel Technical Evaluation Factor:

- A) To identify those Proposers demonstrating an understanding of how the Design-Build ("DB") process and the Proposer's organization will contribute to the success of the Project and meet the LA DOTD's Project goals, as set forth in Section 1.1 of the ITP;
- B) To identify Proposers that will effectively manage all aspects of the Contract in a quality, timely, and effective manner;
- C) To identify the best personnel for key positions with demonstrated experience and expertise in and record of producing quality work on projects of a similar nature to this Project. The Key Personnel positions for the purposes of this Request for Proposals (RFP) are identified in Contract Documents, Part 2 –DB Sections 100s, DB Section 108, Appendix 108C; and
- D) To avoid contracting with personnel with a history of legal and financial problems on other projects that could adversely impact this Project generally.

# A5.2 ORGANIZATION AND KEY PERSONNEL INFORMATION FOR SECTION 4 OF THE TECHNICAL PROPOSAL

#### A5.2.1 Proposer's Organization Subfactor

The Proposer shall submit the following information related to its organization:

- A) A brief description of how the Proposer will use its organization and the DB process to ensure a successful Project considering the LA DOTD's Project goals listed in Section 1.1 of the ITP;
- B) An organization chart showing the Key Personnel; and
- C) An organization chart depicting the roles and responsibilities of the Principle Participants and identified Subcontractors (design and construction).

#### A5.2.2 Proposer's Key Personnel Subfactor

The Proposer shall submit Form KP, Key Personnel Information (*see* Appendix C – Proposal Forms) and resumes of each of the identified Key Personnel. The Proposer should note that the Design-Builder's Project Manager (PM) must not be identified to fulfill multiple Key Personnel roles. Similarly, Key Personnel that are members of the Proposer's quality organization must not fulfill multiple roles (for example, the same person cannot be assigned as the Quality Manager and the Construction Quality Control Manager). Identifying the person who is currently named as the Design-Builder's PM in additional Key Personnel roles and/or quality organization Key Personnel

in additional Key Personnel roles may result in a rating of "unacceptable" for this Proposer's Key Personnel Subfactor. In addition, the Proposer shall submit Form CR, Commitment to Assign Identified Resources to Project, committing that the Key Personnel resources shown in the Proposer's Proposal will be available to the extent within this Proposer's control.

#### A6.0 FORMAT AND ORGANIZATION OF THE TECHNICAL PROPOSAL

The Technical Proposal must be submitted in the following format and on the forms contained in Appendix C – Proposal Forms:

TABLE A
OUTLINE FOR SUBMISSION OF THE TECHNICAL PROPOSAL

Section/Subsection Numbering	Section title and Required Information	Reference
SECTION 1	LEGAL PASS/FAIL EVALUATION FACTOR	A2.2
	INFORMATION	
	Form of Proposal;	A2.2(A)
	Form NS, Named Subcontractors and Suppliers;	A2.2(B)
	Secretary of State Certificate of Authority;	A2.2(C)
	Licensing information;	A2.2(D)
	• Power(s) of Attorney naming the individual who signed the Proposal on the Proposer's behalf as its attorney-in-fact, with authority to execute and deliver the Proposal;	A2.2(E)
	• Evidence of joint and several liability (for JVs, LLCs, or partnerships specifically created for the purpose of proposing on this Project);	A2.2(F)(1)
	• Power(s) of Attorney executed by each JV member, LLC member, or general partner (if that JV, LLC, or partnership has been specifically created for the purpose of proposing on this Project), naming the individual who signed the Proposal and joint and several liability document on its behalf as its attorney-in-fact;	A2.2(F)(2)
	Non-Collusion Form;	A2.2(G)
	Form C, Single Point of Contact;	A2.2(H)
	• Form DBEC, DBE Certification (if a federal-aid project);	A2.2(I)
	Form CRCF, Certification Regarding Use of Contract Funds for Lobbying (if a federal aid project); and	A2.2(J)
	Form CRBI, Certification Regarding Prohibition of Discriminatory Boycotts of Israel; and	A2.2(K)
	Organizational conflict of interest disclosure (if required).	A2.2(L)

Section/Subsection Numbering	Section title and Required Information	Reference
SECTION 2	FINANCIAL PASS/FAIL EVALUATION	A3.2
	FACTOR INFORMATION	
	Surety letter of commitment.	A3.2
SECTION 3	TECHNICAL SOLUTIONS TECHNICAL	A4.2
	EVALUATION FACTOR INFORMATION	
Subsection 3.1	Project Understanding and Overall Technical Concept Evaluation Subfactor;	A4.2.1
Subsection 3.2	Traffic Operations and Safety Evaluation Subfactor;	A4.2.2
Subsection 3.3	Construction Sequencing and Maintenance of Traffic Evaluation Subfactor;	A4.2.3
Subsection 3.4	Structures Evaluation Subfactor;	A4.2.4
Subsection 3.5	Roadway and Drainage Structure Evaluation Subfactor;	A4.2.5
Subsection 3.6	Aesthetics Evaluation Subfactor;	A4.2.6
SECTION 4	ORGANIZATION AND KEY PERSONNEL	A.5.2
	TECHNICAL EVALUATION FACTOR	
	INFORMATION	
Subsection 4.1	Proposer's Organization Subfactor; and	A5.2
Subsection 4.2	Proposer's Key Personnel Subfactor.	A5.2

### STATE OF LOUISIANA

### I-10 & I-12 COLLEGE DR FLYOVER RAMP DESIGN-BUILD PROJECT

EAST BATON ROUGE PARISH

STATE PROJECT NO. H.013897 FEDERAL PROJECT NO. H013897

### REQUEST FOR PROPOSALS

February 11, 2020 CONFORMED COPY

### INSTRUCTIONS TO PROPOSERS

### APPENDIX B LUMP SUM PRICE PROPOSAL INSTRUCTIONS







#### TABLE OF CONTENTS

<b>B1.0</b>	INTROI	OUCTION	<u>1</u>
<b>B2.0</b>	LUMP S	UM PRICE PROPOSAL	1
B2.	1 LUMF	P SUM PRICE PROPOSAL SUBMITTAL	22
	B2.1.1	Form PP	22
	B2.1.2	Schedule of Prices (Form SP)	22
	B2.1.3	Preliminaries and General Requirements (Form PC1)	33
	B2.1.4	Project-Wide Engineering and Design Activities (Form PC2)	3 <del>3</del>
	B2.1.5	Project-Wide Maintenance of Traffic (Form PC3)	3 <del>3</del>
	B2.1.6	Project-Wide Environmental Mitigation and Compliance (Form PC4)	33
	B2.1.7	Project-Wide Hazardous and Contaminated Substances Remediation	
	Activities	s (Form PC5)	44
	B2.1.8	Form PCD	44
	B2.1.9	Total Proposed Lump Sum Contract Price	44
	B2.1.10	Form PPS-P.	44
	B2.1.11	Form PCP	44
	B2.1.12	Proposed Baseline Progress Schedule	5 <u>5</u>
	B2.1.13	Letter of Subcontract Intent	
<u>B2.</u>	2 PROP	OSAL BOND	5 <del>5</del>
B3.0	FORMA	T FOR SUBMISSION OF THE LUMP SUM PRICE PROPOSAL	66

#### **B1.0 INTRODUCTION**

This Appendix B – Lump Sum Price Proposal Instructions to the Instructions to Proposers (ITP) specifies the lump sum pricing information to be submitted by all Proposers.

All forms named herein are found in Appendix C – Proposal Forms to the Instructions to Proposers unless otherwise noted.

The Proposer shall submit all information as specified herein using the forms and formats specified. Alterations to the forms will only be permitted where specifically allowed and/or to allow for expansion of spaces for responses in order to accommodate inclusion of the information requested.

#### **B2.0 LUMP SUM PRICE PROPOSAL**

The Proposer shall provide a Lump Sum Price Proposal using the forms listed herein and provided in Appendix C – Proposal Forms to this ITP. Failure to provide the requested information on the forms and in the format specified may result in the Louisiana Department of Transportation and Development (LA DOTD) declaring the Lump Sum Price Proposal non-responsive. Any alterations, additions, or deletions to the forms identified in Appendix C – Proposal Forms, other than to appropriately complete the forms, may render a Lump Sum Price Proposal non-responsive and ineligible for Award.

Upon Award, the appropriate Lump Sum Price Proposal of the selected Proposer will be incorporated into the Contract in Contract Documents Part 6 – Design-Builder's Proposal.

The Proposer shall submit the Lump Sum Price Proposal under separate cover, clearly marked as required in ITP, Section 2.7.1(A) by the Proposal due date to the addressee and address specified in ITP, Section 1.7.2.

The Lump Sum Price Proposal must consist of the following items:

- A) The Proposal Bond;
- B) Form PP, Lump Sum Price Proposal cover sheet;
- C) Form SP, Schedule of Prices;
- D) Form PC1, Preliminaries and General Requirements;
- E) Form PC2, Project-Wide Engineering and Design Activities;
- F) Form PC3, Project-Wide Maintenance of Traffic;
- G) Form PC4, Project-Wide Environmental Mitigation and Compliance;
- H) Form PC5, Project-Wide Hazardous and Contaminated Substances Remediation Activities;
- I) Form PPS-P, Proposal Periodic Payment Schedule;

#### **Louisiana Department of Transportation and Development**

- J) Form PCP, Schedule of Progress Checkpoints;
- K) Form PCD, Price Center Descriptions;
- L) Proposed Baseline Progress Schedule; and
- M) Form LSI, Letter of Subcontract Intent.

#### B2.1 LUMP SUM PRICE PROPOSAL SUBMITTAL

The Proposer shall submit the forms identified in Section B2.0 in a separate, sealed container.

#### B2.1.1 Form PP

The Proposer shall secure Form PP to the outside of the container containing the forms listed in Section B2.0. The signature requirements for Form PP are the same as the signature requirements for the Form of Proposal. (*See* Appendix A – Technical Proposal Instructions, Section A2.2(A).)

#### **B2.1.2** Schedule of Prices (Form SP)

The Proposer shall complete and submit Form SP (see Appendix C – Proposal Forms) in compliance with the following instructions:

- A) The Proposer shall provide a proposed lump sum price [the Price Center Value (PCV)] for each Price Center on Form SP. If the Proposer shows any components for a Price Center, such as Material, the Proposer shall show a lump sum price for such components on Form SP;
- B) If the Proposer plans to request payment for any Material upon delivery to the Site, the Proposer shall identify the specific type of Material and the price assigned to the Material on Form SP as a component of the appropriate Price Center;
- C) The PCV must be the total price to complete all Work in that Price Center, including such planning, management, overhead, use of tools and equipment, and other Work as required to complete such Work and such costs necessary to integrate the Work with the Work in other Price Centers, except those costs included in other Price Centers;
- D) The PCV for Price Center 1 must be a value between 10% and 20% of the proposed Lump Sum Contract Price. The price of the mobilization activity within Price Center 1 must not exceed six percent of the proposed Lump Sum Contract Price;
- E) For Price Center 2, the Proposer shall provide a lump sum price for each of the components listed on Form PC2;
- F) The Price Center titles, contents, and limits on Form SP must match those shown on Form PCD;

#### **Louisiana Department of Transportation and Development**

- G) The sum of all PCVs must equal the proposed Lump Sum Contract Price for the Project;
- H) The proposed Lump Sum Contract Price must be indicated both numerically and in words; and
- I) The Proposer shall submit on Form SP the number of calendar days from Notice to Proceed (NTP) to Final Acceptance. In no event will the number of calendar days to Final Acceptance for the Project exceed 730-820 calendar days. The Proposer may propose less than the number of days cited above.

#### **B2.1.3** Preliminaries and General Requirements (Form PC1)

The contents of Price Center 1, Preliminaries and General Requirements, are shown on Form PC1 (*see* Appendix C – Proposal Forms). The Proposer may add activities to (but not delete activities from) Form PC1 as appropriate to reflect its plan to carry out the Work. The Proposer shall provide a price for each activity on Form PC1.

The PCV of Price Center 1 (which includes the price for mobilization) must not be less than 10% nor more than 20% of the proposed Lump Sum Contract Price.

#### **B2.1.4** Project-Wide Engineering and Design Activities (Form PC2)

The Proposer shall show design activities and components on Form PC2 (see Appendix C – Proposal Forms).

The components of Price Center 2, Project-Wide Engineering and Design Activities, are shown on Form PC2. The Proposer may add and/or revise engineering and/or design activities to describe the components of Price Center 2. The Proposer shall ensure Form PC2 is consistent with the major Design Units designated on Form DU, Design Unit Descriptions. The Proposer shall provide a lump sum price for each activity shown on Form PC2. The sum of the lump sum prices of the activities will be the PCV for Price Center 2.

#### **B2.1.5** Project-Wide Maintenance of Traffic (Form PC3)

For Price Center 3, Project-Wide Maintenance of Traffic, the Proposer shall provide lump sum prices for the activities shown on Form PC3 (*see* Appendix C – Proposal Forms). The Proposer may add activities as appropriate to reflect its plan to carry out the Work. The sum of all lump sum prices of the activities will be the PCV for Price Center 3.

#### **B2.1.6** Project-Wide Environmental Mitigation and Compliance (Form PC4)

For Price Center 4, Project-Wide Environmental Mitigation and Compliance, the Proposer shall provide lump sum prices for the activities shown on Form PC4 (*see* Appendix C – Proposal Forms). The Proposer may add activities as appropriate to reflect its plan to carry out the Work. The sum of all prices of the activities will be the PCV for Price Center 4.

# **B2.1.7** Project-Wide Hazardous and Contaminated Substances Remediation Activities (Form PC5)

For Price Center 5, Project-Wide Hazardous and Contaminated Substances Remediation Activities, the Proposer shall provide a lump sum price for the activities shown on Form PC5 (*see* Appendix C – Proposal Forms). The sum of the prices of the activities will be the PCV for Price Center 5.

#### **B2.1.8 Form PCD**

The Proposer shall complete and submit Form PCD, Price Center Descriptions, describing the Price Centers, especially including all the Price Centers not previously described on a Form PC1 through PC5. The Proposer shall adequately describe the physical features and activities included in the Price Center and include all Work included in the Price Center Value of each Price Center as reflected on Form SP (*see* Appendix C – Proposal Forms).

See Contract Documents, Part 2 – DB Sections 100s, DB Section 109-1.1, regarding instructions for describing Price Centers.

#### **B2.1.9 Total Proposed Lump Sum Contract Price**

The total proposed Lump Sum Contract Price must be provided for the Project on Form SP, along with the proposed calendar days from NTP to Final Acceptance. The total proposed Lump Sum Contract Price must equal the sum of the PCVs as shown on Form PCD.

#### **B2.1.10** Form **PPS-P**

The Proposer shall submit a Proposal Periodic Payment Schedule (PPS-P) on Form PPS-P.

The PPS-P must cover the entire period of the Contract specified in monthly increments through Final Acceptance.

The cumulative periodic payment percentages in the PPS-P must be reasonably compatible with the progress of Work indicated in the Proposed Baseline Progress Schedule. "Reasonably compatible" means that the cumulative percentage shown at the quarter points (25%, 50%, and 75%) on the PPS-P must be within ten percent of the cumulative percentages shown on the Proposed Baseline Progress Schedule for each Price Center.

The Proposer shall distribute the proposed Lump Sum Contract Price over the period of the Contract within the limitations described in this Section B2.1.10 to indicate the Proposer's desired payment schedule. The resulting curve will be the PPS-P.

In developing the PPS-P, the Proposer shall note the requirements for the Contract Periodic Payment Schedule (Form PPS-C) in Part 2 – DB Sections 100s, DB Section 109-1.3.

#### **B2.1.11** Form PCP

The Proposer shall submit Form PCP (*see* Appendix C – Proposal Forms and Contract Documents, Part 2 – DB Sections 100s, DB Section 109-1.4).

#### **B2.1.12** Proposed Baseline Progress Schedule

The term "Proposed Baseline Progress Schedule" as used herein means the time-scaled, critical path network depicting Project Sections, Price Centers and subordinate activities and their respective durations, and sequences and inter-relationships that represent the Proposer's Work plan for designing, constructing, and completing the Project.

The Proposer shall submit a Proposed Baseline Progress Schedule for the Project meeting the following requirements:

- A) The Proposed Baseline Progress Schedule must be in color hardcopy format and Primavera P3 or P6 format on USB flash drive;
- B) The Proposed Baseline Progress Schedule must be consistent with the LA DOTD's Project Sections and preferred Price Centers listed on Form PCD for Price Centers 1 through 5 (*see* Appendix C Proposal Forms), as well as the Design-Builder's identified Price Centers (i.e., all Price Centers above PC5). Except where a Price Center is shown as a mandatory Price Center, the Proposer may adjust this list to more accurately reflect planned sequences and methods, however, the level of detail shall be similar to that reflected in the list of preferred Price Centers. Mobilization must not be shown as a Price Center. Mobilization must be shown as an activity under Price Center 1;
- C) All Price Centers must be assigned to the Project as described in Contract Documents, Part 2 DB Sections 100s, DB Sections 109-1 and 109-2 and shown on Form PCD;
- D) The Proposed Baseline Progress Schedule must reflect all Work included in the proposed Lump Sum Contract Price; and
- E) The Proposed Baseline Progress Schedule shall show Final Acceptance no later than 730 calendar days from Notice to Proceed.

#### **B2.1.13** Letter of Subcontract Intent

The Proposer shall include Form LSI, Letter of Subcontract Intent, (*see* Appendix C - Proposal Forms) for each Subcontractor identified on Form NS, Named Subcontractors, including Disadvantaged Business Enterprises (DBE).

#### **B2.2** PROPOSAL BOND

The Proposer shall submit the Proposal Bond with the Lump Sum Price Proposal.

See also Instructions to Proposers Section 3.3.

#### FORMAT FOR SUBMISSION OF THE LUMP SUM PRICE PROPOSAL **B3.0**

The Proposer shall organize and submit the Lump Sum Price Proposal in the format shown in Table B-1, Lump Sum Price Proposal, by the Proposal due date.

**TABLE B-1 Lump Sum Price Proposal** 

Section	Description	Appendix Reference
Section 1 (affixed to outside of sealed envelope)	Form PP Lump Sum Price Proposal Cover Sheet	B2.1.1
Section 2	Form SP Schedule of Prices;	B2.1.2
	• Form PC1 Preliminaries and General Requirements;	B2.1.3
	Form PC2 Project-Wide Engineering and Design Activities;	B2.1.4
	Form DU Design Unit Descriptions;	B2.1.4
	Form PC3 Project-Wide Maintenance of Traffic;	B2.1.5
	Form PC4 Project-Wide Environmental Mitigation and Compliance;	B2.1.6
	Form PC5 Project-Wide Hazardous and Contaminated Substances Remediation Activities;	B2.1.7
	Form PCD    Price Center Descriptions;	B2.1.8
	Form PPS-P Proposal Periodic Payment Schedule;	B2.1.10
	Form PCP Schedule of Progress Checkpoints;	B2.1.11
	Proposed Baseline Progress Schedule; and	B2.1.12
	Form LSI Letter of Subcontract Intent.	B2.1.13
Section 3	Proposal Bond.	B2.2

# STATE OF LOUISIANA

# I-10 & I-12 COLLEGE DR FLYOVER RAMP DESIGN-BUILD PROJECT

EAST BATON ROUGE PARISH

STATE PROJECT NO. H.013897 FEDERAL PROJECT NO. H013897

# **REQUEST FOR PROPOSALS**

February 11, 2020 CONFORMED COPY

# INSTRUCTIONS TO PROPOSERS

# APPENDIX C PROPOSAL FORMS







#### **INDEX OF FORMS**

Form Designator	Form Title
	Form of Proposal
	Non-Collusion Form
	Proposal Bond
С	Single Point of Contact
CR	Commitment to Assign Identified Resources to Project
CRBI	Certification Regarding Prohibition of Discriminatory Boycotts of Israel
CRCF	Certification Regarding Use of Contract Funds for Lobbying
DBEC	Disadvantaged Business Enterprise Certification
DU	Design Unit Descriptions
KP	Key Personnel Information
LSI	Letter of Subcontract Intent
NS	Named Subcontractors
0	One-on-One Meeting Confidentiality and Non-Disclosure Agreement
PC1	Price Center 1, Preliminaries and General Requirements
PC2	Price Center 2, Project-Wide Engineering and Design Activities
PC3	Price Center 3, Project-Wide Maintenance of Traffic
PC4	Price Center 4, Project-Wide Environmental Mitigation and Compliance
PC5	Price Center 5, Project-Wide Hazardous and Contaminated Substances Remediation Activities
PCD	Price Center Descriptions
PCP	Schedule of Progress Checkpoints
PP	Lump Sum Price Proposal Cover Sheet
PPS-P	Proposal Periodic Payment Schedule (Format)
Q	Request for Proposals Question Form
SP	Schedule of Prices

### FORM OF PROPOSAL

PROPOSAL OF _	
NAME	TELEPHONE ()
ADDRESS	
CONTRACTOR'S LICENSE No.	ENGINEER'S LICENSE No.
TO THE LOUISIANA DEPARTMENT OF TR	RANSPORTATION AND
DEVELOPMENT:	

The undersigned proposes to design and construct this Project in accordance with the Contract Documents and certifies to furnish and deliver all the materials and to do all work and labor required for the design and construction of State Project No. H.013897/Federal Project No. H013897 in East Baton Rouge Parish, Louisiana, for the total Lump Sum Contract Price as stated in the Schedule of Prices (Form SP). The undersigned also certifies that it has examined the site of the proposed Work and the Request for Proposals (RFP) before submitting the Proposal and is satisfied as to the requirements therein. As further consideration for the Award of this Contract, the undersigned agrees to the following terms, conditions, and acknowledgments:

- A) To execute the Contract and to furnish bonds in the amount specified in the Contract within 15 working days after Award and, failing to do so, to forfeit the accompanying Proposal Bond to the Louisiana Department of Transportation and Development (LA DOTD) as Liquidated Damages (LD), and the Secretary may proceed to award the Contract to others.
- B) To commence Work within 60 calendar days of Notice of Contract Execution and after receipt of Notice to Proceed (NTP), or such additional time as may be allowed in writing by the Department's Project Manager and to reach Project Final Acceptance by the date specified in the Contract.
- C) To furnish a performance, payment, and retainage (as provided by law) bond in the penalty of full amount stated in the Contract as surety conditioned for the full, complete, and faithful performance of this Contract.
- D) In accordance with the Contract to repair, maintain, and guarantee all work performed thereunder until accepted by the Chief Engineer.

The undersigned declares that it is the only entity or party interested in the Proposal as principal and that its officers, employees, subsidiaries, or parent corporations [check appropriate box below]:

have not in any way participated in any activities in restraint of trade or beer
debarred with relation to public contracts either in the State of Louisiana or any other state
of the United States (US) during the five-year period immediately preceding this Proposa
or either directly or indirectly entered into any agreement, participated in any collusion, or

# **Louisiana Department of Transportation and Development**

	e taken any action in restra or Contract.	aint of free competitive bio	dding in connection with this
either in immedia competit they are and attac	the State of Louisiana or tely preceding this Proposion in connection with this a responsible Proposer entity	any other state of the US osal or entered into co s Proposal or this Contract tled to the award of a cont	th relation to public contracts during the five-year period llusion or restraint of free et and are of the opinion that ract involving public moneys of free trade, restraint of free
on file at each (Affirmative Ac action program ( ) participated required by Exe ) filed with the	establishment affirmative tion Programs) () or are number 41 CFR Part 60-2 (At in a previous contract or secutive Orders 11246; 1092; de Joint Reporting Commit	re action programs pursuot subject to the requirement of the program of the subject to the subcontract subject to the point of the subcontract subject to the point of the subcontract subject to the point of the po	e: (i) have developed and have uant to 41 CFR Part 60-2 ents to develop an affirmative as) (); (ii) have ( ) have not equal opportunity clause, as l; and (iii) have ( ) have not (ant Secretary, or the Equal under the applicable filing
The Proposer ac	knowledges receipt of the	following Addenda to the	Request for Proposals:
Number	Date	Number	Date
resulting from a with this Propos overcharges are to assign any an such overcharge the LA DOTD p	antitrust violations as to go sal are hereby assigned to the passed on to the state. The d all such claims for overce s are passed on to the state, prior to the commencement	oods, services, and mater the State of Louisiana but undersigned further agrees harges to the State of Lou by executing an assignment of work by a Subcontract	ed may have for overcharges ials purchased in connection t only to the extent that such is to require its Subcontractors hisiana, but only to the extent ent on a form obtainable from itor. The undersigned retains is not passed on to the State of
_	-		of at least five percent of the ment of Transportation and
Organization: _			
By:			

# Louisiana Department of Transportation and Development

STATE OF)	
PARISH OF) ss	
SUBSCRIBED AND SWORN TO ME ON THIS: DAY OF	
NOTARY PUBLIC	
My Commission Expires:	

# **NON-COLLUSION FORM**

# STATE PROJECT NO. H.013897 FEDERAL PROJECT NO. H013897 EAST BATON ROUGE PARISH

#### **AFFIDAVIT**

I hereby certif	fy that I am (the) (a) and duly authorized
representative	e of the firm of, whose address is, and
that neither I	nor the above firm I here represent has participated in any of the following activities
A)	Employed or retained for a commission, percentage, brokerage, contingent fee, or other consideration, any firm or person (other than a bona fide employee working solely for me or the above Proposer) to solicit or secure this Contract; and
B)	Agreed, as an express or implied condition for obtaining this Contract, to employ or retain the services of any firm or person in connection with carrying out the Contract; or
C)	Paid, or agreed to pay, to any firm, organization, or person (other than a bona fide employee working solely for me or the above Proposer) any fee, contribution donation, or consideration of any kind for or in connection with procuring or carrying out this Contract.
Development	e that this affidavit is furnished to the Louisiana Department of Transportation and (LA DOTD) in connection with this Contract in accordance with the provisions of vised Statues 38:2224 and is subject to applicable state and federal laws, both civil.
(Signature)	(Date)
SWOI	RN TO AND SUBSCRIBED BEFORE ME AT,
THIS	DAY OF
(SEAI	BY:(Notary Public)
	(Notary Public)

# **PROPOSAL BOND**

		, as Principal and
The condition of this obligation is such that, whereas the Principal has submitted a Proposal to the LA DOTE Contract for the construction of State Project No. H.013897/Federal Project No. H013897, the I-10 & I-12 Colle Flyover Ramp Design-Build (DB) Project, located in East Baton Rouge Parish, if the Proposal is accepted an Principal, within the specified time, enters into the Contract in writing and gives bond with Surety acceptable LA DOTD for payment and performance of said Contract, this obligation will be void; otherwise to remain in elementary descriptions.  Principal (or, if Proposer is a Joint Venture, Lead Principal Participant of the JV)  By:  Authorized Officer-Owner-Partner  Typed or Printed Name  Typed or Printed Name	Transportation and Development, (hereinafter called al proposed Lump Sum Contract Price, of which the P	Principal and surety bind themselves and their heirs, executors
Contract for the construction of State Project No. H.013897/Federal Project No. H013897, the I-10 & I-12 Colle Flyover Ramp Design-Build (DB) Project, located in East Baton Rouge Parish, if the Proposal is accepted at Principal, within the specified time, enters into the Contract in writing and gives bond with Surety acceptable LA DOTD for payment and performance of said Contract, this obligation will be void; otherwise to remain in each principal (or, if Proposer is a Joint Venture, Lead Principal Participant of the JV)  By:  Authorized Officer-Owner-Partner  Typed or Printed Name  Typed or Printed Name  Typed or Printed Name	ned and sealed this day of	
Venture, Lead Principal Participant of the JV)  By: Authorized Officer-Owner-Partner  Typed or Printed Name  By  Authorized Officer-Owner Partner  Typed or Printed Name  Typed or Printed Name	ntract for the construction of State Project No. H.013 rover Ramp Design-Build (DB) Project, located in Incipal, within the specified time, enters into the Con	3897/Federal Project No. H013897, the I-10 & I-12 College Dr East Baton Rouge Parish, if the Proposal is accepted and the ntract in writing and gives bond with Surety acceptable to the
Typed or Printed Name  Typed or Printed Name		(If a Joint Venture, Principal Participant)
Typed or Printed Name  Typed or Printed Name	:	By
	Authorized Officer-Owner-Partner	Authorized Officer-Owner Partner
Surety	Typed or Printed Name	Typed or Printed Name
	Surety	
Ву:	:	
Typed or Printed Name	Typed or Printed Name	
To receive a copy of the contract and subsequent correspondence/communication from LA DOTD, wit respect to the Proposal Bonds, the following information must be provided:		
Bonding Agency or Company Name Address	Bonding Agency or Company Name	Address
Agent or Representative Telephone/Facsimile Number	Agent or Representative	Telephone/Facsimile Number

# SINGLE POINT OF CONTACT

Proposer's Name:	
Name of Point of Contact:	
Company Affiliation:	
Address:	
Office Telephone:	
Facsimile:	
Mobile or Pager Number:	
E-mail Address:	

# **FORM CR**

#### COMMITMENT TO ASSIGN IDENTIFIED RESOURCES TO PROJECT

Proposer's Name:
Understanding the Louisiana Department of Transportation and Development's (LA DOTD) concern that the Key Personnel resources specifically represented and listed in this Proposal actually be assigned to the Contract (if awarded to this Proposer) and not also be committed to other Projects,
Signed:
Printed Name:
Title:
Date:

### FORM CRBI

# <u>CERTIFICATION REGARDING PROHIBITION OF DISCRIMINATORY BOYCOTTS</u> <u>OF ISRAEL</u>

### STATE PROJECT NO. H.013897 FEDERAL PROJECT NO. H013897

By signing the Proposal, the Proposer certifies and agrees that the following information is correct:

In preparing its Proposal, the Proposer has considered all proposals submitted from qualified, potential subcontractors and suppliers, and has not, in the solicitation, selection, or commercial treatment of any subcontractor or supplier, refused to transact or terminated business activities, or taken other actions intended to limit commercial relations, with a person or entity that is engaging in commercial transactions in Israel or Israeli-controlled territories, with the specific intent to accomplish a boycott or divestment of Israel. Proposer also has not retaliated against any person or other entity for reporting such refusal, termination, or commercially limiting actions. LA DOTD reserves the right to reject the Proposal of the Proposer if this certification is subsequently determined to be false, and to terminate any contract awarded based on such a false response.

	Signed:				
	Printed Name:				
	Title:				
	Date:				
STATE OF _		)			
PARISH OF _		) )	SS		
SUBSCRIBEI	O AND SWORM	N TO ME ON T	ΓHIS:		
DAY	Y OF				
NOTARY PU					
My Commissi	ion Expires:				

### **FORM CRCF**

#### <u>CERTIFICATION REGARDING USE OF CONTRACT FUNDS FOR LOBBYING</u>

### STATE PROJECT NO. H.013897 FEDERAL PROJECT NO. H013897 EAST BATON ROUGE PARISH

The undersigned certifies, to the best of its knowledge and belief (after due inquiry and investigation), to the following:

- 1. No Federal appropriated funds have been paid or will be paid, by or on behalf of the undersigned, to any person for influencing or attempting to influence an officer or employee of any federal agency, a member of Congress, an officer or employee of Congress, or an employee of a member of Congress in connection with the awarding of any federal contract, the making of any federal grant, the making of any federal loan, the entering into of any cooperative agreement, and the extension, continuation, renewal, amendment, or modification of any federal contract, grant, loan, or cooperative agreement; and
- 2. If any funds other than federal appropriated funds have been paid or will be paid to any person for influencing or attempting to influence an officer or employee of any federal agency, a member of Congress, an officer or employee of Congress, or an employee of a member of Congress in connection with this federal contract, grant, loan, or cooperative agreement, the undersigned shall complete and submit Standard Form-LLL, "Disclosure Form to Report Lobbying," in accordance with its instructions.

This certification is a material representation of fact upon which reliance was placed when this transaction was made or entered into. Submission of this certification is a prerequisite for making or entering into this transaction imposed by 31 U.S.C. § 1352. Any person who fails to file the required certification shall be subject to a civil penalty of not less than \$10,000 and not more than \$100,000 for each such failure.

The undersigned shall require that the language of this certification be included in all lower tier subcontracts which exceed \$100,000 and that all such recipients shall certify and disclose accordingly.

Date:		
	Signature	
	Title	

[The Proposer may duplicate or modify this form as necessary so that it accurately describes the entity making the Proposal and so that it is signed on behalf of all partners, members, or joint venturers of the Proposer and all other Principal Participants.]

### FORM DBEC

#### DISADVANTAGED BUSINESS ENTERPRISE CERTIFICATION

State Project: H.013897

Federal Project: H013897

Highway: I-10/I-12

Parish: East Baton Rouge

# DISADVANTAGED BUSINESS ENTERPRISES **REQUIREMENTS**

The following goal for participation by Disadvantaged Business Enterprises (DBE) is established for construction and services for the Project:

#### **DBE**

7%

### **Disadvantaged Business Enterprise Certification**

By signing the Proposal, the Proposer certifies that (1) the above DBE goal will be met by obtaining commitments equal to or exceeding the DBE percentage or that Proposer will provide a good faith effort to substantiate the attempt to meet the goal; and (2) if awarded the Contract, the Proposer will meet the requirements set forth in the Contract Documents, Part 2 – Design-Build (DB) Sections 100s, DB Section 114 and Appendix 114A.

Signed:		
Printed Name:		
Title:		
·		
Date:		

Form DBEC - DBE Certification

# **FORM DU**

#### **DESIGN UNIT DESCRIPTIONS**

Proposer Name:
----------------

Price Center Code (from Form PCD)	Design Unit Code	Design Unit Description

# **FORM KP**

#### **KEY PERSONNEL INFORMATION**

Name of Proposer:	
-------------------	--

Position	Name	Years of Applicable Experience	Education/ Registration	Parent Firm Name	Percent of Time Dedicated to Project
Principal-in- Charge					
Design-Builder's Project Manager					
Design Manager					
Construction Manager					
<b>Quality Manager</b>					
Design Quality Manager					
Construction Quality Control Manager					
Geotechnical Task Lead					
Traffic Task Lead					
Roadway Task Lead					
Bridge Task Lead					

1 of 1

Use additional sheets when needed.

# **FORM LSI**

#### LETTER OF SUBCONTRACT INTENT

(Pr	roposer's name) intends to subcontract Work for the I-10 & I-
12 College Dr Flyover Ramp Desig	gn-Build (DB) Project to
	t) to perform the following types of Work:
The anticipated minimum value of	f the subcontract is
For the Proposer:	For the Subcontractor/Consultant:
(0.	
(Signature)	Confirmed by: (Signature)
(Printed Name)	(Printed Name)
(Timed Tunie)	(Timed Name)
(Title)	(Title)
(Date)	(Date)

# FORM NS

# NAMED SUBCONTRACTORS

Pro	ooser Name:	

Specialty/Assignment /Percentage	Subcontractor Name/ Contact	Address of Head Office	Telephone/Facsimile	For the last two Projects, list the Project Name; Owner; and Owner's Contact's Name, Telephone Number, and E-mail Address	
				Project 1	Project 2

# **FORM O**

# ONE-ON-ONE MEETING CONFIDENTIALITY AND NON-DISCLOSURE **AGREEMENT**

I,	, as the Attorney-in-Fact and designated representative of (Proposer), hereby agree to the following:		
A)	I agree, on behalf of the Proposer, that any and all Proposer representatives who participate in the one-on-one meeting process will maintain the confidentiality of all proprietary or trade secret information that the Proposer and its representatives gain access to as a result of their participation in one-on-one meetings. Proprietary or trade secret information includes codes, patterns, formulae, designs, devices, methods, or processes;		
B)	I agree, on behalf of the Proposer, that any communications and/or records exchange during the one-on-one meetings will remain confidential until Contract execution, unless such records are proprietary or trade secret information;		
C)	I agree to waive any right, on behalf of the Proposer, to challenge the procurement for the I-10 & I-12 College Dr Flyover Ramp Design-Build (DB) Project (Project) based upon the Proposer's participation in the one-on-one meeting process. Further, if invited to participate in the one-on-one meeting process, and the Proposer opts to not participate in the one-on-one meeting process, I agree to waive any right, on behalf of the Proposer, to challenge the procurement for the Project based upon the Proposer's lack of participation in the one-on-one meeting process; and		
D)	I agree, on behalf of the Proposer, that upon notice from the LA DOTD that a request for release of information obtained or exchanged during the one-on-one meeting process has been received, the Proposer shall immediately defend any action seeking release of the records it believes to be proprietary or trade secret information and indemnify, defend, and hold harmless the LA DOTD and the State of Louisiana and its agents and employees from any judgments awarded against the LA DOTD and its agents and employees in favor of the party requesting the records, including any and all costs connected with that defense. This indemnification survives the LA DOTD's cancellation or termination of this procurement or award and subsequent execution of a Contract. In submitting a Proposal, the Proposer agrees that this indemnification and duty to defend survives as long as the confidential business information is in possession of the State.		
	Confidentiality and Non-Disclosure Agreement is subject to the laws of the State of ana and applicable rules and regulations.		
Signed	d: Date:		

# PRICE CENTER 1 - PRELIMINARIES AND GENERAL REQUIREMENTS

Activity Code <sup>1</sup>	Activity <sup>2</sup>	Lump Sum Price (Enter Lump Sum Price for Each Activity)
	Payment, Performance, and Retainage Bonds	
	Insurance and Insurance Certificates	
	Project Mobilization	
	Permits and Regulatory Approvals (non-environmental)	
	Environmental Compliance (plans, permits, approvals, reports, records, and monitoring)	
	Project Management	
	Quality Plan and Updates	
	Project Quality Management	
	Safety Plan and Safety Administration	
	Liaison and Coordination with Local Authorities and Agencies	
	On-Site Security, Communications, and Project Identification Signing	
	Design-Builder's Temporary Facilities (provide, erect, service, and maintain)	
	Design-Builder-Provided Facilities and Equipment for the Louisiana Department of Transportation and Development	
	Removal of Temporary and Design-Builder-Provided Facilities and Site Clean-up/Restoration	
	Construction Staking	
	Public Information Activities during Contract	

Use codes from Baseline Progress Schedule P3 or P6 Program.
 Other activities may be added by Proposer.

# **Louisiana Department of Transportation and Development**

Activity Code <sup>1</sup>	Activity <sup>2</sup>	Lump Sum Price (Enter Lump Sum Price for Each Activity)
	Right-of-Way Acquisition Activities	
	Warranty or Guarantee	
	Price Center Value <sup>3</sup> (Sum of the Lump Sum Prices for each activity)	

<sup>&</sup>lt;sup>3</sup> Enter sum for the column. Enter amount on Form SP.

#### PRICE CENTER 2 - PROJECT-WIDE ENGINEERING AND DESIGN ACTIVITIES

Activity Code <sup>1</sup>	Activity <sup>2</sup>	Lump Sum Price (Enter Lump Sum Price for each activity)
	Design of Temporary and Permanent Works through Final Design (including, design reports, design drawings, and Project Specifications)	
	Geotechnical Investigations	
	Other Preliminary Engineering, such as Preliminary Surveys	
	Design Support during Construction	
	As-Built Drawings, Manuals, and Reports	
	Activities of the Design Quality Manager and Staff (Design QC)	
	Price Center Value <sup>3</sup> (Sum of lump sum prices for each activity)	

<sup>&</sup>lt;sup>1</sup> From activities on Baseline Progress Schedule P3 or P6 Program. <sup>2</sup> Other activities may be added by Proposer.

<sup>&</sup>lt;sup>3</sup> Enter sum on Form SP.

#### PRICE CENTER 3 - PROJECT-WIDE MAINTENANCE OF TRAFFIC

Activity Code <sup>1</sup>	Activity <sup>2</sup>	Lump Sum Price (Enter Lump Sum Price for each activity)
	Maintenance of Traffic Plan and Updates	
	Maintenance of Traffic Implementation and Operations	
	Traffic Control Plan(s) and Updates	
	Price Center Value (Sum of lump sum prices for each activity) <sup>3</sup>	

 <sup>&</sup>lt;sup>1</sup> From activities on Baseline Progress Schedule P3 or P6 Program.
 <sup>2</sup> Other activities may be added by Proposer.
 <sup>3</sup> Enter sum on Form SP.

# PRICE CENTER 4 -PROJECT-WIDE ENVIRONMENTAL MITIGATION AND COMPLIANCE

Activity Code <sup>1</sup>	Activity <sup>2</sup>	Lump Sum Price (Enter Lump Sum Price for each activity)
	Environmental Investigations and Documentation	
	Environmental Mitigation Measures and Plans	
	SPDES Preparation	
	SPDES Implementation	
	Vibration Monitoring (if required)	
	Modification of LA DOTD Provided Environmental Permits	
	Price Center Value <sup>3</sup> (Sum of prices for each activity)	

<sup>&</sup>lt;sup>1</sup> From activities on Baseline Progress Schedule P3 or P6 Program. <sup>2</sup> Other activities may be added by Proposer.

<sup>&</sup>lt;sup>3</sup> Enter sum on Form SP.

# PRICE CENTER 5 – **PROJECT-WIDE**

# HAZARDOUS AND CONTAMINATED SUBSTANCES REMEDIATION ACTIVITIES

Activity	Activity <sup>2</sup>	Lump
Code <sup>1</sup>		Sum Price
		(Enter
		Lump Sum
		Price for
		each
		activity)
	Environmental Design and Monitoring of Construction Zone	
	D. J. Conton Value 3	
	Price Center Value <sup>3</sup>	
	(Sum of prices for each activity)	

<sup>&</sup>lt;sup>1</sup> From activities on Baseline Progress Schedule P3 or P6 Program. <sup>2</sup> Other activities may be added by Proposer.

<sup>&</sup>lt;sup>3</sup> Enter sum on Form SP.

# PRICE CENTER DESCRIPTIONS

Project Section	Project Work Breakdown Structure Code	Price Center Code	Price Center Title	Price Center Descriptions
A			Project-Wide Activities	
			PC1 Preliminaries and General Requirements	See Form PC1
			PC2 Project-Wide Engineering and Design Activities	See Form PC2
			PC3 Project-Wide Maintenance of Traffic	See Form PC3
			PC4 Project-Wide Environmental Mitigation and Compliance	See Form PC4
			PC5 Project-Wide Hazardous and Contaminated Substances Remediation Activities	See Form PC5
В			Visual Screening Wall Design and Construction	

Project Section	Project Work Breakdown Structure Code	Price Center Code	Price Center Title	Price Center Descriptions
C				
D				

[Note: Add design and construction Price Centers for Section B. Add construction Price Centers for Sections C thru \_\_\_. Add additional Sections as required.]

#### SCHEDULE OF PROGRESS CHECKPOINTS

Price Center Code	Progress Checkpoint Code	Progress Checkpoint Title	Month after Notice to Proceed Scheduled to be Complete	Description of Work Programmed to be Accomplished Within the Progress Checkpoint

Add additional sheets as required.

# **FORM PP**

# LUMP SUM PRICE PROPOSAL COVER SHEET

Proposer's 1	Name: _			
_		-	submitted in response to the R Addenda, and includes the fo	<b>A</b> • • • • • • • • • • • • • • • • • • •
Section 1: Section 2:	•	Schedule of Price and pr Forms PC1 Proposal Pe Form LSI, I Form PCD, Proposed Ba	EPrices (Form SP), including to roposed days for the Project; through PC5; priodic Payment Schedule (For Letter of Subcontract Intent; Price Center Descriptions; aseline Progress Schedule; and Schedule of Progress Checkpo	he proposed Lump Sum Contract m PPS-P);
Section 3:		Proposal Bo	and	
Signed by P	arties s	igning Form		
(Signatures)			(Representing)	(Dates)

# **FORM PPS-P**

#### PROPOSAL PERIODIC PAYMENT SCHEDULE

Month After Notice to Proceed (3)	Total Proposal Price <sup>(1)</sup>	Planned Cumulative Payment <sup>(2)</sup>
1		
2		
3		
4		
5		
6		
7		
8		
9		
10		
11		
12		
13		
14		
15		
16		
17		
18		
19		
20		
21		
22		
23		
24		

- 1. Enter proposed Lump Sum Contract Price from Form SP.
- 2. Enter planned cumulative payment for each month between Notice to Proceed and Final Acceptance date.

1 of 1

3. Add months to table to reflect duration of Contract.

# FORM Q

#### Questions

This form must be used for the submission of questions pertaining to the Request for Proposals (RFP) for the I-10 & I-12 College Dr Flyover Ramp Design-Build (DB) Project. This form must be submitted to the Project Manager, Louisiana Department of Transportation and Development (LA DOTD), at the addresses specified in Section 2.2.1 of the RFP.

Section	Comment	LA DOTD Response

# **FORM SP**

# **SCHEDULE OF PRICES**

Price Center Code <sup>(1)</sup>	Price Center Title/Component Identification <sup>(1)</sup>	Price Center Value <sup>(2)</sup>
PROJECT S	SECTION A (Project-Wide Activities)	
	PC1 Preliminaries and General Requirements. See Form PC1.	
	PC2 Project-Wide Engineering and Design Activities. <i>See</i> Form PC2.	
	PC3 Project-Wide Maintenance of Traffic. See Form PC3.	
	PC4 Project-Wide Environmental Mitigation and Compliance. <i>See</i> Form PC4.	
	PC5 Project-Wide Hazardous and Contaminated Substances Remediation Activities. <i>See</i> Form PC5.	
PROJECT S	SECTION B (Visual Screening Wall Design and Construction	)
PROJECT S	SECTION C	

	Price Center Code <sup>(1)</sup>	Price Center Title/Component Identification <sup>(1)</sup>	Price Center Value <sup>(2)</sup>
--	--	--	--------------------------------------

#### PROJECT SECTION D

#### **TOTALS**

TOTAL PROJECT PROPOSED LUMP SUM CONTRACT PRICE (3)	
Words:	
NUMBER OF DAYS FROM NOTICE TO PROCEED TO FINAL ACCEPTANCE FOR THE PROJECT <sup>(4)</sup>	

### **Instructions:**

- 1) Enter Price Center codes and titles for each Price Center, to match Form PCD. The current Price Center and activity codes, excluding those shown in Section A, are examples and may be changed at the Proposer's discretion and in accordance with the requirements contained in Contract Documents, Design-Build Sections 100s, DB Section 109.
- 2) Enter the Price Center Value.
- 3) Enter the sum of the PCVs to total the Project proposed Lump Sum Contract Price.
- 4) The total number of calendar days must not exceed <del>730</del> calendar days.

Addendum #7

# STATE OF LOUISIANA

# I-10 & I-12 COLLEGE DR FLYOVER RAMP DESIGN-BUILD PROJECT

EAST BATON ROUGE PARISH

STATE PROJECT NO. H.013897 FEDERAL PROJECT NO. H013897

# **REQUEST FOR PROPOSALS**

February 11, 2020 CONFORMED COPY

**CONTRACT DOCUMENTS** 

PART 1 – DESIGN-BUILD AGREEMENT







#### **DESIGN-BUILD AGREEMENT**

This Design-Build (DB) Agreement is made and executed in five originals between the Louisiana Department of Transportation and Development acting through its Secretary, hereafter designated as the "LA DOTD," and **[insert name of the successful Proposer]**, hereafter designated as the "Design-Builder."

The LA DOTD did advertise for, receive, and accept a Proposal from the Design-Builder for work on an LA DOTD DB project identified as State Project No. H.013897.

The Design-Builder's submission is evidenced by a copy of the Proposal incorporated herein as part of the Contract Documents defined hereafter.

In consideration of the agreements herein contained, to be performed by the parties hereto and of the payments hereafter agreed to be made, it is mutually agreed by both parties that:

#### 1.0 CONTRACT DOCUMENTS

The Contract consists of the "Contract Documents" including, but not limited to, the following:

- A) Part 1 Design-Build Agreement (this instrument);
- B) Appendix A Project Scope, to this Design-Build Agreement;
- C) Payment, Performance, and Retainage Bond Form and/or Retainage Agreement;
- D) Part 2 Design-Build Sections 100s, including appendices;
- E) Part 3 Design Requirements and Performance Specifications, including appendices;
- F) Part 4 Request for Proposals Plans, including appendices;
- G) Part 5 Engineering Data, including all documents listed as included in the Engineering Data; and
- H) Part 6 Design-Builder's Proposal.

For these purposes, all of the provisions contained in the listed Contract Documents are attached and incorporated herein by reference with the same force and effect as though said Contract Documents were herein set out in full.

#### 2.0 INTENT OF CONTRACT

The Design-Builder agrees to the terms and requirements for the intent of the Contract to provide all Materials, Equipment, and labor and perform the Work required, as broadly described in Appendix A – Project Scope to this DB Agreement and as specifically defined in Parts 2 through 6 of the Contract Documents, to complete the I-10 & I-12 College Flyover Ramp DB Project (Project) in a thorough and workmanlike manner to the satisfaction of the appropriate officials of the LA DOTD.

#### 3.0 LUMP SUM CONTRACT PRICE

The total Lump Sum Contract Price for this Project is \$[insert the total contract amount]. The Design-Builder agrees to accept and the LA DOTD agrees to pay for the Work in lawful money of the United States (US) in a timely manner as set forth in the Contract.

#### 4.0 CONTRACT TIME

The entire Contract must be completed in all details and ready for final acceptance by **[insert the final acceptance date]** (within **[insert the number of days from Form SP]** calendar days).

Performance of Work on this Contract must begin on the date stipulated in the Notice to Proceed (NTP) and must be completed within the time specified in the Contract Documents, subject to such extensions as may be authorized.

#### 5.0 ALTERATION OF CONTRACT

The Design-Builder agrees to the terms and requirements for alteration of the Contract, as such are contained in Part 2 – DB Sections 100s.

#### 6.0 STIPULATED DAMAGES

The Design-Builder agrees to the assessment of stipulated damages as provided in the Contract Documents at Part 2 – DB Sections 100s, DB Section 108-8.

#### 7.0 DAMAGE CLAIMS

The Design-Builder acknowledges that it has reviewed and understands the Contract and specifically agrees to be bound by the terms and conditions thereof.

#### 8.0 JOINT EFFORT

This Contract will be deemed for all purposes prepared by the joint efforts of the parties hereto and will not be construed against one party or the other as a result of the preparation, drafting, submittal, or other event of negotiation, drafting, or execution of the DB Agreement. This Article 8.0 specifically excludes Part 6 – Design-Builder's Proposal and any additional plans, specifications, means, methods, or other documentation prepared by the Design-Builder pursuant to this Contract.

#### 9.0 ASSIGNMENT

This Contract may not be assigned by the Design-Builder, or its rights, title, or interest therein assigned, transferred, conveyed, sublet, or disposed of without the previous consent, in writing, of the LA DOTD. Any attempts to assign the Contract without the LA DOTD's written consent are null and void.

#### 10.0 SUCCESSORS AND ASSIGNS

This Contract will bind the successors, assigns, and representatives of the parties hereto.

This Contract will become effective on the date all parties hereto have signed the same.

#### 11.0 GOVERNING LAW

This Contract will be governed by the laws of the State of Louisiana, except where the federal supremacy clause requires otherwise.

**In witness whereof**, the Secretary has hereunto subscribed his name, and the same has been approved by the appropriate officials of the LA DOTD and the Design-Builder has also hereunto subscribed its name.

# **DESIGN-BUILDER** (Federal Identification Number) By: Witness Witness (Date) LOUISIANA DEPARTMENT OF **TRANSPORTATION** AND **DEVELOPMENT** By: Witness **SECRETARY** Witness (Date) Approved By: \_\_\_\_\_ (Date)

# STATE OF LOUISIANA

# I-10 & I-12 COLLEGE FLYOVER RAMP DESIGN-BUILD PROJECT

EAST BATON ROUGE PARISH

STATE PROJECT NO. H.013897 FEDERAL PROJECT NO. H013897

# **REQUEST FOR PROPOSALS**

February 11, 2020 CONFORMED COPY

**CONTRACT DOCUMENTS** 

PART 1 – DESIGN-BUILD AGREEMENT

APPENDIX A - PROJECT SCOPE







### **TABLE OF CONTENTS**

1.0	INTRODUCTION	1
2.0	PROJECT CONFIGURATION	
	2.1 Decided Limits	1
	<ul><li>2.1 Project Limits</li><li>2.2 Project-Wide Requirements</li></ul>	1
3.0	PROJECT IMPROVEMENTS	22
4.0	ASSOCIATED WORK	
5.0	BASIC PROJECT CONFIGURATION	
	5.1 Standard for Determining Materiality of Change in Basic Project Con-	
6.0	PROJECT SPECIAL PROVISIONS	
	6.1 Right-of-Way Acquisition	6€
	6.2 Visual Screening Wall Design and Construction	77
	6.3 Interchange Modification Report	77
	6.3.1 Due Diligence Required	77
	6.3.2 Schedule Delay Allocation	77
	6.3.3 Delay Compensation	88

#### 1.0 INTRODUCTION

This Part 1 – Design-Build (DB) Agreement, Appendix A - Project Scope, to the Contract provides a summary description of the physical components of the I-10 & I-12 College Dr Flyover Ramp Design-Build Project (Project) that the Design-Builder shall design, construct, and/or install and the associated management, control, monitoring, compliance, and professional services and other elements of the Work.

The Design-Builder shall not rely solely on the description contained in this Appendix A – Project Scope to identify all Project components to be designed, constructed, and/or installed. The Design-Builder shall determine the full scope of the Project through thorough examination of the Contract Documents, the Project Site, and as may be reasonably inferred from such examination.

The Design-Builder shall design, furnish, construct, repair, and/or install all components of the Project meeting the requirements of the Contract Documents, including without limitation Part 3 – Design Requirements and Performance Specifications, Appendix A – Performance Specifications, except where the Louisiana Department of Transportation and Development (LA DOTD) will furnish and/or install items.

#### 2.0 PROJECT CONFIGURATION

The Project includes the major components listed in this Appendix A – Project Scope.

### 2.1 Project Limits

The Project begins on I-10 West south of the I-10/I-12 interchange and extends west to the I-10 West/College Drive interchange. The Project along I-12 West begins at a point east of the I-10/I-12 interchange, continues along the ramp to I-10 East, and continues along I-12 West through the merge. The specific starting and ending points of the Project will be established by the Design-Builder based upon new ramp geometry connections to I-10 West and I-12 West.

#### 2.2 Project-Wide Requirements

The Project includes the following Work related to the improvements:

- A) New ramps consisting of roadway pavement and bridge structures. Ramp construction shall include corresponding deceleration lanes to properly diverge from the mainline roadways;
- B) New bridge structures over I-12 shall span, at a minimum, two 12 foot shoulders and two 12 foot travel lanes and provide 16.5 foot minimum vertical clearance over all travel lanes and shoulders;
- C) New bridge structures and any associated earth retaining systems for the new flyover ramp shall maintain a minimum horizontal distance of 40 feet from existing right-of-way (ROW) line to fascia. The 40 feet minimum distance shall

1

be maintained until the roadway surface elevation is 14 feet below the top of the sound barrier;

- D) Improved traffic flow from the ramp to northbound College Drive and Corporate Boulevard consistent with existing geometry and adjacent signals;
- E) A physical barrier between existing interstate mainline and the proposed westbound College Drive ramp;
- F) A structure mounted visual screening wall (VSW) on the new flyover structure;
- G) Relocation of existing sound walls in conflict with the proposed design within the existing ROW;
- H) Bridge structure rehabilitation or repair, as required;
- I) Pavement replacement as required;
- J) Upgrades to the existing lighting system;
- K) Positive pier protection for bridge columns;
- L) Drainage systems, including subsurface drainage along I-12 West from approximately STA 702+50 to STA 705+00;
- M) Design that avoids physical impact to Baton Rouge Fiber Optic Hub #2. In other areas, design that avoids any other utility conflicts where possible and utility coordination and relocation, if necessary;
- N) Provisions for Project and public safety, including emergency operations; and
- O) Preparation of an Interchange Modification Report (IMR) in accordance with the Project's Memorandum of Understanding (MOU) between the LA DOTD and the Federal Highway Administration (FHWA).

#### 3.0 PROJECT IMPROVEMENTS

The Project improvements include, but are not limited to, the following:

#### **A)** Pavement Construction

- 1) New pavement structures and subgrade layers; and
- 2) Subgrade drainage system, where necessary, to provide for the removal of subsurface water and promote long term stability of the roadway.

#### **B)** Structures

- 1) New College Drive ramp structure over existing I-12 that is geometrically compatible with existing mainline and ramp geometry;
- 2) Widening of the I-10 West structure over Ward Creek or construction of a new structure to accommodate the new College Drive exit ramp;
- Rehabilitation and preservation of the I-10 West over Ward Creek bridge (Recall Number 052770). Minimum work shall include the following:
  - a) Cleaning and painting of all existing structural metalwork;
  - b) Removal and replacement of existing deck joints and joint seals; and
  - c) Structure preservation work;
- 4) Rehabilitation and preservation of the I-10 West over I-12 East bridge (Recall Number 611950). Minimum work shall include the following:
  - a) Cleaning and painting of all existing structural metalwork;
  - b) Resealing existing joints;
  - c) Hydrodemolition and latex modified concrete overlay of bridge deck and of approach slabs; and
  - d) Structure preservation work;
- 5) Rehabilitation and preservation of the I-12 West to I-10 East bridge (Recall No. 612090). Minimum work shall include the following
  - a) Cleaning and painting of all existing structural metalwork; and
  - b) Structure preservation work; and
- 6) Rehabilitation of existing drainage structures and extension of drainage structures as required.

#### C) Roadway

Design and construction of interstate main lines and College Drive exit ramps.

#### **D)** Permanent Traffic Control

- 1) Installation of permanent signalization, signage, and pavement markings as required by traffic volumes and traffic flow; and
- 2) Removal or replacement, as necessary, of any existing signs outside of the Project limits in conflict with the Design-Builder's design plan.

#### E) Aesthetics

Design of aesthetically consistent features within the Project limits;

#### 4.0 ASSOCIATED WORK

The Design-Builder shall, in association with the design and construction of the physical components of the Project, perform the following elements of Work:

- A) Design and construction management;
- B) Coordination with Project Stakeholders and other contractors adjacent to the Work;
- C) Design Quality Control (QC) and design review;
- D) Construction QC;
- E) Quality Assurance;
- F) Environmental mitigation and compliance monitoring;
- G) Any additional environmental investigations and monitoring associated with or resulting from the Design-Builder's actions;
- H) Maintenance of traffic and access to property (both temporary and permanent);
- I) Project safety and security;
- J) Any necessary Preliminary Engineering (such as surveys, Subsurface Utility Engineering, traffic data, bridge inspections, and geotechnical investigations) not provided by the LA DOTD;
- K) Any necessary harmful and hazardous materials remediation (design and construction);
- L) Drainage and erosion control;
- M) Installation of signalization, signage, guardrail, and pavement markings;

- N) Demolition and construction waste disposal and handling;
- O) Required legal clearances, licenses, construction easements, and permits for the Design- Builder's Work, Work sites, and storage areas on-site or off-site;
- P) Any necessary ancillary Work, such as, access roads, driveways, temporary and permanent fencing, relocation of drainage, Work sites, and temporary Work;
- Q) Location, acquisition, permits, and transportation for Material;
- R) All survey work necessary to produce final plans;
- S) Coordination of all ROW acquisition and relocation services, in accordance with Section 6.0, if applicable;
- T) Coordination of the relocation of any utilities, intelligent transportation systems (ITS), and municipal drainage facilities and the design and relocation of any utilities and ITS;
- U) Maintenance of the Project during the Contract period;
- V) Site clearance;
- W) Co-located project and field offices, complete and operational; and
- X) Any other activities, functions or elements necessary to the successful completion of the Project.

#### 5.0 BASIC PROJECT CONFIGURATION

The Basic Project Configuration shall consist of the following:

- A) The horizontal and vertical alignments;
- B) Number of interchanges;
- C) Number of bridges;
- D) Number of lanes and ramps (including tapers, transitions, and intersections);
- E) The general location and length of the limits of the Project;
- F) The minimum vertical and horizontal clearances;
- G) The Right-of-Way limits; and
- H) Control of access limits.

### 5.1 Standard for Determining Materiality of Change in Basic Project Configuration

The following are the standards for determining materiality of Basic Project Configuration changes:

- A) Any change to the Project that affects the Project ROW limits or the minimum vertical and/or horizontal clearances:
- B) A change in termini, as proposed by the Design-Builder, of the Project (either or both) by more than one hundred feet longitudinally; and/or
- C) Any change in Section 5.0(A) through (H) requiring a change in the environmental documents or permits secured from the United States (US) Army Corps of Engineers (COE).

See Contract Documents, Part 2 – DB Sections 100s, DB Section 104.

#### 6.0 PROJECT SPECIAL PROVISIONS

### 6.1 Right-of-Way Acquisition

The Design-Builder shall provide ROW acquisition services under this Contract for property identified to be necessary for the Project as determined by final design.

The Design-Builder shall conduct ROW acquisition services up to and until expropriation of property, including, but not limited to, those activities identified in Part 3 - Design Requirements and Performance Specifications, Appendix A – Performance Specifications, ROW Acquisition Performance Specification. All activities conducted by the Design-Builder under this Contract must be performed in accordance with the Uniform Relocation Assistance and Real Property Acquisition Policies Act of 1970, as amended (42 USC Chapter 61) and with 23 Code of Federal Regulations Part 710, specifically 23 C.F.R. § 710.313 ("Design-Build Projects").

In the event of any conflict between the provisions of this Section 6.1; the provisions of Part 3 - Design Requirements and Performance Specifications, Appendix A - Performance Specifications, ROW Acquisition Performance Specification; and Part 2 - DB Sections 100s, DB Section 107-20, the following order of precedence shall occur:

- A) This Section 6.1;
- B) The ROW Acquisition Performance Specification; and
- C) DB Section 107-20 (including DB Sections 107-20.1, 107-20.2 and 107-20.3).

### 6.2 Visual Screening Wall Design and Construction

Delete paragraph (B) of DB Section 109-1.1.1 and replace with the following:

(B) Use Section B for Price Centers related only to Visual Screening Wall Design and Construction. Use Sections "C," "D," and so on for all other construction Sections and construction PCs. Price Center numbering for Sections subsequent to Section "A" must always begin with PC 6. For example, Section "B" will begin with PC 6, as will Sections "C" and beyond. Thus, there will be only one each of PCs 1 through 5 for the Project. However, there may be multiple PCs 6 and above for the Project. For clarity, each PC 6 and above must be identified by Section and PC number (i.e., Price Center B-6 for Section "B," PC 6, and so on);

#### **6.3** Interchange Modification Report

The Design-Builder shall undertake the design and construction of the Project in accordance with the Contract Documents, including all approved or conditionally approved Alternative Technical Concepts ("ATC") incorporated into the Design-Builder's Proposal at Part 6 – Design-Builder's Proposal. The Design-Builder shall be solely responsible for all costs and the schedule related to the design and construction of the Project, except that the Design-Builder and LA DOTD shall allocate the risk of schedule delays in excess of the Contract time set forth in Section 4.0 of Part 1 – Design-Build Agreement related to the development of the Interchange Modification Report ("IMR") and approval thereof by the Federal Highway Administration ("FHWA") as identified in the risk allocation set forth in Section 6.3.2.

#### **6.3.1 Due Diligence Required**

In order to be eligible for the risk allocation set forth in Section 6.3.2, the Design-Builder shall demonstrate due diligence, in the sole discretion of the LA DOTD, in efforts to obtain IMR approval from the FHWA. Due diligence includes, but is in no way limited to, the Design-Builder's participation in a meeting with the LA DOTD and FHWA Louisiana Division Office within seven calendar days of Notice to Proceed ("NTP") to discuss the Design-Builder's interchange configuration. In order to avail itself of Section 6.3.2, after the meeting between the Design-Builder, the LA DOTD, and the FHWA Louisiana Division Office, the Design-Builder shall within 120 calendar days develop the IMR and submit the IMR in final format to the LA DOTD for review and submission to the FHWA. The 120 calendar day period to develop the IMR shall be inclusive of all required review times as set forth in the "Memorandum of Understanding: Interchange Modification Report –Directional Ramp from I-10 WB to College Drive East Baton Rouge Parish, LA" included in Part 5 – Engineering Data.

#### **6.3.2** Schedule Delay Allocation

In the event that the development and approval of the IMR is delayed by the FHWA, and if the LA DOTD determines in its sole discretion that the Design-Builder has conducted due diligence, and if the delay in development and approval of the IMR affects the ability of the Design-Builder to meet the Contract time set forth in Section 4.0 of Part 1 – Design-Build Agreement, any associated

delay in the development and approval of the IMR beyond the 120 calendar days set forth in Section 6.3.1 shall be 100% allocated to the LA DOTD.

The Design-Builder shall not be entitled to seek, nor shall the Design-Builder be entitled to charge against the schedule risk allocation established under this Section 6.3.2, any schedule delays that could have been avoided by the exercise of reasonable efforts to mitigate and reduce such delays, in the sole discretion of the LA DOTD, including performance of any work that would not require an IMR as a standalone project and that does not conflict with or change the existing traffic conditions as set forth in the "Memorandum of Understanding: Interchange Modification Report –Directional Ramp from I-10 WB to College Drive East Baton Rouge Parish, LA" included in Part 5 – Engineering Data.

#### **6.3.3 Delay Compensation**

For the avoidance of doubt, the LA DOTD will provide no additional compensation to the Design-Builder for any delays attributed to the development and approval of the IMR, including, but not limited to, direct costs or indirect costs, such as overhead.

# STATE OF LOUISIANA

# I-10 & I-12 COLLEGE DR FLYOVER RAMP DESIGN-BUILD PROJECT

EAST BATON ROUGE PARISH

STATE PROJECT NO. H.013897 FEDERAL PROJECT NO. H013897

# **REQUEST FOR PROPOSALS**

February 11, 2020 CONFORMED COPY

**CONTRACT DOCUMENTS** 

PART 2 – DESIGN-BUILD SECTIONS 100S







TABLE OF CONTENTS		
DB SECTION 101	ACRONYMS AND ABBREVIATIONS AND DEFINITIONS	
DB SECTION 102	REQUIREMENTS AND CONDITIONS	
DB SECTION 103	PARTNERING, BONDS, AND NOTICE TO PROCEED APPENDIX 103A – PAYMENT, PERFORMANCE, AND RETAINAGE BONDS FORM	
DB SECTION 104	SCOPE OF WORK	
DB SECTION 105	CONTROL OF THE WORK	
DB SECTION 106	CONTROL OF MATERIALS	
DB SECTION 107	LEGAL RELATIONS AND RESPONSIBILITY TO THE PUBLIC  APPENDIX 107A – FEDERAL AVIATION NOTICE OF PROPOSED CONSTRUCTION OR ALTERATION	
DB SECTION 108	PROSECUTION AND PROGRESS  APPENDIX 108A – FORMS  APPENDIX 108B – BASELINE PROGRESS SCHEDULE  APPENDIX 108C – KEY PERSONNEL  QUALIFICATIONS AND REQUIREMENTS	
DB SECTION 109	LUMP SUM PRICE, PROGRESS, AND PAYMENT APPENDIX 109A – FORMS	
DB SECTION 110	[PLACEHOLDER]	
DB SECTION 111	DESIGN MANAGEMENT AND DESIGN QUALITY CONTROL APPENDIX 111A – FORMS	
DB SECTION 112	CONSTRUCTION QUALITY CONTROL AND QUALITY ASSURANCE	
DB SECTION 113	DESIGN-BUILDER'S QUALITY PLAN	

FEDERAL REQUIREMENTS

APPENDIX

APPENDIX 114A – FEDERAL REQUIREMENTS

DB SECTION 114

DB SECTION 115

PROJECT CLOSEOUT

# STATE OF LOUISIANA

# I-10 & I-12 COLLEGE DR FLYOVER RAMP DESIGN-BUILD PROJECT

EAST BATON ROUGE PARISH

STATE PROJECT NO. H.013897 FEDERAL PROJECT NO. H013897

# REQUEST FOR PROPOSALS

February 11, 2020 CONFORMED COPY

**CONTRACT DOCUMENTS** 

# **DB SECTION 101 – ACRONYMS AND ABBREVIATIONS AND DEFINITIONS**







#### **DB SECTION 101**

#### ACRONYMS AND ABBREVIATIONS AND DEFINITIONS

#### DB 101-1 REFERENCES

Section, subsection, and subpart titles and headings provide reference only, not interpretation.

Unless specified by year or date, cited publications refer to the most recent issue, including interim publications, in effect on the Proposal due date.

Wherever in these Contract Documents the following terms, abbreviations, or symbols are used, the intent and meaning must be interpreted as follows in this Design-Build (DB) Section 101.

#### DB 101-2 ACRONYMS AND ABBREVIATIONS

Wherever the following abbreviations or acronyms are used in these Contract Documents, they are to be interpreted as follows.

AA	Aluminum Association
AAN	American Association of Nurserymen
AAP	AASHTO Accreditation Program
AAR	Association of American Railroads
AASHTO	American Association of State Highway and Transportation Officials
ACI	American Concrete Institute
AGC	Associated General Contractors of America
AGMA	American Gear Manufacturers Association
AIA	American Institute of Architects
AISC	American Institute of Steel Construction
AISI	American Iron and Steel Institute
AML	Approved Materials List
AMRL	AASHTO Materials Reference Laboratory
ANSI	American National Standards Institute, Inc.
AOVM	Assistant Owner Verification Manager
API	American Petroleum Institute
ARA	American Railway Association
AREA	American Railway Engineering Association
ASCE	American Society of Civil Engineers
ASLA	American Society of Landscape Architects
ASTM	American Society for Testing and Materials
AWG	American Wire Gauge
AWPA	American Wood-Preservers Association
AWS	American Welding Society
AWWA	American Water Works Association

CCRL Concrete and Cement Reference Laboratory

CD-ROM Compact Disc – Read Only Memory

CERCLA Comprehensive Environmental Response, Compensation and Liability Act

CGL Commercial General Liability

CPM Critical Path Method

CQCF Construction Quality Control Firm
CQAP Construction Quality Assurance Program
CQCM Construction Quality Control Manager
CQMP Construction Quality Management Plan

CSL Contract Submittal List

DB Design-Build

DBE Disadvantaged Business Enterprise

EDSM The Louisiana Department of Transportation and Development's

Engineering Directives and Standards Manual

EMT Emergency Medical Technician

FAA Federal Aviation Administration, United States Department of

Transportation

FHWA Federal Highway Administration, United States Department of

Transportation

FONSI Finding of No Significant Impact

FSS Federal Specifications and Standards, General Services Administration

IA Independent Assurance

ICC Interstate Commerce Commission

IMSA International Municipal Signal Association IPCEA Insulated Power Cable Engineers Association

ISO International Standards Organization ITE Institute of Transportation Engineers

ITP Instructions to Proposers

JV Joint Venture

LA DOTD Louisiana Department of Transportation and Development

LLC Limited Liability Company

LOI Letter of Interest

MIL Military Specifications

MUTCD Manual of Uniform Traffic Control Devices

N/A Not Applicable

NCHRP National Cooperative Highway Research Program

NCR Non-Conformance Report NEC National Electrical Code

NEMA National Electrical Manufacturers Association

NEPA National Environmental Policy Act NFPA National Fire Protection Association

NOI Notice of Intent NTP Notice to Proceed

OSHA Occupational Safety and Health Administration, United State Department

of Labor

OV	Owner Verification
OVF	Owner Verification Firm
OVTIP	Owner Verification Testing and Inspection Plan
PC	Price Center

PCP Progress Check Point
PCV Price Center Value
PE Preliminary Engineering

PPS-C Contract Periodic Payment Schedule PPS-P Proposal Periodic Payment Schedule

QC Quality Control

QPL Qualified Products List (Louisiana Department of Transportation and

Development)

RFP Request for Proposals
RFO Request for Qualifications

RMA Rubber Manufacturers Association

ROW Right-of-Way

SAE Society of Automotive Engineers SHPO State Historic Preservation Office

SI Système International d'Unités - International System of Units

SOQ Statement of Qualifications SSPC Steel Structures Painting Council

TBD To Be Determined

UL Underwriters Laboratories, Inc.

US United States
USC United States Code

USDA United States Department of Agriculture USDOL United States Department of Labor

US DOT United States Department of Transportation

UST Underground Storage Tank

VE Value Engineering

WBS Work Breakdown Structure

#### **DB 101-3 DEFINITIONS**

When the following capitalized words or expressions are used in the Contract Documents, they are to be defined as follows:

Acceptance Decision - The Louisiana Department of Transportation and Development's (LA DOTD) responsibility for the acceptance of the Work and materials in order to ensure Contract compliance and make progress payments. All acceptance activities shall be carried out by LA DOTD, or its designated representative, independent of the Design-Builder; however, this does not preclude the inclusion of the Design-Builder's Construction Quality Control Firm's (CQCF) QC testing data in the acceptance decision, provided that the data is validated by the LA DOTD's Owner Verification Firm (OVF).

**Acceptance Program** - All factors that comprise the LA DOTD Construction Quality Assurance Program (CQAP) to determine quality of the product as specified in the Contract requirements. These factors include the Design-Builder's sampling, testing and inspection and the LA DOTD's Verification Testing and inspection.

**Addenda/Addendum -** Supplemental additions, deletions, and modifications to the provisions of the Request for Proposals (RFP) after the release date of the RFP.

**Administrative Plans -** Those Plans that contain general Project or Plan information, such as, cover sheets, index sheets, and similar non-technical information.

**Advertisement -** The public announcement in the form of the Notice of Intent (NOI) inviting prospective Proposers to obtain a Request for Qualifications (RFQ) and submit a Letter of Interest (LOI). The Advertisement included a brief description of the Work proposed to be the subject of the procurement with an announcement where the RFQ may be obtained, the terms and conditions under which LOIs will be received, and such other matters as the LA DOTD deemed advisable to include therein. The Advertisement for this Project was published on July 11, 2019.

#### **Affiliate -** Any of the following:

- A) A Person which directly or indirectly, through one or more intermediaries, controls, is controlled by, or is under common control with the following:
  - 1) The Proposer; or
  - 2) Any other Principal Participant.
- B) An Affiliate may also be any Person for which ten percent or more of the equity interest in such Person is held directly or indirectly, beneficially or of record, by the following:
  - 1) The Proposer; or
  - 2) Any Principal Participant; or
  - 3) Any Affiliate of the Proposer under part (A) of this definition.

For purposes of this definition, the term "control" means the possession, directly or indirectly, of the power to cause the direction of the management of a Person, whether through voting securities, by contract, by family relationship, or otherwise.

**Amendment -** A formal alteration by addition, deletion, or modification of the terms of the executed Contract. Amendment is an umbrella term and includes Plan Changes, Change Orders, or Supplemental Agreements.

**Approval -** The LA DOTD's written statement indicating that the subject Work complies with Contract requirements. Approvals will only be given for those submittals, activities, or Work specifically identified for "Approval" or "approval" in the Contract Documents. *See also* DB Section 105-10.

**As-Built Plans -** Final Plans reflecting the Work as actually performed under the Contract.

**Award -** The decision of the LA DOTD to accept a responsive Proposal from a responsible Proposer for the Work identified in the RFP, subject to the execution and approval of a satisfactory Contract; provision of Payment, Performance, and, if used, Retainage Bonds to secure the payment and performance thereof; provision of such insurance as is required under the Contract; and the satisfaction of such other conditions as may be specified or otherwise required by law.

**Baseline Progress Schedule -** The time-scaled, cost-loaded, and resource-loaded Critical Path network, updated from time to time in accordance with the Contract and depicting the Price Centers (PC) and subordinate activities and their respective prices (distributed over time), durations, sequences, and interrelationships that represent the Design-Builder's Work plans; the Design-Builder's Work Breakdown Structure (WBS) for designing, constructing, and completing the Project; and the total Lump Sum Contract Price, distributed over the period of the Contract.

**Basic Project Configuration -** The salient characteristics of the Project as defined and/or illustrated in the RFP, including any permitted deviations thereto contained in the Design-Builder's Proposal. Basic Project Configuration elements may include the following:

- A) The horizontal and vertical alignments;
- B) Number of intersections;
- C) Number of bridges;
- D) Number of lanes;
- E) The general location of the limits of the Project;
- F) The minimum vertical clearances; and
- G) The Right-of-Way limits.

**Basic Project Configuration Plan -** The Plan designated as such in the Contract Documents that depicts the Basic Project Configuration within the limits specified in the Contract. In general, the Basic Project Configuration Plan describes fundamental elements of the Project that must be included as part of the final design and construction to be furnished by the Design-Builder.

**Bridge** – A structure, including supports, erected over a depression or an obstruction, such as, water, highway, or railway, which has a track or passageway for carrying traffic or other moving loads and having an opening measured along the center of the roadway of more than 20 feet between undercopings of abutments, spring lines of arches, or extreme ends of openings for multiple boxes. A Bridge may include multiple pipes where the clear distance between openings is less than ½ the smaller contiguous opening.

**Bridge Length** – The greater dimension of a structure measured along the center of the roadway between backs of abutment backwalls or between ends of Bridge floor.

**Bridge Roadway Width** – The clear width of structure measured at right angles to the center of the roadway between the bottom of curbs or, if curbs are not used, between the inner faces of parapet or railing.

Calendar Day – Every Day on the calendar, beginning and ending at midnight, Central time.

**Change Order** – A general term denoting changes to the Contract. Change Order as a general term includes Plan Changes. No Change Orders are anticipated on this Project.

**Chief Engineer** – The Chief Engineer of the Louisiana Department of Transportation and Development.

**Construction Quality Assurance Program** - The overall quality program and associated activities including the LA DOTD's owner verification, the Design-Builder's CQCF's Quality Control, the Contract quality requirements, and the Design-Builder's Construction Quality Management Plan (CQMP).

Construction Quality Control Firm - An independent engineering/testing firm employed by the Design-Builder responsible for administering and managing the construction Quality Control inspection, sampling, and testing. The Construction Quality Control Firm (CQCF) and any subcontractors or subconsultants, including the testing lab, thereto must not be owned or controlled by the Design-Builder, any Principal Participant of the Design-Builder, any Affiliate of any Principal Participant, any Construction Subcontractor, the Designer, a firm associated with or subsidiary to the Designer, or any design subcontractor or subconsultant of any tier to the Design-Builder.

Construction Quality Management Plan - The Design-Builder's plan for complying with its obligations for construction QC/process control, sampling, testing, and inspection, as required by the LA DOTD CQAP for DB projects. The CQMP will be written as a stand-alone document, but will also be a part of the Design-Builder's overall Quality Plan required by the Contract Documents. The CQMP must be provided and maintained in accordance with the Contract following Consultation and Written Comment thereof by the Department's Project Manager. The CQMP will be revised throughout the project for corrections, omissions, and any other change at the discretion of the LA DOTD.

**Construction Subcontractor -** A Subcontractor (or Affiliate) retained by the Design-Builder that is involved in the actual construction of the Project.

**Constructor** - A Principal Participant or Subcontractor (or Affiliate) retained by the Design-Builder that is involved in the actual construction of the Project.

**Consultation and Written Comment -** The LA DOTD's reviews, observations, and/or inspections based solely on information submitted by the Design-Builder, as well as independent investigation or inquiry by the LA DOTD, and the LA DOTD's written responses resulting from such LA DOTD actions. *See also* DB Section 105-10.

**Contract** - The written agreement between the LA DOTD and the Design-Builder setting forth the obligations of the parties thereunder, including, but not limited to, for the performance of the prescribed Work. The Contract includes the Advertisement; Contract Documents identified in Article 1.0 of Part 1 – DB Agreement; the Design-Builder's Proposal (with the exception of the Proposal Bond); the Notice to Proceed (NTP); Payment, Performance, and Retainage Bonds; and any Supplemental Agreements, Amendments, and Change Orders that are required to complete the Work in an acceptable manner and Contract time, including authorized extensions thereof, all of which constitute one instrument.

Contract Documents – The Contract Documents include the DB Agreement, DB Sections 100s, Design Requirements and Performance Specifications, the RFP Plans, the Engineering Data, the Design-Builder's Proposal, and all provisions required by law to be inserted in the Contract whether actually inserted or not. *See also* Part 1 – DB Agreement, Article 1.0. Whenever separate publications and the LA DOTD's Standard Specifications are referenced in the Contract Documents, it is understood to mean the publications and Specifications, as amended, which are current on the Proposal due date, unless otherwise noted.

**Contract Price** – *See* Lump Sum Contract Price.

**Contract Time** – The number of working days or Calendar Days allowed for completion of the Contract, including authorized time extensions. When a calendar date of completion is shown in the Contract in lieu of a number working or Calendar Days, Work must be completed by that date, including authorized time extensions.

**Control of Access** – The condition where the right of owners or occupants of abutting land or other persons to access, light, air, or view in connection with a highway is controlled by public authority.

**Controlled Access Highway** – Any highway to or from which access is denied or controlled from or to abutting land or intersecting streets, roads, highways, alleys, or other public or private ways.

**Critical Path** - Each path shown on the Baseline Progress Schedule for which there is zero float.

**Cultural Resource -** Any prehistoric or historic period artifact, site, building, structure, material remain, or traditional use area resulting from, or associated with, human cultural activity. Historically important cultural resources are those eligible for inclusion on the National Register of Historic Places.

**Culvert** – Any drainage structure under a roadway or other facility not defined as a Bridge.

**Day -** A Calendar Day, unless otherwise defined or modified.

**Dedicated Stockpile** – A stockpile assembled for a specific project.

**Definitive Design -** The point in the design process at which the design concepts are defined and the Basic Project Configuration is finalized.

**Department** – The Department of Transportation and Development of the State of Louisiana.

**Department-Directed Changes -** Any changes in the Work as described in the Contract (including changes in the standards applicable to the Work) that the LA DOTD has directed the Design-Builder to perform, in writing, as described in the Contract.

**Department of Transportation and Development** – The Louisiana Department of Transportation and Development through its offices and officers, responsible for developing and implementing programs to assure adequate, safe, and efficient transportation and other public works facilities and services in the state in accordance with Chapter 11 of the Louisiana Revised Statutes Title 36, as amended.

**Department's Project Manager -** The engineer representing the LA DOTD and having direct supervision of the administration and execution of the Contract.

**Design Acceptance -** Written confirmation by the LA DOTD after submittal and review of the As-Built Plans that the design conforms to the Contract Documents and reflects the as-built conditions. Design Acceptance is required as part of Final Acceptance.

**Design-Build -** A project delivery methodology by which the LA DOTD contracts with a Design-Builder which is responsible for delivering the Project design and construction.

**Design-Build Team -** *See* Design-Builder.

**Design-Builder** - The entity contractually responsible for delivering the Project design and construction.

**Design-Builder's Project Manager -** The Design-Builder's on-site designated representative and single point of contact for all aspects of the Work.

**Design-Builder Quality Control --** All planned and systematic actions, including, but not limited to, inspection, sampling, and testing in order to ensure the quality of the product will perform as per Contract requirements. The Design-Builder Quality Control, through the CQCF's activities, will be used for acceptance upon LA DOTD verification.

**Design Plan -** The Plan prepared by the Designer during the design development to represent the Project.

**Design Review -** A comprehensive and systematic examination of the design as specified in the Contract to verify that it is in conformance with the requirements of the Contract, as performed by the Design-Builder for all stages of the design except As-Built Plans, which is performed by the LA DOTD. During all stages of the design, except As-Built Plans, the LA DOTD will contribute to the review through Oversight, including, participation, auditing, and spot-checking.

**Design Unit -** A distinct portion of the Project of which the design is performed as a contiguous, integrated unit.

**Designer -** A Principal Participant, Specialty Subcontractor, or in-house designer that furnishes or performs the design of the Project.

**Differing Site Condition -** Subsurface or latent physical conditions that are encountered at the Site and differ materially from the conditions indicated in the Contract. Also, unknown physical conditions of an unusual nature, differing materially from those ordinarily encountered and generally recognized as inherent in the type of Work provided for in the Contract, provided in all cases that the Design-Builder had or should have no actual or constructive knowledge of such conditions as of the Proposal due date.

**Directive Plans -** Those Plans that depict required elements and components of the Project within specifically defined parameters. The Design-Builder has limited or no latitude to adjust components or details shown on Directive Plans. Examples of Directive Plans include the following:

- A) Basic Project Configuration Plans that depict the Basic Project Configuration within the limits defined in the Contract; and
- B) Right-of-Way Plans.

**Dispute -** A matter of Contract performance or Contract compensation, including granting of extensions of time, in which there is or may be disagreement between the Design-Builder and the LA DOTD and which may involve adjustment of or the addition of new Work to the Contract, extension of time for performance, and/or adjustments in compensation necessitated by the resolution of such disagreement.

**Equipment -** All machinery, equipment, tools, and apparatus necessary for acceptable completion of the Work.

**Extra Work** – Work not provided for in the Contract as awarded but found essential by the LA DOTD for satisfactory completion of the Contract within its intended scope.

**Falsework** – Temporary construction Work on which main Work is wholly or partly built and supported until it is strong enough to support itself; a temporary framework used to support part or all of a structure during demolition.

**Federal Requirements** – The provisions required to be part of federal-aid construction contracts, including the provisions set forth in DB Section 114 and its Appendix 114A – Federal Requirements.

**Final Acceptance -** The acceptance of the Work by the LA DOTD's designated representative upon the completion of the Work as defined in the Contract and through Oversight and Design Acceptance of that Work by the LA DOTD. Final Acceptance does not relieve the Design-Builder's obligations pursuant to any guaranty or warranty under the terms of the Contract.

**Force Account -** Payment for the directed performance of design and/or construction Work based on the actual cost of labor, Equipment, and Materials furnished, overhead, and profit.

**Frontage Road** – A street or road on the side of the mainline roadway for service to abutting property and adjacent areas, and for control of access.

Hazardous Materials - Any substance, product, waste, or other material of any nature whatsoever that is or becomes listed, regulated, or addressed pursuant to the Comprehensive Environmental Response, Compensation and Liability Act (CERCLA), 42 United States Code (USC) 9601, et seq.; the Hazardous Materials Transportation Act, 49 USC 5101, et seq.; the Resource Conservation and Recovery Act, 42 USC 6901, et seq.; the Toxic Substances Control Act, 15 USC 2601, et seq.; the Clean Water Act of 1977, 33 USC 1251, et seq.; the Clean Air Act, 42 USC 7401, et seq.; or any other federal, state, or local statute, law, ordinance, resolution, code, rule, regulation, order, or decree regulating, relating to, or imposing liability or standards of conduct concerning any hazardous, toxic, or dangerous waste, substance, or material.

**Highway** – A public way for vehicular travel, including the entire area within the Right-of-Way.

**Independent Assurance Program** - All activities that are included in an unbiased and independent (of the Design-Builder or LA DOTD Project staff) evaluation program for all the design, sampling, and testing procedures; equipment calibration; and qualifications of personnel (Design-Builder's or LA DOTD's) used in the Acceptance Program, including the Design-Builder's QC and Quality Acceptance, as well as Verification Testing. The LA DOTD, or the designated consultant retained by the LA DOTD, will perform the Independent Assurance (IA).

**Indicative Plans -** Those Plans that represent the nature and type of Work to be designed and constructed as part of the Project and reflect items for which the LA DOTD has no particular view on the specific configuration or Material used in the final product, such as the following:

- A) Structure type (concrete or steel);
- B) Pavement type (concrete or asphalt);
- C) Drainage Material or size (rigid only); or
- D) Pile type.

Indicative Plans do not necessarily reflect the final locations, quantities, or all elements required to complete the design.

**Inspector -** A CQCF or LA DOTD representative detailed to inspect methods and Materials, Equipment, and Work both on and off the Site of the Project.

**Laboratory** – The LA DOTD's testing laboratory or any other testing laboratory approved by the Department's Project Manager.

**Lead Principal Participant -** The Principal Participant that is designated by the Proposer as having the lead responsibility for managing the Design-Builder's organization.

**Local Road** – A street or road not in the state maintained system.

**Local Street** – *See* Local Road.

**Local Traffic** – Traffic that has either its origin or destination, or both, within the limits of the Project.

**Louisiana Department of Transportation and Development Plans -** Those RFP Plans included in the Contract Documents that were created by the LA DOTD.

**Lump Sum Contract Price -** The total lump sum amount paid for the Work to be performed under the DB Contract, as it may be adjusted from time to time to account for Change Orders. The Lump Sum Contract Price may also be known as the Contract Price.

**Manual of Uniform Traffic Control Devices** – The manual adopted by the LA DOTD for a uniform system of traffic control devices used on state Highways.

Materials - Any substances used in the Work.

**Median** – The portion of a Highway separating traveled ways for traffic in opposite directions.

**Notice to Proceed -** Written notice to the Design-Builder to proceed with Contract Work, including the date of beginning of Contract Time.

**Oversight** - Actions by the LA DOTD to satisfy itself that the Design-Builder is designing, constructing, and managing the Work in accordance with the Contract Documents. It includes actions identified in the Contract Documents by the terms Quality Control/Acceptance, inspect/inspection, audit, ensure, certify, confirm, review, verify, or terms of similar import. Louisiana Department of Transportation and Development comments as a result of Oversight are conveyed to the Design-Builder through Consultation and Written Comment. Neither the activity of Oversight nor the lack of Consultation and Written Comment on the part of the LA DOTD will be construed to relieve the Design-Builder and its organization from the responsibility and costs for meeting all Contract and regulatory requirements.

**Owner Verification Firm** - The engineering/testing firm employed by the LA DOTD to perform the owner's verification inspection, sampling, and testing, and conducting audits to verify the Design-Builder's compliance with the approved CQMP.

**Parish** - The parish in which the specified Work is done.

**Part** - A major subdivision of the Contract Documents.

**Partial Suspension -** Suspension of Work on some, but not all, items.

**Partnering -** Those actions taken to include all parties with an appropriate and vested interest in the Project in the management of the Project, such that the Project is completed in the most efficient, timely, safe, and cost effective manner for the mutual benefit of all concerned. These actions include, but are not limited to, communication, organization, establishing goals, continuous improvement, problem identification, conflict resolution, and managing change. Interested parties

DB Section 101

may include, but are not limited to, the LA DOTD; the Design-Builder; Subcontractors; Suppliers of goods and services to the Project; the community within which the Project is constructed; the community served by the Project; federal, state, and local governments or other public agencies; and utilities.

**Pavement Structure** – The combination of base course and surface course placed on a subgrade across the roadbed.

**Payment/Performance/Retainage Bonds -** The approved form of security, executed by the Design-Builder and Surety, guaranteeing completion of duties under the Contract and Amendments, Supplemental Agreements, Change Orders, or Plan Changes thereto, and payment of all legal debts, including liens and monies due the LA DOTD, pertaining to the Contract.

**Performance Specification -** A specification that establishes Contract requirements in terms of design parameters and performance goals to be met. Performance Specifications also may include parameters for determining performance and corrective action to be taken.

**Periodic Payment Schedule -** The schedule submitted with the Design-Builder's Proposal (which schedule may be amended by Change Order) that will be the basis for the assessment of periodic payments for each Price Center (PC).

**Person -** Any individual, firm, corporation, company, Limited Liability Company (LLC), Joint Venture (JV), or partnership.

**Plan Change** – Any alteration, deviation, addition, or omission as to the preexisting Contract. A Plan Change may also be referred to as an Amendment, Supplemental Agreement, or Change Order.

**Plans -** The Contract drawings which show location, type, dimensions, and other details of the prescribed Work.

**Price Center -** A component of the Project for which the Design-Builder provides a Price Center Value (PCV) for all Work included in that component. A PC may be a major contract item or series of interrelated items as identified in the Lump Sum Price Proposal.

**Price Center Value -** That value allocated by the Design-Builder to a PC as set out in the Lump Sum Price Proposal.

**Principal Participant -** Any of the following entities:

- A) The Design-Builder;
- B) An individual firm, all general partners, or LLC or JV members of the Design-Builder; and/or
- C) All Persons and legal entities holding (directly or indirectly) a 15% or greater interest in the Design-Builder.

**Profile Grade** – The trace of a vertical plane intersecting the top surface of the proposed wearing surface or other designed course usually along the longitudinal centerline of the roadbed. Profile Grade means either elevation or gradient of such trace according to the context.

**Program Audit -** All planned and systematic actions by the LA DOTD and/or its designated OVF necessary to provide confidence that the Design-Builder's quality team is effectively ensuring that all Work complies with the Contract requirements and that all Materials incorporated in the Work and all elements of the Work will perform satisfactorily for the purpose intended. Actions include, but are not limited to: design audits, checks, and reviews; construction audits, including, specification compliance reviews, document control, and working plan review; review of Materials sampling and testing results at production sites and the Project site; fabrication audit of manufacturing/processing facilities and equipment; calibration of test equipment; and independent verification of Materials if determined to be necessary.

Program Audit activities will be documented. Program Audit also includes issuance of and tracking Non-Conformance Reports (NCR), assisting in the evaluation of Change Order requests, and research and evaluation of items as assigned by the Department's Project Manager.

**Progress Check Point -** A defined step towards the completion of Work within a PC identified in the Schedule of Progress Check Points (PCP). Progress Check Points are defined by the Design-Builder in its Proposal and are approved by the LA DOTD with acceptance of that Design-Builder's Proposal. Any changes to the PCPs after submission of the Design-Builder's Proposal are subject to the Approval of the Department's Project Manager, in his/her sole discretion.

**Project -** The improvements to be designed and constructed by the Design-Builder and all other Work product to be provided by the Design-Builder in accordance with the Contract Documents.

**Project Number -** A number used to identify the Project.

**Project Scope -** The brief description of the Work to be performed to design and construct the Project as contained in the Contract.

**Project Specifications -** Those Specifications developed by the Design-Builder to define and control the specific requirements, conditions, means, and methods to be used on the Project. Project Specifications will be based on the Contract requirements and must provide finished products that meet or exceed the quality requirements of the Contract. Project Specifications are subject to the review and Consultation and Written Comment of the Department's Project Manager during Design Reviews.

**Qualified Products Lists** - Lists maintained by the LA DOTD's Materials and Testing Section for products which do not lend themselves to the preparation of meaningful specifications or for which repetitive full testing is too time consuming or expensive to be practical for routine Project control.

**Quality Acceptance** - All planned and systematic actions performed by the CQCF and LA DOTD's representative including design reviews and checks; inspection of material handling and

construction; calibration and maintenance of sampling and testing equipment; working plan review; document control; and any inspection, sampling, and testing done for the LA DOTD's Acceptance Decision. The Design-Builder's CQCF Quality Control tests results will be used as part of the LA DOTD's Acceptance Decision.

**Quality Assurance** - All planned and systematic actions performed by the CQCF, Design-Builder, OVF, and IA necessary to provide confidence that a product or service will satisfy given requirements for quality.

**Quality Control** - All Design-Builder process control and operational techniques/activities that are performed or conducted to fulfill the Contract requirements.

**Quality Manager -** the individual employed by the Design-Builder who is responsible for the overall CQAP for the Project, including the quality of management, design, and construction (QC/process control).

**Quality Plan -** The plan that sets out the Design-Builder's means of complying with its obligations in relation to overall quality. The Quality Plan must be provided and maintained in accordance with the Contract requirements of DB Section 113 following Consultation and Written Comment thereof by the Department's Project Manager.

**Reference Documents -** The documents provided with and so designated in the RFP. The Reference Documents, including plans contained therein and/or so designated, are not Contract Documents and were provided to the Proposers for informational purposes and for use in the Proposer's Proposal preparation, at the Proposer's discretion.

**Request for Proposals Plans** - Plans contained in Part 4 – Request for Proposals Plans.

**Right-of-Way -** Land, property, or interest therein, acquired for or devoted to transportation purposes.

**Road -** *See* Highway.

**Roadbed -** The graded portions of a Highway within top and side slopes, prepared as a foundation for the pavement structure including the shoulders.

**Roadside -** The area adjoining the outer edge of the Roadway. Extensive areas between Roadways of a divided Highway may also be considered Roadside.

**Roadside Development -** Those items necessary to the complete Highway which provide for preservation of landscape Materials and features; rehabilitation and protection against erosion of areas disturbed by construction through seeding, sodding, mulching, and placing of other ground covers; and suitable planting or other improvements to increase the effectiveness and enhance the appearance of the Highway.

**Roadway -** The portion of a Highway within the limits of construction.

**Safety Plan -** The plan that sets out the Design-Builder's means of complying with its obligations in relation to Project safety, which plan must be provided and maintain in accordance with DB Section 107-5 following Consultation and Written Comment by the Department's Project Manager.

**Sampling and Testing Manual** - The manual used to establish and standardize construction and maintenance sampling and Materials acceptance requirements for the LA DOTD.

**Schedule of Progress Check Points -** The schedule describing the PCPs and stipulating dates by which PCPs are to be achieved in order to maintain periodic payments in accordance with the Contract.

**Secretary -** The Secretary for the Louisiana Department of Transportation and Development.

**Service Road** – *See* Frontage Road.

**Section -** A subdivision of the Project or a subdivision of a Part of the Contract Documents.

**Site Security Plan** - The plan that sets out the Design-Builder's means of complying with its obligations in relation to Site security, which plan must be provided and maintained in accordance with the Contract following Consultation and Written Comment thereof by the Department's Project Manager.

**Stakeholder -** Any party that has a vested interest in the Project or authority to approve or control specific aspects of the Project or elements that will impact the outcome of the Project. This includes, but is not limited to, the LA DOTD, Federal Highway Administration (FHWA), local city and Parish governments, permitting agencies, and utility companies and the associated staff members of these entities.

**Standard Plans** – Louisiana Department of Transportation and Development drawings approved for repetitive use, showing the details to be used where appropriate.

**Standard Specifications** – The Louisiana Specifications for Roads and Bridges (latest edition). The Standard Specifications are a Reference Document for the purposes of this Project.

**State -** The State of Louisiana, acting through its authorized representative.

**Street** - *See* Highway.

DB Section 101

**Structures -** Bridges, culverts, catch basins, junction boxes, retaining walls, cribbing, manholes, endwalls, buildings, sewers, service pipes, underdrains, foundation drains, and other similar features encountered in the Work.

**Subcontractor -** An individual, partnership, corporation, or any other legal entity or any acceptable combination thereof, or JV or LLC, to which the Design-Builder sublets part of the Work. Any individual, partnership, corporation, or any other legal entity will not be considered to be a Subcontractor if it is a subsidiary which is wholly-owned or majority-owned by the Design-

Builder or the Principal Participants of the Design-Builder, or an Affiliate of the Design-Builder, or affiliated or otherwise controlled by the Design-Builder or Principal Participants of the Design-Builder such that a true and independent Subcontractor-Design-Builder relationship reached by bidding or arms-length negotiation does not result therefrom.

**Subgrade** - The surface upon which the pavement structure, including shoulders, are constructed.

**Subgrade Layer -** The surface layer of the subgrade which requires treatment with lime, Portland cement, or Portland-pozzolan cement. The Subgrade Layer may be constructed with stone, crushed slag, recycled Portland cement concrete, shell, sand-shell, or asphaltic concrete.

**Substructure -** That part of the structure below the bearings of simple and continuous spans, skewbacks, or arches and tops of footings of rigid frames, including, backwalls, wingwalls, and wing protection railings.

**Superstructure -** The entire Structure except Substructure.

**Supplemental Agreement** – A written agreement between the Design-Builder and the LA DOTD covering work not otherwise provided for, or revisions in or amendments to terms of the Contract, or Plan Changes, or conditions specifically prescribed in the Specifications as requiring Supplemental Agreements. Such Supplemental Agreement becomes part of the Contract when approved and properly executed.

**Surety -** The corporation, partnership, or individual, other than the Design-Builder, executing bonds furnished by the Design-Builder and obligating itself thereunder.

**Surface Course** - The top course of the pavement structure.

**Through Traffic -** That traffic which has neither its origin nor destination within the limits of the Project.

**Traffic/Travel Lane -** The portion of Traveled Way for movement of a single lane of vehicles.

**Traveled Way -** The portion of Roadway for movement of vehicles, exclusive of shoulders and auxiliary lanes.

**Unit** - A quantity adopted as a standard for measurement of Work.

**Utility Relocation Plans -** The Design Plans for relocation of a utility impacted by the Project, to be prepared by the Design-Builder or the utility owner, as designated in any applicable utility agreements.

**Verification Testing** - Sampling and testing performed to validate the quality of the product. The sampling and testing are to be performed by qualified testing personnel employed by LA DOTD or its designated agent, excluding the Design-Builder.

DB Section 101

**Work** – The labor, Materials, services, Equipment, and incidentals necessary for successful completion of the Project and the carrying out of all obligations imposed by the Contract prior to Final Acceptance and excluding any warranty or guaranty work included under the Contract.

**Working Drawings -** Those Plans prepared by the Design-Builder to supplement Design Plans provided by the Design-Builder to specify additional details and procedures for construction of the Project, including the following:

- A) Framework plans;
- B) Cofferdam plans;
- C) Construction details;
- D) Erection plans;
- E) Fabrication plans;
- F) Field design change plans;
- G) Stress sheets;
- H) Shop drawings;
- I) Lift plans;
- J) Bending diagrams for reinforcing steel;
- K) Falsework plans;
- L) Cross-sections; and
- M) Similar data required for the successful completion of the Work.

# STATE OF LOUISIANA

# I-10 & I-12 COLLEGE DR FLYOVER RAMP DESIGN-BUILD PROJECT

EAST BATON ROUGE PARISH

STATE PROJECT NO. H.013897 FEDERAL PROJECT NO. H013897

# **REQUEST FOR PROPOSALS**

February 11, 2020 CONFORMED COPY

**CONTRACT DOCUMENTS** 

# DB SECTION 102 – REQUIREMENTS AND CONDITIONS







#### **DB SECTION 102**

#### REQUIREMENTS AND CONDITIONS

#### DB 102-1 NO MISUNDERSTANDING

The Design-Builder agrees that it has examined the Contract Documents and the Site of the Work and has fully informed itself from its personal examination of the same regarding the quantities, character, location, and other conditions affecting the Work to be performed including the existence of poles, wires, pipes, ducts, conduits, and other facilities and structures of municipal and other public service corporations on, over, or under the Site.

The Design-Builder agrees that its proposed Lump Sum Contract Price includes all costs arising from existing conditions shown or specified in the Contract Documents and/or readily observable from a Site inspection prior to the Proposal due date and/or generally recognized as inherent in the nature of the Work.

The Louisiana Department of Transportation and Development (LA DOTD) in no way warrants or guarantees that the information made available by the LA DOTD or found in the Contract Documents covers all conditions at the Site or that said information and Contract Documents should act as a substitute for personal investigation, interpretation, and judgment by the Design-Builder.

The intent of the Contract Documents is to include all items/aspects of the Work that are necessary for the proper initiation, execution, and completion of the Work. A requirement occurring in any component of the Contract Documents is as binding as though occurring in all.

The components of the Contract Documents are intended to be complementary and to describe and provide for a complete Project. The following components of the Contract Documents complement one another in the following order of precedence: the Design-Build (DB) Agreement, this DB Sections 100s, the Design Requirements and Performance Specifications, the Engineering Data, the Request for Proposals (RFP) Plans, and the Design-Builder's Proposal. However, where the Design-Builder's Proposal presents Work or products of a higher quality than that shown elsewhere in the Contract Documents, and the LA DOTD has accepted the proposed change to the Work and products to that of the higher quality, the Design-Builder's Proposal will take precedence for that specific higher quality Work and products, as applicable.

Dimensions given on the Plans or which can be calculated will govern over scale dimensions.

When it appears that there is an apparent error or omission in the Contract or there is an apparent conflict or contradiction between any of the various documents mentioned above, or between the documents and the actual Work Site, the Design-Builder has a duty to immediately notify the Department's Project Manager of the discrepancy. The Department's Project Manager will resolve the discrepancy in writing before the Design-Builder proceeds further. The Department's Project

#### Louisiana Department of Transportation and Development

Manager may require the Design-Builder to modify Plans and other documents to correct the error or omission.

Failure of the Design-Builder to notify the Department's Project Manager of an apparent discrepancy may be deemed a waiver of the Design-Builder's right to claim any adjustment in the Lump Sum Contract Price for Extra Work. In addition, the Design-Builder may be fully liable for damages suffered by the LA DOTD resulting from this failure to timely notify the Department's Project Manager of a discrepancy.

# STATE OF LOUISIANA

# I-10 & I-12 COLLEGE DR FLYOVER RAMP DESIGN-BUILD PROJECT

EAST BATON ROUGE PARISH

STATE PROJECT NO. H.013897 FEDERAL PROJECT NO. H013897

# **REQUEST FOR PROPOSALS**

February 11, 2020 CONFORMED COPY

**CONTRACT DOCUMENTS** 

# DB SECTION 103 – PARTNERING, BONDS, AND NOTICE TO PROCEED







#### **DB SECTION 103**

#### PARTNERING, BONDS, AND NOTICE TO PROCEED

#### DB 103-1 PARTNERING

It is the Louisiana Department of Transportation and Development's (LA DOTD) policy to use the principles of partnering to guide the management of this Contract within the parameters covered by the laws, regulations, and other policies that govern work in the public sector.

These partnering principles are intended to promote quality through continuous improvement at all stages of design and construction. The goal of the LA DOTD is to complete this Project in the most efficient, timely, safe, and cost effective manner to the mutual benefit of the Design-Builder and the LA DOTD, meaning a quality Project delivered on time, within budget, and without significant disputes.

None of the actions identified as part of, or taken in the course of, partnering will be construed to alter, modify, delete, or waive any of the provisions or requirements of the Contract Documents or any applicable laws or regulations.

The LA DOTD and the Design-Builder will manage the Contract in a cooperative manner utilizing the following principles of Project partnering:

- A) Establish communications with all involved parties early in the partnering process;
- B) Establish a relationship of shared trust, equity, and commitment;
- C) Develop strategies for identifying mutual goals;
- D) Develop strategies for timely communications and decision-making;
- E) Establish a process for timely response to changes or variations in field conditions;
- F) Solve potential problems at the lowest level before they negatively impact the Project;
- G) Encourage the use of products, technology, and processes that provide a demonstrated level of improved quality; and
- H) Develop a plan for periodic joint evaluation based on mutually agreed goals.

This Contract is to be implemented in an equitable fashion that recognizes the problems that are inherent in design and construction, addresses the different-than-expected field conditions, resolves disputes in an open communications manner, and makes Contract adjustments in a timely and fair manner consistent with the terms of the Contract. This Contract is intended to fairly allocate risk, resulting in a balanced contractual approach to risk-sharing.

The Design-Builder shall be responsible for creating and implementing, with input and comment from the LA DOTD, a partnering program for use during this Project. The costs of such partnering program will be borne by the Design-Builder. The LA DOTD and Design-Builder will consider the incorporation of partnering into the coordination and cooperation required with third parties such as Subcontractors, suppliers, utility owners, railroads, and other Stakeholders.

#### DB 103-2 PAYMENT, PERFORMANCE, AND RETAINAGE BONDS

At the time of execution of the Contract, the Design-Builder shall furnish the following bonds on the form provided by the LA DOTD (*see* Appendix 103A – Payment, Performance, and Retainage Bonds Form):

- A) A Payment Bond in a sum equal to 100% of the Lump Sum Contract Price (\$[Insert the total contract amount]);
- B) A Performance Bond in a sum equal to 100% of the Lump Sum Contract Price (\$[Insert the total contract amount]); and
- C) A Retainage Bond in a sum equal to five percent of the Lump Sum Contract Price, unless an election is made to have the LA DOTD withhold five percent of the Lump Sum Contract Price (\$[Insert an amount equal to five percent of the total contract amount]).

The bonds must be written by a Surety or insurance company that conforms to the requirements of Louisiana Revised Statutes Section 48:255(D).

All signatures on the Payment, Performance, and Retainage Bonds Form must be original signatures, in ink, and are not to be mechanical reproductions or facsimiles.

#### DB 103-3 NOTICE TO PROCEED

The LA DOTD will issue the Design-Builder Notice to Proceed (NTP) on or about August 25, 2020.

# STATE OF LOUISIANA

# I-10 & I-12 COLLEGE DR FLYOVER RAMP DESIGN-BUILD PROJECT

EAST BATON ROUGE PARISH

STATE PROJECT NO. H.013897 FEDERAL PROJECT NO. H013897

### REQUEST FOR PROPOSALS

February 11, 2020 CONFORMED COPY

**CONTRACT DOCUMENTS** 

# APPENDIX 103A PAYMENT, PERFORMANCE, AND RETAINAGE BONDS FORM







#### APPENDIX 103A

#### PAYMENT, PERFORMANCE, AND RETAINAGE BONDS FORM

Be it known that \_\_\_\_\_\_ as Principal and \_\_\_\_\_\_ as Surety(ies), meeting the requirements of Louisiana Revised Statutes 48:255(D), hereby bind themselves, in solido, to the Louisiana Department of Transportation and Development (LA DOTD), and other potential claimants, for all obligations incurred by the Principal under its Contract for the construction of State Project No. H.013897/Federal Project No H013897, in 100% of the full Lump Sum Contract Price (\$[Insert the total contract amount]) for the Payment Bond, in 100% of the full Lump Sum Contract Price (\$[Insert the total contract amount]) for the Performance Bond, and in five percent of the Lump Sum Contract Price (\$[Insert an amount equal to five percent of the total contract amount]) for the Retainage Bond. The obligations of the Principal and Surety under these Payment, Performance, and Retainage Bonds must continue in full force and effect until all Materials, Equipment, and labor have been provided, and all requirements contained in the Contract have been completed in a timely, thorough, and workmanlike manner. The parties acknowledge that these Bonds are given under the provisions and limitations contained in Louisiana Revised Statutes 48:250, et seq.

By this instrument(s), the Principal and Surety(ies) specifically bind themselves and their heirs, successors, and assigns, in solido, under the following Bonds:

**PAYMENT BOND.** To the Louisiana Department of Transportation and Development and all "Claimants," as defined in Louisiana Revised Statutes 48:256.5, in the full sum of \$[Insert the total contract amount] (100% of the Lump Sum Contract Price), in order to secure the full and timely claims under the I-10 & I-12 College Dr Flyover Ramp Design-Build (DB) Project (Project). The parties agree this Bond is statutory in nature and governed by Louisiana Revised Statutes 48:256.3. Claims pursuant to Louisiana Revised Statutes 48:256.5 must be made to the Undersecretary, LA DOTD, Headquarters Administration Building, Room 302G, 1201 Capitol Access Road, Baton Rouge, LA 70802.

**PERFORMANCE BOND.** To the Louisiana Department of Transportation and Development in the full sum of \$[Insert the total contract amount] (100% of the Lump Sum Contract Price), in order to secure the full and faithful performance and timely completion of the Project according to the Contract, inclusive of overpayments to the Design-Builder and stipulated damages as assessed.

**RETAINAGE BOND.** To the Louisiana Department of Transportation and Development in the full sum of \$[Insert an amount equal to five percent of the total contract amount] (five percent of the Lump Sum Contract Price) in lieu of the sums required to be withheld from progress payments

1

#### Louisiana Department of Transportation and Development

DESIGN-BUILDER OPTION: RETAINAGE

under the provisions of Louisiana Revised Statutes 48:256.1, inclusive of overpayments to the Design-Builder and stipulated damages as assessed.

I, Principal,	elect to exercise my option	n to have five percent Retain	inage withheld	from all
payments in	lieu of the above Retainage E	Bond		
By:				
<u> </u>				
In witness whereof we	e have signed this instrument a	as dated.		
	Design-Build	der		
	By			
Witness		Principal		Date
	Surety			
	~ wievy			
	By		(7, 1)	<b></b>
Witness		Attorney-in-Fact	(Seal)	Date
	Surety			
	By			
Witness		Attorney-in-Fact	(Seal)	Date

2

#### **Louisiana Department of Transportation and Development**

SURETY	SURETY
	· · ·
ocal Agent or Representative	Local Agent or Representative
Address	Address
Telephone Number	Telephone Number
Telephone Number	Telephone Number

3

# STATE OF LOUISIANA

# I-10 & I-12 COLLEGE DR FLYOVER RAMP DESIGN-BUILD PROJECT

EAST BATON ROUGE PARISH

STATE PROJECT NO. H.013897 FEDERAL PROJECT NO. H013897

# **REQUEST FOR PROPOSALS**

February 11, 2020 CONFORMED COPY

**CONTRACT DOCUMENTS** 

**DB SECTION 104 – SCOPE OF WORK** 







#### **DB SECTION 104**

#### SCOPE OF WORK

#### DB 104-1 WORK REQUIRED

Under the Contract, the Design-Builder shall do all Work enumerated in Appendix A to Part 1 – Design-Build (DB) Agreement and all other Contract Documents, and shall protect all properties, utilities, and existing Highway facilities within or adjacent to the Right-of-Way (ROW) and shall repair or replace any such properties, utilities, and facilities damaged or destroyed by it or any employee through the construction operations, both within and adjacent to the ROW.

Where the Work of the Design-Builder or its Subcontractors overlaps or dovetails with that of other Louisiana Department of Transportation and Development (LA DOTD) contractors, Materials must be delivered and operations conducted in coordination with work of other LA DOTD contractors so as to carry on the Work continuously in an efficient and workmanlike manner, in the sole determination of the LA DOTD.

Delays or oversights on the part of the Design-Builder or its Subcontractors in getting any or all of their Work done in the proper way, in the sole determination of the LA DOTD, thereby requiring the modifying, removing, and replacing of Work already in place, must not be the basis for a claim of extra compensation. Such Work will be performed at the cost and expense of the Design-Builder.

The Design-Builder shall provide preventive and corrective maintenance of the Work until Final Acceptance. However, the Design-Builder's obligations pursuant to any guaranty or warranty under the terms of the Contract will continue after Final Acceptance.

#### DB 104-2 INTENT OF CONTRACT

The intent of the Contract is to provide for performance and completion of the Work described. The Design-Builder shall furnish all professional services, labor, Materials, Equipment, tools, transportation, and supplies required to complete the Work in accordance with the terms of the Contract.

When an item in the Contract requires the Design-Builder to make a choice between more than one Material, standard, procedure, or the like, the Design-Builder shall indicate the choice to the Department's Project Manager in writing.

When the Contract, including the Design-Builder's Proposal (located at Part 6 – Design-Builder's Proposal) and/or the Design-Builder's plans or specifications, reference or require the use of "manufacturer's recommendations or specifications," the Design-Builder shall provide the Department's Project Manager with a current copy of these recommendations or specifications.

#### DB 104-3 ALTERATION OF THE CONTRACT

The LA DOTD reserves the right to order Work not provided for in the Contract whenever such Work is found essential or desirable to satisfactory completion of the Contract within its intended scope. Such Work must be performed as directed. Payment for such Work will be made as provided in DB Section 109.

The LA DOTD reserves the right to order changes in details, including, changes in Materials, processes, and sequences, whenever such changes are in the best interests of the public or are necessary or desirable to satisfactory completion of the Work. Such changes in details must be performed as directed and payment will be made as provided in DB Section 109-8.

Alterations to the Contract as provided for by this DB Section 104-3 will neither invalidate the Contract nor release the Surety, and the Design-Builder agrees to accept the Work as altered as if it had been part of the original Contract. The Design-Builder shall notify the Surety of any alterations to the Contract.

#### DB 104-4 MAINTENANCE OF TRAFFIC

Reasonable provisions for maintaining local public traffic through the length of the Project and the life of the Contract must be made by the Design-Builder during the term of this Contract and in accordance with Part 3 – Design Criteria and Performance Specifications, Appendix A – Performance Specifications, Maintenance of Traffic Plan Performance Specification.

When specified, the Design-Builder may also be required to provide for through traffic over the entire Project or designated portion thereof at no direct pay.

The Design-Builder shall keep the portion of the Project being used by public traffic, whether through or local traffic, in such condition that traffic (including mail delivery) will be adequately and safely accommodated. The Design-Builder shall furnish, erect, and maintain barricades, warning signs, and delineators and shall provide flaggers and pilot cars in accordance with the Contract and the Manual of Uniform Traffic Control Devices (MUTCD). The Design-Builder shall also provide and maintain in a safe condition all temporary approaches or crossings or intersections with Roads, Streets, businesses, parking lots, residences, garages, and farms.

When the Department's Project Manager directs additional measures for the benefit of the traveling public, payment to the Design-Builder will be made as provided in DB Section 109-8. The Department's Project Manager will be the judge of Work to be classed as additional measures.

#### DB 104-5 FINAL CLEANING UP

Before Final Acceptance, the ROW, borrow, and local Material sources and areas occupied by the Design-Builder in connection with the Work must be cleaned of rubbish, excess Materials, temporary Structures and facilities, haul Roads, and Equipment. All parts of the Work, including

property adjacent to the ROW, which have been damaged or rendered unsightly during the Work must be left in satisfactory condition and when required the ROW must be mowed in accordance with LA DOTD maintenance standards.

#### DB 104-6 GUARANTEES

Pursuant to Louisiana Revised Statutes Title 48 Section 251(C), the Design-Builder guarantees, by signing the Contract, mechanical and electrical equipment, apparatus, materials, and workmanship provided under the Contract for a period of three years after Final Acceptance.

Instruction sheets that are required to be furnished by the manufacturer for Materials, equipment, apparatus, supplies, and operation must be delivered by the Design-Builder to the Department's Project Manager prior to Final Acceptance of the Project, with the following written warranties and guarantees:

- A) The manufacturer's standard warranty for each piece of mechanical and electrical Equipment or apparatus furnished under the Contract;
- B) The Design-Builder's guarantee that, during the guarantee period, necessary repair or replacement of the warranted Equipment or apparatus will be made by the Design-Builder; and
- C) The Design-Builder's guarantee for satisfactory operation of the mechanical and electrical systems furnished and constructed under the Contract for the guarantee period.

This DB Section 104-6 does not apply if a more stringent and/or detailed warranty or guaranty is required elsewhere in the Contract Documents.

#### DB 104-7 DIFFERING SITE CONDITIONS AND SUSPENSIONS OF WORK

#### **DB 104-7.1 Differing Site Conditions**

During the progress of the Work, if subsurface or latent physical conditions are encountered at the Site differing materially from those indicated by the LA DOTD for specific locations where the LA DOTD's investigations were performed and to the degree of accuracy indicated in the Contract - or if unknown physical conditions of an unusual nature, differing materially from those ordinarily encountered and generally recognized, as determined solely by the LA DOTD, as inherent in the Work provided for in the Contract - are encountered at the Site, the party discovering such conditions must promptly notify the other party to the Contract in writing of the specific differing conditions. Such notice must occur within ten Calendar Days of the discovery and before the differing conditions are disturbed, or as soon as practicable thereafter, and before the affected Work continues.

One instance of a Differing Site Condition exists when the information indicated in the geotechnical borings and/or tests provided by the LA DOTD are inaccurate at the specific

location(s) of those borings or tests to the extent that correct information would have resulted in accurate assumptions. The LA DOTD represents that, to the best of its knowledge, the information represented by the borings and tests taken by the LA DOTD are accurate at the location of the borings and tests. Any extrapolation of such information to other locations by the Design-Builder is at the Design-Builder's risk. Furthermore, the Design-Builder shall determine what additional geotechnical information is required to support its design and is responsible for obtaining such information and for the accuracy of such information.

Upon written notification, the Department's Project Manager will, within a reasonable time, as determined solely by the LA DOTD, investigate the Site's conditions. If the Department's Project Manager determines that the conditions materially differ from that which is identified in the Contract and cause an increase or decrease in the cost or time required for the performance of any Work under the Contract, an adjustment that excludes anticipated profit but includes cost of delays will be made, and the Contract will be modified in writing, in accordance with DB Sections 109-8 or 109-9. The Department's Project Manager will notify the Design-Builder of the determination and whether or not an adjustment of the Contract is warranted.

If the Design-Builder fails to provide the written notification in a timely fashion (as defined above), as determined solely by the LA DOTD, and the LA DOTD's costs are increased as a result, the damage that could have been mitigated by timely notice will be calculated and the Contract adjustment will be reduced accordingly.

Additional compensation via Change Order will be made for time related costs, if any, pursuant to DB Section 109-8. For any increased costs of the Work resulting from the Differing Site Condition, payment will be made pursuant to DB Section 109-8.

#### DB 104-7.2 Suspensions of Work Ordered by the Department's Project Manager

The Department's Project Manager may stop by written order any Work or any part of the Work under the Contract if the methods or conditions are such that unsatisfactory Work might result (including progressing construction in the absence of Design Plans, Project specifications, and/or Working Plans that have not been reviewed and released for construction as per DB Section 111-12.5); if improper Material or procedures are being used; if the Design-Builder fails to comply with any Contract requirement or with any provision of the Design-Builder's Project specifications, the Design-Builder's Proposal, the Design-Builder's Plans, or any state or federal law or regulation; if the conditions of the Project are considered to be sufficiently deficient as to seriously affect the safety of the public or the persons employed for the construction of the Project; or if major non-conformance with the Maintenance of Traffic Plan is causing serious disruptions to traffic operations. The Design-Builder shall not be entitled to any additional monetary compensation for such a Work stoppage.

If the performance of all or any portion of the Work is suspended or delayed by the Department's Project Manager in writing for an unreasonable period of time (not originally anticipated, customary, or inherent to the DB industry) and the Design-Builder believes that additional compensation and/or Contract Time is due as a result of such suspension or delay, the Design-

Builder shall submit to the Department's Project Manager in writing a request for adjustment within seven Calendar Days of receipt of the notice to resume Work.

Upon receipt, the Department's Project Manager will evaluate the Design-Builder's request. If the Department's Project Manager agrees that the cost and/or time required for the performance of the Contract has increased as a result of such suspension and the suspension was caused by conditions beyond the control of, and not the fault of, the Design-Builder or its suppliers or Subcontractors at any approved tier, and not caused by weather, the Department's Project Manager will make a cost and/or time adjustment (excluding profit) and modify the Contract in writing accordingly. The Design-Builder will be notified of the Department's Project Manager's determination whether or not an adjustment of the Contract is warranted.

No Contract adjustment will be allowed unless the Design-Builder has submitted the request for adjustment within the time prescribed.

No Contract adjustment will be allowed under this DB Section 104-7.2 to the extent that performance would have been suspended or delayed by any other cause or for which an adjustment is provided for or excluded under any other term or condition of this Contract.

Additional compensation via Change Orders must be made for time related costs, if any, pursuant to DB Section 109-8.1. For any increased costs of the Work resulting from a suspension of Work, payment must be made pursuant to DB Section 109-8.1, but the Equipment compensation shall be governed and controlled by the provisions of DB Section 109-8.1.2(D).

# DB 104-8 CHANGES IN BASIC PROJECT CONFIGURATION; UTILITY RELOCATIONS; ENVIRONMENTAL MITIGATION

#### **DB 104-8.1 General**

Changes under this DB Section 104-8 will be governed by the notice, record keeping, and other requirements of DB Sections 104 and 109. Adjustment in Contract Time will be included in the Change Order to reflect changes in the Critical Path for the Project.

The Design-Builder or the LA DOTD must make written notification to the other party of the existence of the circumstances identified under this DB Section 104-8 if that party wishes to adjust the Lump Sum Contract Price or the Contract Time. Such notice must be given within ten Calendar Days of the time at which the party had, or should have had, knowledge of an event, matter, or occurrence of the circumstances identified under this DB Section 104-8. Work which is substantially completed prior to the issuance of notice may not be considered for Contract adjustment.

Timely issuance of notice will be a necessary requirement for consideration of Contract adjustment as provided in this Section 104-8.

#### **DB 104-8.2** Changes in Basic Project Configuration

The LA DOTD acknowledges and agrees that the Design-Builder's Proposal was based on certain basic information presented by the LA DOTD regarding the nature of the Project to be constructed. This basic information is considered the Basic Project Configuration. Except as authorized by a Change Order, the Design-Builder shall not make any material change in Basic Project Configuration. Non-material LA DOTD-directed changes will be covered by a Change Order whether they are within the parameters of the Basic Project Configuration or not. Louisiana Department of Transportation and Development-directed changes within the Basic Project Configuration specified in this DB Section 104-8.2 may be ordered without any change in the Lump Sum Contract Price or extension of the Contract Time, provided the change is ordered prior to completion of the Definitive Design Review for the affected Design Unit(s).

# DB 104-8.2.1 Standard for Determining Materiality of Change in Basic Project Configuration

See Part 1 – Design-Build Agreement, Appendix A – Project Scope, Section 5.1.

#### DB 104-8.2.2 Necessary Basic Project Configuration Change

Notwithstanding the fact that this Contract generally obligates the Design-Builder to undertake all Work necessary to complete the Project without changes in the Lump Sum Contract Price, this DB Section 104-8.2.2 provides for a change in the Lump Sum Contract Price to be made in conjunction with Necessary Basic Project Configuration Changes. A Necessary Basic Project Configuration Change is a material change in the Basic Project Configuration which is necessary to correct an error, omission, or defect in the Basic Project Configuration Plans as shown or described in the Contract (with the understanding that a change will be deemed "necessary" only if the error, omission, or defect creates a problem which cannot reasonably be corrected without a material change in the Basic Project Configuration).

If any Necessary Basic Project Configuration Change increases or decreases the cost of performing the Work, then the LA DOTD will issue a Change Order to adjust the Lump Sum Contract Price accordingly. If a Necessary Basic Project Configuration Change changes the time required for performance of the Work, the time adjustment will be covered by a Change Order. Furthermore, if the Design-Builder commences any construction Work affected by the change prior to delivery of appropriate notice of the change to the LA DOTD, the Change Order must allow the LA DOTD a credit for the cost of any unnecessary Work performed and/or must exclude any additional costs associated with redoing the Work already performed. The Change Order must also account for any offsets from Change Orders previously issued.

In the event that the LA DOTD approves a Necessary Basic Project Configuration Change that reduces the Design-Builder's costs, the Change Order must note the amount of cost decrease available for future offsets.

#### **DB 104-8.2.3 Inaccuracies in Preliminary Design**

The Design-Builder shall be responsible for any cost increases and/or delays which affect the duration of a Critical Path operation resulting from changes in requirements and obligations of the Design-Builder relating to the Project due to inaccuracies in the preliminary design which do not necessitate a material change in the Basic Project Configuration. In such event, no change in the Work will be deemed to have occurred and no Change Order will be issued for any such cost increases and/or delays. Accordingly, any non-material changes in the Basic Project Configuration (other than non-material LA DOTD-directed changes following the Definitive Design Review) will be the responsibility of the Design-Builder.

#### **DB 104-8.2.4 Applicability of Change Orders**

In general, the Design-Builder may implement non-material changes in the Basic Project Configuration without a Change Order, unless the change involves a circumstance for which a Change Order is specifically required hereunder. The Design-Builder acknowledges and agrees that constraints set forth in the environmental approvals and other Contract Documents, as well as the site conditions and the existing ROW limits, will impact the Design-Builder's ability to make non-material changes in the Basic Project Configuration.

#### DB 104-8.3 Changes Applicable to Utility Relocations

See Part 3 - Design Requirements and Performance Specifications, Appendix A - Performance Specifications, Utilities Performance Specification.

#### **DB 104-8.4** Changes in Environmental Mitigation Requirements

Changes in environmental mitigation requirements may occur as the result of changes in governmental rules, as the result of changes in the Work directed by the LA DOTD, or as the result of design decisions made by the Design-Builder or its construction methodologies. The LA DOTD will issue a Change Order for changes in the scope of environmental mitigation requirements to be performed by the Design-Builder to the extent that they are directly attributable to changes in governmental rules or changes in the Work directed by the LA DOTD (including any assignment of mitigation requirements to the Design-Builder that were originally contemplated to be performed by the LA DOTD or others). The Design-Builder shall bear full responsibility for performance of any mitigation measures required as the result of its design decisions or construction methodologies. Furthermore, the Design-Builder shall be entitled to compensation only for the incremental costs associated with compliance with the new requirements and shall not be entitled to additional compensation for Work relating to such compliance that was included in its original scope, including any commitments made in Design-Builder's Proposal (*see* Part 6 – Design-Builder's Proposal).

#### DB 104-9 RETENTION OF RECORDS

The Design-Builder shall retain all records for five years from Final Acceptance under the Contract. Required records include all accounts, papers, maps, plans, drawings, photographs, or other documentary materials, regardless of physical form or characteristics, made or received by the Design-Builder in connection with the Contract. Legible copies, including microfilm copies, are acceptable, provided they are so arranged, identified, and indexed that any individual document, or component of the records, can be located with reasonable facility.

The Design-Builder shall maintain records of all required payrolls and of the details that comprise the total Lump Sum Contract Price. These records must be available at any time within five years from Final Acceptance of the Project at the request of the LA DOTD for review and audit, if it is so deemed necessary by the Secretary.

# STATE OF LOUISIANA

# I-10 & I-12 COLLEGE DR FLYOVER RAMP DESIGN-BUILD PROJECT

EAST BATON ROUGE PARISH

STATE PROJECT NO. H.013897 FEDERAL PROJECT NO. H013897

# **REQUEST FOR PROPOSALS**

February 11, 2020 CONFORMED COPY

**CONTRACT DOCUMENTS** 

**DB SECTION 105 – CONTROL OF THE WORK** 







#### **DB SECTION 105**

#### CONTROL OF THE WORK

# DB 105-1 DEPARTMENT'S PROJECT ORGANIZATION AND AUTHORITY OF DEPARTMENT'S PROJECT MANAGER

As designee of the Secretary, the Department's Project Manager has immediate charge of the Project. The Department's Project Manager is responsible for the administration and satisfactory completion of the Project. The Department's Project Manager will be delegated authority commensurate with that responsibility, including the authority to reject defective Material and construction and disapprove and reject design documents that do not comply with Contract requirements.

The Design-Builder is required to submit all issues related to the Project through the Department's Project Manager. The Department's Project Manager will decide all questions that may arise, including, but not limited to, the following topics:

- A) Acceptability of design documents;
- B) The quality and acceptability of Material furnished;
- C) Work performed;
- D) The rate of progress of the Work;
- E) Interpretation of the Contract;
- F) Acceptable performance of the Contract requirements; and
- G) Administration of monthly progress payments.

The decision of the Department's Project Manager of the aforementioned will be in writing and will be delivered to the Design-Builder's Project Manager as quickly as possible.

In addition to the authority to administer the Contract, modify the Contract by Change Order, and oversee and terminate the Contract as expressly provided in other Sections of the Contract, the Department's Project Manager will have the authority to suspend the Work, wholly or in part, or withhold progress payments due to the following:

- 1) Conditions such that unsatisfactory Work might result, regardless of responsibility;
- 2) Improper Material or procedures being used;
- 3) Unsafe conditions for the workers or the general public as a result of the failure of the Design-Builder to correct those conditions;
- 4) The Design-Builder's failure to carry out provisions of the Contract;

- 5) The Design-Builder's failure to carry out directions of the Department's Project Manager;
- 6) The Design-Builder's failure to comply with state or federal law or regulation;
- 7) The Design-Builder's non-conformance with the Maintenance of Traffic provisions of the Contract, causing serious disruptions to traffic operations; or
- 8) The Department's Project Manager's determination that suspension is necessary because of unsuitable weather.

The Design-Builder or the Department's Project Manager may suspend Work if conditions exist that are potentially injurious to the Project, including Work being performed in the absence of the Design-Builder's plans and specifications that have been accepted by Department's Project Manager and/or Work being performed in the absence of the Design-Builder's qualified Inspectors and/or sampling and testing personnel. No additional compensation will be paid to the Design-Builder because of such suspension. The Design-Builder shall not suspend Work without written authority from the Department's Project Manager. *See* DB Section 104-7.2 for more information on the Department's Project Manager's authority to suspend Work.

The Department's Project Manager may also suspend the Work wholly or in part for other conditions or reasons beyond the control of the Design-Builder or not connected with the construction of the Project when deemed necessary in the public interest. Additional Work caused by such suspensions will be paid for by the Department pursuant to DB Section 104-7.2.

Any adjustment of Contract Time for suspension of Work will be made as provided in DB Section 108-6.

#### DB 105-2 CONFORMITY WITH THE CONTRACT DOCUMENTS

All Work performed and all Material furnished must conform to the requirements of the Contract Documents.

When the Department's Project Manager finds the Materials furnished, Work performed, or the finished product not within reasonably close conformity with the Contract Documents, but that reasonably acceptable Work has been produced, the Department's Project Manager will determine to what extent the Work will be accepted and remain in place. If accepted, the Department's Project Manager will document the basis of determination by a Supplemental Agreement or Change Order which will provide for an appropriate adjustment in the Lump Sum Contract Price for such Work or Material as he deems necessary to conform to his determination based on engineering judgment.

In the event the Department's Project Manager finds the Materials, the Work performed, or finished product have resulted in an inferior or unsatisfactory product, the Work or Materials must be removed and replaced or otherwise corrected by and at the expense of the Design-Builder.

#### DB 105-3 COOPERATION WITH FEDERAL HIGHWAY ADMINISTRATION

If this Project is a federal-aid DB project, the Design-Builder acknowledges and agrees that Federal Highway Administration (FHWA) will have certain approval rights with respect to the Project (including rights to approve the Project design), as well as the right to provide certain oversight and technical services with respect to the Project. The Design-Builder shall cooperate with FHWA in the reasonable exercise of FHWA's duties and responsibilities in connection with the Project.

#### **DB 105-4 COOPERATION WITH UTILITIES**

The Design-Builder shall consider the potential impact of utilities on the construction during design. The Indicative Plans, if any, provided in Appendix B – Indicative Plans of Part 4 – Request for Proposals (RFP) Plans identify some utilities in the Project corridor (primarily along the intersecting highways). The Design-Builder may choose to adjust the design and construction as needed to avoid any utility conflicts and/or the need for relocation of any utilities. However, the Design-Builder will be responsible for resolving the relocation of any utility conflicts in accordance with LA DOTD policies and procedures so that there is no loss of service during the Contract period. The Design-Builder shall adjust the design and construction as needed to avoid any utility conflicts and/or the need for relocation of any utilities.

It is agreed that the Design-Builder has considered in its Proposal all permanent and temporary utility appurtenances in their present or proposed relocated positions and that no additional compensation will be allowed for delays, inconvenience, or damage sustained due to interference from the said utility appurtenances or the operation of moving them. Further information is provided in the Performance Specifications (*see* Part 3 – Design Criteria and Performance Specifications, Appendix A – Performance Specifications, Utility Performance Specification).

When the Design-Builder's Work involves excavating or underground demolition activity, the Design-Builder is required to reach Louisiana One Call prior to starting any Work, by calling (225) 275-3700 or toll-free (800) 272-3020 or by facsimile (225) 272-1967 in order to comply with the Louisiana Underground Utilities and Facilities Damage Prevention Law.

# DB 105-5 COOPERATION BETWEEN THE DESIGN-BUILDER AND OTHER LOUISIANA DEPARTMENT OF TRANSPORTATION AND DEVELOPMENT CONTRACTORS

The LA DOTD reserves the right to contract for and perform additional work on or near the Site covered by this Contract.

When separate contracts are let within, adjoining, or adjacent to the limits of this Project, the Design-Builder and each other contractor must conduct its work not to hinder the progress of work by other contractors and must cooperate with each other as directed.

The Design-Builder shall arrange the Work and shall place and dispose of Materials not to interfere with the operation of other LA DOTD contractors within, adjoining, or adjacent to the limits of the Project. The Design-Builder shall acceptably join the Work with that of other LA DOTD contractors and shall perform the Work in proper sequence to that of the others and without causing disruption or delay to the schedule of Project completion.

The Design-Builder shall assume all liability, financial or otherwise, in connection with the Contract and shall hold the LA DOTD harmless and indemnify the LA DOTD from all damages or claims that may arise because of inconvenience, delay, or loss experienced by the Design-Builder or caused to other LA DOTD contractors due to the presence and operations of other contractors working within, adjoining, or adjacent to the limits of the Project.

#### **DB 105-6 LOAD RESTRICTIONS**

The Design-Builder, Subcontractors, or suppliers must observe legal load restrictions when hauling Equipment or Materials on public Roads beyond Project limits. A special permit does not decrease the Design-Builder's liability for damage.

Except for specified Equipment, the Design-Builder shall obtain the Department's Project Manager's written permission to exceed legal load limits within the Project limits. Operating Equipment or hauling loads that may damage Structures, Roadway, utilities, and or any construction is prohibited unless protective measures are taken by the Design-Builder. *See* also Part 3 – Design Criteria and Performance Specifications, Appendix A – Performance Specifications, Utility Performance Specification.

#### **DB 105-7** MAINTENANCE DURING CONSTRUCTION

The Design-Builder shall satisfactorily maintain the entire area within the ROW limits of the Project, from the effective date of the Notice to Proceed (NTP) until the date of Final Acceptance. Adjacent and parallel Roadways within the Project limits not affected by construction activities or diversion of traffic will not be the maintenance responsibility of the Design-Builder. This maintenance responsibility includes, but is not necessarily limited to, maintaining drainage (sediment from construction must be removed so as not to block drainage outside of the ROW), periodic mowing of roadside vegetation, and removing of debris to the satisfaction of the Department's Project Manager, as well as such striping, patching, and shoulder maintenance which will provide safe and convenient conditions at all times for the public. The Design-Builder shall continuously and effectively satisfy its maintenance responsibilities with such Equipment and forces as may be necessary to maintain a safe and satisfactory condition for the duration of the Project. Further information is provided in Part 3 – Design Requirements and Performance Specifications, Appendix A – Performance Specifications, Maintenance during Construction Performance Specification.

#### DB 105-8 FAILURE TO MAINTAIN ROADWAY OR STRUCTURE

If the Design-Builder fails to comply with DB Section 105-7, the Department's Project Manager will immediately notify the Design-Builder in writing of such noncompliance. If the Design-Builder fails to remedy the condition within 24 hours after receipt of the written notice, the Department's Project Manager may immediately remedy the condition, and the cost thereof will be deducted from payments for the Work.

When the condition requires more immediate remedy due to hazard to life, health, and property, the Department's Project Manager may immediately remedy the condition and the costs thereof will be deducted from payments for the Work.

#### DB 105-9 DESIGN-BUILDER'S RESPONSIBILITY FOR WORK

The Design-Builder is responsible for carrying out the provisions of the Contract at all times, regardless of whether an authorized LA DOTD designated representative is present or not. Any Work or item that is, at any time, found to be not in compliance with the Contract will remain the responsibility of the Design-Builder and will be subject to such corrective measures that are approved in writing by the Design-Builder's Designer and accepted in writing by the Department's Project Manager.

# DB 105-10 LOUISIANA DEPARTMENT OF TRANSPORTATION AND DEVELOPMENT CONSULTATION AND WRITTEN COMMENT, APPROVALS, AND NON-CONFORMANCE REPORTS

Except for items specifically designated for "Approval" or "approval" in the Contract Documents, the LA DOTD's Consultation and Written Comment regarding reviews, observations, and/or inspections regarding design documents, Working Drawings, other required submittals, and construction means and methods must be considered and addressed by the Design-Builder. While the Design-Builder is not required to revise its Work in response to such comments, the Design-Builder must provide a timely written response to the Department's Project Manager regarding its disposition of the LA DOTD's comments, as well as a mutually acceptable solution to any issues raised by the LA DOTD's Consultation and Written Comment. Any issues raised during Consultation and Written Comment by the LA DOTD, if not properly addressed by the Design-Builder, could affect the LA DOTD's Final Acceptance of the Project.

Deficiencies, non-compliance, errors, and/or omissions will be documented by the LA DOTD in written Non-Conformance Reports (NCRs). The Design-Builder shall respond to and address issues covered by NCRs and shall bring the Work into compliance with Contract requirements, at the sole determination of the LA DOTD.

Approvals will only be given by the LA DOTD for those submittals or Work specifically identified in the Contract Documents as for "Approval" or "approval."

Consultation and Written Comments or Approval by the LA DOTD of design documents, Working Plans, other required submittals, activities/actions, construction means and methods, and/or the Design-Builder's construction detail does not relieve the Design-Builder of the full responsibility for providing adequate Quality Control (QC) measures and does not relieve the Design-Builder of providing proper and sufficient Material, Equipment, and labor to complete the Work in accordance with the Contract and the Design-Builder's plans and specifications.

#### **DB 105-11 MEETINGS**

The Design-Builder shall participate in meetings as indicated in this Section 105-11. The party leading the meeting must record minutes of all meetings and distribute them within five Working Days of the meeting. Meeting minutes must clearly identify the following:

- A) Action items and issues;
- B) The party responsible for the action item;
- C) The status of issues; and
- D) Due dates for identified action items.

Action items and issues must be retained on the minutes until the required action is completed and/or the issue is resolved.

#### **DB 105-11.1 Pre-Work Conference**

The Design-Builder's Project Manager will consult with the Department's Project Manager and arrange and lead a pre-work conference within five Calendar Days after NTP.

The Design-Builder shall be represented by all appointed key personnel. *See* DB Section 108-3 regarding the Design-Builder's key personnel.

The meeting will take place at a location determined by the Design-Builder's Project Manager in the Project vicinity, in the sole determination of the Department's Project Manager.

The agenda of the meeting must include the following items:

- A) Planned activity for the first 60 Calendar Days after Notice to Proceed;
- B) Submission of the list of intended Subcontractors:
- C) Submission of the Plans required under the Contract; and
- D) Submission of the Price Center (PC) forms for all PCs above PC5.

The Department's Project Manager or the Design-Builder may add other items to this agenda.

**DB Section 105** 

#### **DB 105-11.2 Proposal Concepts Evaluation Meetings**

The Department's Project Manager may consult with the Design-Builder and arrange and lead a Proposal concept evaluation meeting within 30 Calendar Days of NTP to discuss the concepts and ideas contained in other Proposals that may be incorporated into the Contract.

If requested by the Department's Project Manager, the Design-Builder shall prepare an estimate of effects (time and cost) to incorporate concepts included in other Proposals into the Contract.

Attendance at the meetings and the preparation of the estimate of effects must be at no increase in the Lump Sum Contract Price to the LA DOTD.

#### **DB 105-11.3 Design Mobilization Meeting**

The Design-Builder's Project Manager will consult with the Department's Project Manager and will arrange and lead a design mobilization meeting at the Designer-Builder's Project office prior to the Design-Builder's initiating design Work.

The agenda must be developed in consultation between the Department's Project Manager and the Design-Builder and prepared by the Design-Builder and must include the following:

- A) The organization for design;
- B) A review of qualifications of design Quality Control staff;
- C) A design workshop agenda (see DB Section 111-16);
- D) The location of design personnel;
- E) The design schedule and time allocations for Design Reviews; and
- F) Design Quality Control.

#### **DB 105-11.4** Site Mobilization Meeting

The Design-Builder's Project Manager will consult with the Department's Project Manager and arrange and lead a meeting at the Design-Builder's Project office prior to the Design-Builder's occupying any part of the site. The Design-Builder's key personnel who will be responsible for activities on the agenda must attend the meeting. *See* DB Section 108-3 for more information on the Design-Builder's key personnel.

The agenda must be developed in consultation between the Department's Project Manager and the Design-Builder and prepared by the Design-Builder and must include, but not be limited to, the following items:

- A) The use of premises by the Louisiana Department of Transportation and Development and the Design-Builder;
- B) Louisiana Department of Transportation and Development requirements;
- C) Temporary utilities and facilities;

- D) Security and "housekeeping";
- E) A Right-of-Way and construction survey;
- F) A schedule for establishing Work areas, temporary facilities, and facilities and Equipment for LA DOTD staff;
- G) Temporary works; and
- H) Plans for early construction, if any.

#### **DB 105-11.5 Progress Meetings**

Progress meetings must be held at least weekly throughout the progress of the Project. The Design-Builder shall prepare the agenda in consultation with the Department's Project Manager and distribute copies together with draft minutes of the previous meeting to all planned participants at least five Calendar Days prior to the meeting. The Design-Builder shall lead the meetings.

The Design-Builder's key personnel must attend the progress meetings. *See* DB Section 108-3 for more information on the Design-Builder's key personnel.

A typical agenda must include the following items:

- A) A confirmation of minutes of the previous meeting and matters arising at the previous meeting;
- B) A review of Work progress;
- C) Design problems and decisions;
- D) Field observations, problems, and decisions;
- E) Identification of issues affecting planned progress;
- F) Planned activities (design and construction) for the coming two week period;
- G) Maintenance of quality and Work standards;
- H) Safety;
- I) Environmental issues;
- J) Schedule updates (monthly);
- K) Maintenance of Traffic; and
- L) The status of Change Orders, if any.

#### **DB 105-11.6** Special Meetings

The Department's Project Manager may require special meetings at any time and that all or specified Design-Builder key personnel must attend. *See* DB Section 108-3 for more information on Design-Builder's key personnel.

DB Section 105

# STATE OF LOUISIANA

# I-10 & I-12 COLLEGE DR FLYOVER RAMP DESIGN-BUILD PROJECT

EAST BATON ROUGE PARISH

STATE PROJECT NO. H.013897 FEDERAL PROJECT NO. H013897

# **REQUEST FOR PROPOSALS**

February 11, 2020 CONFORMED COPY

**CONTRACT DOCUMENTS** 

**DB SECTION 106 – CONTROL OF MATERIALS** 







#### **DB SECTION 106**

#### CONTROL OF MATERIAL

#### DB 106-1 SOURCE OF SUPPLY AND QUALITY REQUIREMENTS

All Material used in the Work must meet the quality requirements described in the Contract, unless the same are altered by the Design-Builder's Proposal (*see* Part 6 – Design-Builder's Proposal). The Design-Builder shall comply with the Construction Quality Assurance Program for LA DOTD Design-Build Projects (CQAP) for the implementation of a Construction Quality Management Plan (CQMP) including, but not limited to, the timing of the workshop meetings, draft submittals, and acceptance. The CQMP shall document the source of raw Materials, fabrication or production plants, and other information and must be updated as the Design-Builder updates its sources of supply. Updates and changes shall be accepted by LA DOTD before its implementation and shall be done in accordance with the CQAP.

All costs of exploring and developing sources must be borne by the Design-Builder. When the Design-Builder elects to develop new, noncommercial Material sources, the requirements for environmental acceptability apply, and the Design-Builder shall conduct, document in the COMP, and submit to the LA DOTD's designated representative, all environmental resource studies and cultural resource studies. If the Design-Builder purchases Material, the requirements for environmental acceptability will not apply. However, if the Design-Builder negotiates with an owner of a commercial source to establish a Material source within the boundaries of an existing commercial source, and if the Design-Builder obtains the Material from the source with the Design-Builder's employees, then the environmental acceptability requirements identified for a noncommercial source apply. In addition, the LA DOTD may determine that certain commercial sources or specific areas within commercial sources known to have sensitive environmental, social, or cultural concerns may not, as a matter of public interest, be approved for use. This information, if available to the LA DOTD, will be stated in the Contract. If this information is not available until after the Proposal due date and the LA DOTD does not approve a commercial source or use of a specific area within a commercial source that was used by the Design-Builder to prepare its Proposal then the requirements of DB Section 104 apply. If the Design-Builder purchases Material from a Material source established for another project by another contractor working under contract to the LA DOTD, and if the Material source must be expanded beyond the area where environmental and cultural resource approvals have previously been obtained, then the requirements for environmental acceptability apply to the additional area.

The Design-Builder shall document in the CQMP that all sources meet Contract requirements regarding, among others, the following:

- A) Location;
- B) All lease agreements, purchase orders, or pit agreements made between parties involved with the pit owner or Supplier and the Design-Builder;

- C) Environmental acceptability. Environmental acceptability includes completing the environmental and cultural resource requirements of DB Section 107-12 and 107-26. The LA DOTD's designated representative will notify the Design-Builder when the requirements under DB Section 107-12 and/or 107-26 have been met. It may take up to 30 Calendar Days from the date copies of documentation are delivered to the LA DOTD's designated representative to obtain such notice. The requirements of DB Section 104-8.4 apply if the time needed to obtain regulatory approval exceeds statutory requirements;
- D) Plans for restoration after use of acceptable standards of contouring and revegetation; and
- E) Other information for materials as required by the CQAP including methods of verifying compliance with the specifications.

#### DB 106-2 SAMPLES AND TESTS

All Material and products proposed to be used in construction must be inspected, sampled, and tested by the Design-Builder, as described in the accepted Construction Quality Management Plan in accordance with the Construction Quality Assurance Program, DB Section 112, Appendices 112A and 112B, DB Section 113, and as indicated elsewhere in the Contract Documents. Whenever the Contract provides for "certification" or "approved list" as a basis of Final Acceptance, the LA DOTD reserves the right to conduct Verification sampling and/or testing of Material in any shipment prior to incorporation in the Work.

Test specimens must be removed from sampled items, prepared for testing, and shipped to the Design-Builder's laboratory in accordance with the Design-Builder's Quality Plan. The cost of all samples, and any other expenses incurred in making Material or products ready for inspection, sampling, and/or testing must be included in the Lump Sum Contract Price.

The expense of all Design-Builder performed reviews, inspections, sampling, and testing must be borne by the Design-Builder.

The expense of all LA DOTD verification reviews, inspection, sampling, and testing, including the shipment of samples by the most economical means, will be paid for by the LA DOTD unless specifically excluded elsewhere in the Contract Documents.

Material and products designated in the CQAP to require QC, Quality Acceptance by LA DOTD, verification inspection, sampling, and/or testing at the site of manufacture, production, and/or fabrication will be included in the CQMP with required information. The Design-Builder shall be responsible for activities, including QC inspection and QC documentation, necessary for qualification. The Design-Builder shall allow sufficient time and notification to the LA DOTD and the Construction Quality Control Firm (CQCF) in advance of beginning the Work in any mill, plant, shop, or other manufacturing location to allow time for scheduling the Design-Builder's CQCF QC activities and LA DOTD verification activities.

Material and products manufactured, produced, and/or fabricated outside of Louisiana must be made available within Louisiana in specifically defined lot quantities for the Design-Builder's QC and LA DOTD's verification, as required; inspection; sampling; and testing subsequent to manufacture, production, and/or fabrication. Such presentation within Louisiana will only be for Material and products whose conformance with the requirements of the Contract Documents may be determined, in the judgment of the Design-Builder, with concurrence of the LA DOTD's designated representative, by visual inspection and tests of specimens.

Such Material or products must be inspected not less than 30 Calendar Days prior to their intended shipment to the Project. All communications with the Design-Builder and the LA DOTD, written or verbal, must be in English. The instructions for the use of all Material and products, as well as all identifying information required by the Contract (i.e., labels, tags, and certifications) must be in English. Mechanical property measurements, dimensions, and all other numerical data must be in English units of feet, pounds, and seconds. All references to costs, charges, and prices must be in United States (US) dollars. No Material will be used until the Design-Builder has provided documentation in accordance with the CQMP and CQAP that the Material meets Contract requirements and the LA DOTD's designated representative has conducted and completed verification and such Material will be used only so long as the quality continues to meet Contract requirements. The LA DOTD's designated representative's initial findings regarding Material will in no way preclude further examination and testing of that Material at any time the LA DOTD's designated representative suspects that the Material is no longer properly represented by the initial sampling. Verification activities by the LA DOTD's designated representative at any time regarding any Materials will not bar its future rejection if it is subsequently found to be defective in quality or uniformity.

The Design-Builder shall furnish the names of companies from which it purchases Material which is inspected at manufacturing plants with the item number, the contract number, and the destination for each shipment of Material so ordered. If any part of the Contract is sublet, the Subcontractor must also conform to the foregoing requirements.

Plant inspection methods and procedures for sampling, testing, inspecting, and reporting must conform to that established by the LA DOTD in the CQAP, DB Section 112, Appendices 112A and 112B, and DB Section 113.

#### DB 106-3 CERTIFICATES

Certificates include Certificates of Analysis, Certificates of Compliance, and Certificates of Delivery. These certificates must be submitted as required by the CQAP prior to use of Materials for which the certificates are required. The certificates must be signed by the Materials manufacturer, the manufacturer of assembled Materials, or the Materials supplier.

Materials used on the basis of these certificates may be sampled and tested at any time. The fact that Material is used on the basis of a certificate will not relieve the Design-Builder of the

responsibility for incorporating Materials in the Work which conforms to the Contract requirements.

Distribution of certificates and requirements for further sampling and testing of certified materials must be as outlined in DB Section 112.

The LA DOTD reserves the right to refuse to permit the use of Materials on the basis of a certificate, or lack thereof.

#### DB 106-4 SUPPLIER PLANT INSPECTION

The Design-Builder is responsible for inspection of Material at the source, which is included in the Design-Builder's CQMP and Project CQAP. As part of the LA DOTD's Verification responsibilities, the LA DOTD's designated representative will likewise inspect activities and procedures at the source. Inspection activities that are undertaken by the LA DOTD at the source will meet the following conditions:

- A) The LA DOTD's designated representative must have the cooperation and assistance of the Design-Builder's Quality Manager and the producer with which the Design-Builder has contracted for Material;
- B) The LA DOTD's designated representative must have full entry at all reasonable times to such parts of the plant as may concern the manufacture or production of the Material being furnished;
- C) When required by the LA DOTD's designated representative, the Design-Builder shall arrange for such facilities as are necessary to adequately inspect the production or fabrication of the Material; and
- D) Adequate safety measures must be provided and maintained.

As part of its Verification responsibilities, the LA DOTD reserves the right to retest any Material before or during incorporation into the Work which had been tested and accepted by the Design-Builder at the source of supply, after the same has been delivered, and to provide Consultation and Written Comments and/or Non-Conformance Reports (NCR) on any Material that, when retested, does not meet the requirements of this Contract.

#### DB 106-5 FIELD LABORATORY

The Design-Builder shall furnish field laboratories and field offices in accordance with the COAP.

#### DB 106-6 MATERIAL STORAGE AND PLANT SITE

Materials must be stored to assure preservation of their quality and fitness for the Work. Stored Materials, even though inspected prior to storage, may again be inspected prior to their use in the

Work. Stored Materials must be located to facilitate their prompt inspection. Portions of the Right-of-Way (ROW) may be used for storage and for placing the Design-Builder's plant and Equipment. Additional space required must be provided at the Design-Builder's expense.

#### DB 106-7 HANDLING MATERIALS

Materials must be handled to preserve their quality and fitness for the Work. Materials must be transported from the storage site to the Work in tight vehicles constructed to prevent loss or segregation of Materials after loading.

#### DB 106-8 REJECTION

Material, which has either been rejected on the results of Design-Builder tests or as the result of LA DOTD's Verification sampling and testing, will not be re-sampled or retested unless otherwise agreed to by the LA DOTD. Rejected Material must be removed immediately from the site of the Work by the Design-Builder at its expense unless otherwise agreed to by the LA DOTD's designated representative. No rejected Material, the defects of which have been subsequently corrected, will be used until agreement to do so in writing by the LA DOTD has been received by the Design-Builder.

# DB 106-9 LOUISIANA DEPARTMENT OF TRANSPORTATION AND DEVELOPMENT FURNISHED MATERIAL

The Design-Builder shall furnish all Materials required to complete the Work, except those specified to be furnished by the LA DOTD.

Material furnished by the LA DOTD will be delivered or made available to the Design-Builder at the points specified.

The cost of handling and placing Materials after they are delivered to the Design-Builder will be considered as included in the Lump Sum Contract Price for the item in connection with which they are used.

The Design-Builder will be held responsible for Material delivered. Deductions will be made from payments for the Work to make good on any shortages and deficiencies, for any damage which occurs after such delivery, and for any demurrage charges.

# STATE OF LOUISIANA

# I-10 & I-12 COLLEGE DR FLYOVER RAMP DESIGN-BUILD PROJECT

EAST BATON ROUGE PARISH

STATE PROJECT NO. H.013897 FEDERAL PROJECT NO. H013897

### REQUEST FOR PROPOSALS

February 11, 2020 CONFORMED COPY

**CONTRACT DOCUMENTS** 

# DB SECTION 107 – LEGAL RELATIONS AND RESPONSIBILITY TO THE PUBLIC







#### **DB SECTION 107**

#### LEGAL RELATIONS AND RESPONSIBILITY TO THE PUBLIC

#### DB 107-1 LAWS TO BE OBSERVED

The Design-Builder shall keep informed of and comply with all federal, state, and local laws, ordinances, and regulations and all orders and decrees of bodies or tribunals having any jurisdiction or authority which affect those employed on the Work or which affect the conduct of the Work. The Design-Builder shall indemnify the state and its representatives against any claim or liability arising from violation of any such law, bylaw, ordinance, code, regulation, order, or decree, whether by the Design-Builder or the Design-Builder's employees, Subcontractors of any tier, or employees of Subcontractors of any tier.

Soil and soil moving Equipment operating in regulated areas will be subject to plant quarantine regulations. These regulations provide for cleaning soil from Equipment before it is moved from regulated areas to prevent spread of harmful agricultural pests from areas quarantined by the state or United States Department of Agriculture (USDA). Complete information may be obtained from the appropriate district office of the USDA Plant Protection Division.

In accordance with Executive Order Number JBE 2018-15, for any contract for \$100,000 or more and for any contractor with five or more employees, Design-Builder, or any Subcontractor, shall certify it is not engaging in a boycott of Israel, and shall, for the duration of this Contract, refrain from a boycott of Israel. The Louisiana Department of Transportation and Development (LA DOTD) reserves the right to terminate this Contract if the Design-Builder, or any Subcontractor, engages in a boycott of Israel during the term of the Contract.

When LA DOTD is the contracting agency, any litigation arising under or related to the Contract or the award thereof must be instituted in the 19th Judicial District Court in and for the Parish of East Baton Rouge, State of Louisiana.

#### DB 107-2 PERMITS AND LICENSES, TAXES, AND INSURANCE

#### **DB 107-2.1** Permits and Licenses

The Design-Builder shall procure temporary permits and licenses for the Work; pay charges, fees, and taxes; and give notices necessary to due and lawful prosecution of the work.

#### DB 107-2.2 Insurance

The Design-Builder shall maintain, at a minimum, the following insurance coverages:

A) Professional liability coverage with combined single limits of \$3 million per claim and \$6 million aggregate during the period starting on the date of Notice to Proceed

- (NTP) and ending on the Final Acceptance date. The policy must have a retroactive date no later than the date on which the Request for Proposals (RFP) was issued and must have a five year extended reporting period with respect to events which occurred but were not reported during the term of the policy. The policy must protect against any negligent act, error, or omission arising out of the professional services that includes coverage for acts by others for whom the Design-Builder is legally responsible. The policy must apply to the activities of all design, engineering, and construction management professionals assigned to the Project;
- B) Workers Compensation insurance shall be in compliance with the Workers Compensation law of the State of Louisiana. Employers Liability is included with a minimum limit of \$500,000 per accident/per person/per disease. If work is to be performed over water and involves maritime exposure, applicable LHWCA, Jones Act, or other maritime law coverage shall be included and the Employers Liability limit increased to a minimum of \$1,000,000. For the coverage provided in this DB Section 107-2.2(B), the Design-Builder's insurer will have no right of recovery or subrogation against the State of Louisiana or the LA DOTD;
- C) Commercial General Liability (CGL) insurance with a combined single limit per occurrence for bodily injury and property damage. The aggregate loss limit must be on a per project basis. This insurance must include coverage for bodily injury fire legal liability, premises-operation; broad form contractual liability; products and completed operation; use of contractors and subcontractors; personal injury; broad form property damage; and explosion, collapse, and underground (XCU) coverage. The required limits must be not less than \$3 million per occurrence, with annual aggregates of \$6 million. A "claims made" police will not be accepted. The policy must include products and completed operations extended coverage for a minimum of five years following Final Acceptance. If the Design-Builder's CGL insurance or other form with a general aggregate limit and products and completed operations aggregate limit is used, then the annual aggregate limits must apply separately to the Project, or the Design-Builder may obtain separate insurance to provide the required limit which must not be subject to depletion because of claims arising out of any other project or activity of the Design-Builder. Any such excess insurance must be at least as broad as the Design-Builder's primary insurance;
- D) Umbrella excess coverage for its excess coverage for CGL, with required limits of not less than \$5 million per occurrence, with annual aggregates of \$10 million. This limit of liability must apply "collectively" and not "separately" for the Design-Builder and Subcontractors on the Project The insurance must apply separately to each insured and additional insured against whom a claim is made or suit is brought, except with respect to the aggregate limits of the insurer's liability;
- E) A separate Owner's Protective Liability (OPL) policy must be supplied by the Design-Builder naming the LA DOTD and the State of Louisiana as named insureds. The required combined single OPL limit amount must be \$10 million;

- F) Environmental liability insurance during the period starting on the date of issuance of the NTP to design the improvements and ending on the date of Final Acceptance, with a five year extended reporting period with respect to events which occurred but were not reported during the term of the policy. The policy must cover professional errors and omissions related to environmental remediation Work performed by, and environmental losses resulting from, the Design-Builder or its Subcontractors and any Persons for whom the Design-Builder is legally or contractually responsible. The environmental liability limit must be \$2 million per claim made;
- G) Business automobile liability insurance with a combined single limit per occurrence for bodily injury and property damage, with respect to liability arising out of the acts or omissions of the Design-Builder, its Subcontractors, and any Persons for whom the Design-Builder is legally or contractually responsible, whether occurring on or off of the Site. This insurance must include bodily injury and property damage coverage arising from the ownership, maintenance, or use of all owned/leased automobiles, hired automobiles, and non-owned automobiles used in the performance of the of the Work, including loading and unloading. The required combined single limit amount of insurance must be \$1 million; and
- If this Project includes work within a railway ROW, Railroad Protective Liability H) Insurance must be purchased on behalf of the railway by the Design-Builder. The standards for Railroad Protective Liability Insurance must be in accordance with provisions of the Federal Aid Policy Guide (FAPG) Part 646 as amended. The limits of liability must be as follows: Combined Single Limit for Bodily Injury Liability, Property Damage Liability, and Physical Damage to Property: \$2 million per occurrence with an aggregate of \$6 million for the term of the policy. The Design-Builder shall furnish to the railway the Railroad Protective Liability Insurance Policy and certificates evidencing the CGL coverage required above. The Railroad Protective Liability Insurance Policy and insurance certificates must be approved by the railway before any Work may be started on the railway's property by the Design-Builder or its Subcontractors. In addition, the Design-Builder shall furnish evidence of commitment by the insurance company to notify the railway and the Department's Project Manager in writing of any material change, expiration, or cancellation of the policy not less than 30 Calendar Days before such change, expiration, or cancellation is effective. The insurance specified must be kept in force until Final Acceptance of the Contract.

The following must be included as provisions in each policy:

The insurance company(ies) issuing the policy(ies) must have no recourse against the State of Louisiana and the LA DOTD for payment of any premiums or for assessments under any form of the policy; and

3

2) Any and all deductibles and self-insured retentions in the above described insurance policy(ies) must be assumed by and be at the sole risk of the Design-Builder.

Insurance is to be placed with insurance companies authorized in the State of Louisiana with an A. M. Best's rating of A-: VI or higher. This rating requirement may be waived for Workers' Compensation coverage only.

Should any policies be canceled, the Design-Builder shall immediately notify the Louisiana Department of Transportation and Development.

Upon failure of the Design-Builder to furnish, deliver, and maintain such insurance as required or provide proof of insurance on a yearly basis or as requested by the LA DOTD, this Contract, at the election of the LA DOTD, may be immediately declared suspended, discontinued, or terminated or payment on Price Center (PC) 1 may be suspended until the Design-Builder provides evidence of compliance. Failure of the Design-Builder to maintain any required insurance will not relieve the Design-Builder from any liability under the Contract, nor will the insurance requirements be construed to conflict with the obligations of the Design-Builder concerning indemnification under this DB Section 107-2.2.

The Design-Builder is responsible for requiring and verifying that all Subcontractors working on the Project maintain appropriate types and levels of insurance coverage.

# **DB 107-2.2.1** Verification of Coverage

#### A) Policies

Concurrently with the Design-Builder's execution hereof, the Design-Builder shall deliver to the LA DOTD the following items:

- 1) A certificate of insurance with respect to each policy required to be provided by the Design-Builder under this DB Section 107-2.2; and
- 2) Copies of all endorsements to the policies that set forth the required additional insureds and other amendments to the policy forms.

The LA DOTD will have no duty to pay or perform under this Contract until such certificate(s) and endorsements, in compliance with all requirements of this DB Section 107-2.2, have been provided. Upon the LA DOTD's request, certified, true, and exact copies of each of the insurance policies (including renewal policies) required under this DB Section 107-2.2 must be provided to the LA DOTD.

# B) Renewal Policies

The Design-Builder shall promptly deliver to the LA DOTD a certificate of insurance and copies of all endorsements with respect to each renewal policy, as necessary to demonstrate the maintenance of the required insurance coverages for

the terms specified herein. Such certificate must be delivered not less than 45 Calendar Days prior to the expiration date of any policy and must bear a notation evidencing payment of the premium therefor. If requested by the LA DOTD from time to time, certified duplicate copies of the renewal policy must also be provided.

#### **DB 107-2.2.2 Endorsements and Waivers**

All insurance policies required to be provided by the Design-Builder hereunder must contain or be endorsed to comply with the following provisions, provided that, for the Workers' Compensation policy, only the following clauses (D) and (F) are applicable:

- A) For claims covered by the insurance specified herein, said insurance coverage must be primary insurance with respect to the insureds, additional insureds, and their respective members, directors, officers, employees, agents, and consultants and must specify that coverage continues notwithstanding the fact that the Design-Builder has left the Site. The Design-Builder's insurance policies shall protect both parties and shall be the primary coverage for any and all losses that occur under the Contract. Any insurance or self-insurance maintained by the State of Louisiana or the LA DOTD shall be excess and non-contributory of the Design-Builder's insurance;
- B) Any failure on the part of a named insured to comply with reporting provisions or other conditions of the policies, any breach of warranty, any action or inaction of a named insured or others, any foreclosure relating to the Project, or any change in ownership of all or any portion of the Project must not affect coverage provided to the other insureds or additional insureds (and their respective members, directors, officers, employees, agents, and consultants);
- C) The insurance must apply separately to each insured and additional insured against whom a claim is made or suit is brought, except with respect to the aggregate limits of the insurer's liability;
- D) Each policy must be endorsed to state that coverage will not be suspended, voided, canceled, modified, or reduced in coverage or in limits except after 30 Calendar Days' prior written notice by certified mail, return receipt requested, has been given to the LA DOTD. Such endorsement must not include any limitation of liability of the insurer for failure to provide such notice;
- E) All endorsements adding additional insureds to required policies must be on a form providing additional insureds with coverage for "completed operations";
- F) Each policy must provide coverage on an "occurrence" basis and not a "claims made" basis (with the exception of professional liability policies); and
- G) The CGL insurance policy must be endorsed to state that coverage for Subcontractor employees will not be excluded.

### DB 107-2.2.3 Commercial Unavailability of Required Coverages

If, through no fault of the Design-Builder, any of the coverages required in this DB Section 107-2.2 (or any of the required terms of such coverages, including policy limits) become unavailable or are available only with commercially unreasonable premiums, the LA DOTD will work with the Design-Builder to find commercially reasonable alternatives to the required coverages that are acceptable to the LA DOTD. The Design-Builder shall not be entitled to any increase in the Lump Sum Contract Price for increased costs resulting from the unavailability of coverage and the requirement to provide acceptable alternatives. The LA DOTD will be entitled to a reduction in the Lump Sum Contract Price if it agrees to accept alternative policies providing less than equivalent coverage, based on other evidence of insurance premiums as of the Proposal due date. The LA DOTD's right to a reduction in the Lump Sum Contract Price as set forth in the preceding sentence will be without regard to the insurance costs expended by the Design-Builder for the less than equivalent coverage or on other insurance required under this DB Section 107-2.2.

#### **DB 107-2.2.4 Prosecution of Claims**

Unless otherwise directed by the LA DOTD in writing, the Design-Builder shall be responsible for reporting and processing all potential claims by the LA DOTD or Design-Builder against the insurance required to be provided under this DB Section 107-2.2. The Design-Builder agrees to report timely to the insurer(s) any and all matters which may give rise to an insurance claim and to promptly and diligently pursue any and all insurance claims on behalf of the LA DOTD, whether for defense or indemnity or both. The LA DOTD agrees to promptly notify the Design-Builder of the LA DOTD's incidents, potential claims, and matters which may give rise to an insurance claim by the LA DOTD, to tender its defense or the claim to the Design-Builder, and to cooperate with the Design-Builder as necessary for the Design-Builder to fulfill its duties hereunder.

# DB 107-2.2.5 Louisiana Department of Transportation and Development's Right to Remedy Breach by the Design-Builder

If the Design-Builder or any Subcontractor fails to provide insurance as required herein, the LA DOTD will have the right, but not the obligation, to purchase such insurance or to suspend the Design-Builder's right to proceed until proper evidence of insurance is provided. Any amounts paid by the LA DOTD will, at the LA DOTD's sole option, be deducted from amounts payable to the Design-Builder or reimbursed by the Design-Builder upon demand, with interest thereon from the date of payment by the LA DOTD to the reimbursement date, at the maximum rate allowable under applicable law. Nothing herein will preclude the LA DOTD from exercising its rights and remedies under DB Section 108-8 as a result of the failure of the Design-Builder or any Subcontractor to satisfy the obligations of this DB Section 107-2.2.

#### DB 107-2.2.6 Disclaimer

The Design-Builder and each Subcontractor has the responsibility to make sure that their insurance programs fit their particular needs, and it is their responsibility to arrange for and secure any insurance coverage which they deem advisable, whether or not specified herein.

#### DB 107-3 PATENTED DEVICES, MATERIALS, AND PROCESSES

If the Design-Builder uses any design, device, Material, or process covered by patent or copyright, the Design-Builder shall be responsible for such use. The Design-Builder and Surety must indemnify the state and any affected third party or political subdivision from claims for infringement due to the use of any such patented design, device, Material, or process or any trademark or copyright and must indemnify the state for any costs, expenses, and damages due to any infringement during prosecution or after completion of the Work.

If the Design-Builder submits proposed plans, specifications, manufacturer's data, or any other information or documents to the LA DOTD for any purpose which may be protected by copyright or trade secret protection, the Design-Builder shall first obtain permission or license from the licensor or any other party having a proprietary interest in such documents or information and shall hold harmless, indemnify, and defend the LA DOTD at the Design-Builder's sole cost from any damages, expenses, or actions arising out of or related to use by the LA DOTD of information or documents supplied by the Design-Builder to the LA DOTD.

#### DB 107-4 RESTORATION OF SURFACES OPENED BY PERMIT

The right to construct or reconstruct any utility services in the Highway or to grant permits for same, at any time, is reserved by the LA DOTD for proper authorities of the municipality in which the Work is done and the Design-Builder shall not be entitled to damages either for digging up of the Highway or delays occasioned thereby.

When an individual, corporation, or any other legal entity is authorized through an executed permit from the LA DOTD, the Design-Builder shall allow parties bearing such permits to make openings in the Highway. The Design-Builder shall, when ordered, make all necessary repairs due to such openings. Payment for such work will be made as Extra Work or as provided in this Contract and will be subject to the same conditions as original Work performed.

#### DB 107-5 SANITARY CODE AND SAFETY PLAN

The Design-Builder shall not require any worker to Work under conditions which are unsanitary, hazardous, or dangerous to health or safety. The Design-Builder shall maintain the Work in a sanitary, safe, and non-hazardous condition.

The Design-Builder shall provide and maintain in a neat, sanitary condition, restrooms and other such accommodations for use of employees and LA DOTD personnel. Such facilities must comply with requirements of the state and local Boards of Health or other bodies or tribunals having jurisdiction.

### DB 107-5.1 Design-Builder's Safety Obligations

The Design-Builder shall perform all actions necessary for safety and be solely and completely responsible for conditions on the site, including safety of all persons and property on the site during the Contract. This requirement applies continuously for the duration of the Contract and will not be limited to normal business hours or other time constraints or be reduced or diminished in any way because the Design-Builder is not given sole possession of the site. The Design-Builder is fully responsible for the safety of workers engaged upon the Project and all other persons working at or visiting the site and the protection of the public in the vicinity.

# DB 107-5.2 Design-Builder's Safety Plan

The Design-Builder shall submit a written Project-specific Safety Plan which documents the Design-Builder's safety policy and which identifies and addresses specific health and safety concerns to be encountered on the Project to the LA DOTD for review and Approval. Before the Work begins, and periodically throughout the Project, the Design-Builder's Project supervision staff must meet with the Department's Project Manager to review and discuss the status of safety issues on the Project. An appropriate notice must be posted at the job site that the Project's Safety Plan is available for examination by any worker employed on the Project.

The Design-Builder shall implement, review, and update the Safety Plan and introduce a program for assuring that the Safety Plan is followed at all times. The Design-Builder shall coordinate with all authorities and relevant entities as necessary to ensure compliance with the Safety Plan.

The Department's Project Manager or designated representative will monitor and audit the Design-Builder's safety performance.

The Design-Builder's Safety Plan must provide for the following:

- A) Planning, management, and design to avoid hazards;
- B) Detection of potential hazards;
- C) Timely correction of hazards;
- D) Dedication to the protection of the public and the workers;
- E) Active participation of all persons involved with the Contract;
- F) Dedicated safety staff;
- G) Liaison with the Louisiana Department of Transportation and Development's safety monitoring staff; and
- H) Safety training and safety meetings.

The Design-Builder shall ensure that all its employees and those of the Subcontractors of any tier (including labor-only) are under an obligation at all times to fully conform to the provisions of the Safety Plan. In the event that the Design-Builder's employees or its Subcontractors fail to conform

to the provisions of the Safety Plan, the Design-Builder shall take appropriate disciplinary measures. Such measures will include suspension, removal of offending employees from the site, and dismissal. The obligations and requirements of this DB Section 107-5.2 must be included in the terms and conditions of employment of all employees of the Design-Builder and all Subcontractors of any tier, including labor-only Subcontractors.

# **DB 107-5.3** Content of the Safety Plan

The Safety Plan must be comprehensive and include all required actions, activities, rules, and mitigation relative to the safety of the Work. It must include the following items:

- A) A policy statement indicating the Design-Builder's commitment to safety, goals stated as maximum lost hours, and no loss of life goals;
- B) Identification of LA DOTD and Design-Builder safety officers, including responsibility definitions, an organization chart, reporting procedures, safety inspection procedures, and audit programs;
- C) References to all applicable governmental rules;
- D) An education and training plan for required training for all workers, including a separate program and Hazardous Materials communications plan for workers involved with hazardous and contaminated substances remediation, required toolbox meetings, and required posting of information;
- E) Procedures to address Project health and safety concerns, including housekeeping, Material handling and storage, personal protective equipment, wall and floor openings, scaffolds, ladders, welding, flame cutting, electrical Equipment, lock-out or tag-out, motor vehicles, heavy Equipment, small tools, concrete forms, steel erection, cranes and hoisting, Work platforms, fire prevention and protection, sanitation, confined space entry, blasting and explosives, and other items;
- F) Industrial hygiene, including respiratory protection, noise, Hazardous Materials, and lists of hazardous chemicals present;
- G) Fire protection and prevention;
- H) Emergency and rescue procedures, including detailed procedures for all types of emergencies, such as, medical, fire, chemical spill, property damage, bomb threat, severe weather, flooding, explosion, and earthquakes;
- I) Incident investigation, reporting, and record keeping;
- J) Policy for substance abuse;
- K) Security provisions;
- L) Safety requirements and procedures for surveyors and engineering personnel conducting site investigations and verification sampling and testing; and
- M) Procedures for compelling worker compliance with health and safety requirements.

The Safety Plan must contain a list of the detailed safety procedures to be followed. Safety procedures must be prepared separately for individual activities and these detailed procedures must be appendices to the Safety Plan.

Certain of these items may be submitted in the format of the Design-Builder's health and safety program, with the Project's Safety Plan limited to Project-specific issues.

The Design-Builder shall be responsible for ensuring that each Subcontractor employed on the Project complies with this requirement. The Design-Builder shall provide to the LA DOTD a Project Safety Plan covering all Work to be done by a specific Subcontractor prior to that Subcontractor starting Work. As an alternative, the Design-Builder may provide a certification that all activities performed by, and workers employed by, Subcontractors will be subject to the Design-Builder's Project Safety Plan. Submission of the required Project Safety Plan by the Design-Builder and its acceptance by the LA DOTD will not be construed to imply approval of any particular method or sequence for addressing health and safety concerns or to relieve the Design-Builder from the responsibility to adequately protect the health and safety of all workers involved in the Project as well as any members of the public who are affected by the Project.

# DB 107-5.4 Submittal of the Safety Plan

Prior to the start of any field Work or construction, the Design-Builder shall submit its Safety Plan to the Department's Project Manager for written Approval. Upon receipt of Approval, the Design-Builder shall issue the complete Safety Plan, which will be based on the Design-Builder's Safety Plan along with the incorporated comments of the Department's Project Manager and any other required updating. The Safety Plan will be a controlled document to be issued by the Design-Builder to, at least, the following persons:

- A) The Department's Project Manager;
- B) The Louisiana Department of Transportation and Development's designated representative(s);
- C) The Louisiana Department of Transportation and Development's safety monitoring coordinator;
- D) The Design-Builder's Project Manager;
- E) The Design-Builder's Safety Manager; and
- F) Subcontractors of any tier, including labor-only Subcontractors.

Other controlled copies will be distributed as determined by the Design-Builder and the Department's Project Manager. Uncontrolled copies will be issued as considered necessary by the Design-Builder.

The Design-Builder shall maintain a traceable record of the issuance of the controlled copies including numbering and acknowledgement of receipt. Revisions of the Safety Plan must be issued to all recipients of the controlled copies and managed in the same way as the controlled copies.

### **DB 107-5.5** Revisions to the Safety Plan and Procedures

The Department's Project Manager may require a revision to the Safety Plan or any safety procedure in order to ensure compliance with the Contract. The Design-Builder shall, following discussion with the Department's Project Manager, issue such revision within 30 Calendar Days of receipt of the instruction. A revision must include additions, omissions, or revisions, as applicable.

The Design-Builder shall review the Safety Plan and any safety procedure in order to revise it in accordance with activities and experiences on the site. Such revision, from time to time, will enhance the standards of safety being implemented on the site. At the very least, procedures must be reviewed and new procedures issued whenever the character or extent of any activity is changed or a new activity of a different nature is introduced which necessitates such revision.

In addition to such revision, the Design-Builder shall make a formal review of the Safety Plan once every 12 months on or near the anniversary of NTP. Such formal review must consider all matters pertaining to safety planning and implementation, including, accident reports, inspections, audits, suggestions from meetings, and other sources, such as, the Department's Project Manager and hazard analysis reviews. Within seven Calendar Days of finishing this review, the Design-Builder shall issue a review report to the Department's Project Manager, giving the conclusions of the review and identifying the revisions to be made to the Safety Plan.

Within 30 Calendar Days of the issue of the review report, the Design-Builder shall issue a revised Safety Plan for review and written Approval by the Department's Project Manager.

### DB 107-5.6 The Design-Builder's Safety Organization

The Design-Builder shall designate a member of its board of directors, if it is a corporation or a Joint Venture (JV), or a principal of its organization who will be responsible and directly accountable to the LA DOTD in all matters concerning safety. The Design-Builder shall also require the Design-Builder's Project Manager to be responsible and directly accountable to this designated safety board member or principal in all matters concerning construction safety.

The Design-Builder shall appoint, within 30 Calendar Days of NTP, a Safety Manager whose Project duties will be solely connected with the safety aspects of the Project and who will report directly to the designated safety board member or principal. Such an appointment will be subject to written acceptance by the Department's Project Manager. The Safety Manager will implement, maintain, and monitor compliance with the Safety Plan and all safety procedures, and be based full-time at the site. The Safety Manager must be a Work Zone Safety Supervisor as certified by any agency or firm approved by the LA DOTD. The Safety Manager must have a minimum of ten years of experience in a work zone safety technician or supervisor capacity on roadway and bridge construction projects similar in scope and complexity as this Project.

The Design-Builder shall provide and maintain an organizational structure that will ensure the effective control of the Project's safety assurance tasks by the Design-Builder's safety staff. Such

staff must be engaged solely in safety assurance. Responsibilities and task subdivision must be clearly identified in the Safety Plan, and must show direct lines of communication and reporting between the Design-Builder's Safety Manager and the designated safety board member or principal and between the Design-Builder's Safety Manager and the Design-Builder's Project Manager.

The Design-Builder shall not remove the appointed Safety Manager without the prior written consent of the Department's Project Manager. The Design-Builder shall nominate any replacement at the same time consent is sought.

If the Safety Manager is removed, a suitably qualified and immediately available replacement must be proposed to the Department's Project Manager for Approval within 14 Calendar Days of receipt of the notice requiring the removal.

The Design-Builder shall provide adequate numbers of supporting staff for the Safety Manager, in the sole determination of the LA DOTD, including a deputy to act in his/her absence.

The Design-Builder shall not commence any Work on the site until the Safety Manager has been appointed and accepted by the Department's Project Manager and has commenced duties on the site.

The Design-Builder shall ensure that all Subcontractors of any tier whatsoever, including laboronly Subcontractors, will provide adequate safety staff, as solely determined by the LA DOTD.

Each Subcontractor of every tier, including labor-only Subcontractors, must have a safety supervisor who has appropriate experience and training, as determined by the LA DOTD. Each Subcontractor safety supervisor must be responsible for implementing and maintaining its respective safety plan. Subcontractor safety supervisors must devote a substantial amount of their time to such duties. All Subcontractor safety plans must at all times conform to the Design-Builder's Safety Plan.

Breaches of the Design-Builder's Safety Plan or other conduct prejudicial to safety may be cause for the Department's Project Manager to require the removal of any employee, including the Design-Builder's Project Manager or Safety Manager, from the site.

The Design-Builder shall give authority to the Safety Manager and safety staff to issue stop orders that instruct employees of the Design-Builder and its Subcontractors of any tier, including laboronly Subcontractors, to cease operations and take urgent and appropriate action to make the site safe and prevent unsafe working practices or other infringements of the Safety Plan or breach of any governmental rules.

The Design-Builder shall require its Safety Manager to verify by inspection that the requirements of this DB Section 107-5 and the Design-Builder's Safety Plan and safety procedures are being strictly complied with. In the event of any non-compliance, the Safety Manager will forthwith issue an instruction to stop Work until the non-compliance is rectified. If the Design-Builder

considers the non-compliance to be of a minor nature implementation may be delayed 24 hours, with the LA DOTD's consent. If the Department's Project Manager states that such delay is acceptable, the Design-Builder may suspend implementing the instruction for 24 hours and resume working. During the 24-hour period, the Design-Builder must rectify the non-compliance.

No Work will be performed on site unless the Design-Builder's Safety Manager or designated deputy is on site. Work must not be performed at the site unless the specified safety supervisors are on the site.

The Design-Builder shall make provisions for local emergency service to respond to any emergencies or problems at the Project site and shall provide adequate emergency medical care to personnel working on the site. The Design-Builder shall also have personnel trained in First Aid and CPR at the Project site at all times that Work is on-going.

# **DB 107-5.7** Safety Considerations in Design

The Design-Builder shall identify and analyze the hazards and risks associated with the Work, including during construction and its ultimate use, and shall design the Work so as to eliminate, mitigate, or control such hazards.

#### **DB 107-6 SITE SECURITY**

### **DB 107-6.1** Requirements

The Design-Builder shall be responsible for the security of the site and the Work, including the facilities provided by the Design-Builder for the LA DOTD, from the date the Project is released to the Design-Builder until Final Acceptance. This includes the protection of offices, workshops, Equipment, Material, and the Work from damage by vandalism, flood, storm, fire, and theft.

The site must be adequately protected at all times to prevent unauthorized access onto the site, particularly to areas of high safety risk. This protection must include security fencing at areas of high safety risk to the public as well as areas with high risk of vandalism and other areas where necessary for the Design-Builder to fulfill obligations under the Contract. All necessary access for the public through the site must be adequately protected.

The Design-Builder shall provide adequate lighting and guarding at main security areas, such as, offices, facilities for the LA DOTD provided by the Design-Builder, Work areas, and storage yards.

The Design-Builder shall establish and maintain a system and people to control and guide visitors to and around the site.

### **DB 107-6.2** Site Security Plan

The Design-Builder shall prepare and submit to the Department's Project Manager, for written Approval, a Site Security Plan within 60 Calendar Days of NTP, describing the Design-Builder's procedures for securing the site. The Site Security Plan must include the security requirements described in DB Section 107-6.1. If the Department's Project Manager objects to the Site Security Plan, it must be amended so as to resolve all objections. The Design-Builder shall review and update the Site Security Plan on a regular basis, and provide copies of any changes to the Department's Project Manager.

# **DB 107-6.3 Reports**

The Design-Builder shall submit a security report, reporting any security-related incident, with the monthly progress report.

#### DB 107-7 PUBLIC CONVENIENCE AND SAFETY

The Design-Builder shall conduct the Work to assure the least possible obstruction to traffic. The Project site and haul routes must be kept reasonably free from dust and in such condition that the public can travel in safety.

When the Highway under construction is to be kept open for traffic, the subgrade and surfacing will be kept reasonably free from dust and in such condition that the public can travel in safety. Safety and convenience of the general public and the residents along the Work, and protection of persons and property, must be a primary responsibility of the Design-Builder.

When the Design-Builder works at night, adequate artificial lighting, signs, flaggers, or other traffic controls must be provided to protect workers, the Work, and the traveling public. If the Department's Project Manager finds that the night work is so hazardous as to preclude the beginning or require the discontinuing of such Work, the Design-Builder shall immediately cease all such operations.

### DB 107-8 NAVIGABLE WATERS AND WETLANDS

All Work in, over, or adjacent to navigable waters or wetlands must be conducted in accordance with rules and regulations of the United States (US) Army Corps of Engineers and US Coast Guard.

Navigable clearances on waterways must not be infringed upon, and existing navigable depths must not be impaired except as allowed by permits issued by the responsible agency.

The LA DOTD will obtain a permit from the US Coast Guard and US Army Corps of Engineers relative to approval of construction plans for bridges, causeways, embankments, dredging, and spoil disposal for Work in navigable waters or wetlands. The Design-Builder will be furnished a

copy of the permit and must comply with all provisions and conditions of the permit. When required by permit, upon completion and before Final Acceptance of the Project, the Design-Builder shall furnish the Department's Project Manager 8 by 10 inch color photographs of any Bridges from abutment to abutment, two photographs looking upstream and two looking downstream. The prints must be glossy finish, mounted on linen. These photographs will be furnished at no direct pay.

The Design-Builder shall prepare reproducible drawings complying with the standards of the US Coast Guard and the US Army Corps of Engineers showing falsework construction, test piles or other temporary pile driving operations, erection sequence, temporary navigational lighting, location of Equipment and barges in the navigable limits, and other drawings required by the permit agencies. Drawing sizes must be 8 by 10 1/2 inches with a one inch border on the top or short side. The drawings must be submitted to the Department's Project Manager for transmittal to the appropriate agency. Construction of falsework, test pile operations and erection, or operation of construction Equipment within the navigable limits must not commence until drawings are approved.

The Design-Builder shall display lights on Equipment operating, berthed, or moored in navigable streams, and provide temporary navigational lighting on temporary and permanent construction in the navigable limits as required by the US Coast Guard.

Should the Design-Builder sink, lose, or throw overboard any Material, machinery, or Equipment which may be dangerous to navigation, the Material, machinery, or Equipment must be immediately removed or recovered. The Design-Builder shall give immediate notice of such obstruction to proper authorities and, if required, shall mark or buoy such obstruction until it is removed.

The Design-Builder shall not deposit excavated material into the water way or wetland without a permit from the appropriate agency.

All operations in connection with the Work must be in accordance with permits, rules, and regulations of the US Army Corps of Engineers and the US Coast Guard. Deviations therefrom will be only by special permission or special permit which will be the responsibility of the Design-Builder. Failure of the Design-Builder to become familiar with the terms, conditions, and provisions of the permits, rules, and regulations applicable to the Work will not relieve the Design-Builder of responsibility under this Contract.

The Design-Builder shall conduct operations to cause minimum interference with marine operations. If such interference is necessary, the Design-Builder shall notify the Department's Project Manager, in writing, sufficiently in advance so that the LA DOTD may obtain approval from the US Coast Guard at least three weeks prior to said interference.

Copies of Louisiana Department of Transportation and Development-obtained permits are available from the Department's Project Manager.

Copies of any special permits obtained by the Design-Builder must be submitted immediately to the Department's Project Manager.

#### DB 107-9 BARRICADES AND WARNING SIGNS

The Design-Builder shall provide, erect, and maintain necessary barricades, suitable lights, danger signals, signs, and other traffic control devices, including flaggers, and shall take all necessary precautions for protection of the Work and safety of the public. Highways closed to traffic must be protected by effective barricades. Suitable warning signs must be provided to direct traffic.

The Design-Builder shall erect and maintain warning signs in advance of any place on the Project where operations may interfere with traffic and at intermediate points where new Work crosses or coincides with an existing Road.

Barricades, warning signs, lights, temporary signals, and other protective devices must conform to the details shown on the plans and the Manual of Uniform Traffic Control Devices (MUTCD).

#### DB 107-10 USE OF EXPLOSIVES

Explosives must not be used without written approval. When explosives are used, the Design-Builder shall not endanger life or property. The use of explosives must be in compliance with all laws and ordinances. The Design-Builder shall be responsible for all damage resulting from the use of explosives.

Explosives must be securely stored, in compliance with all laws and ordinances. Such storage places must be clearly marked. When no local laws or ordinances apply, satisfactory storage must be provided no closer than 1,000 feet (304.8 meters) from any Road, building, or place of human occupancy.

The Design-Builder shall notify, in writing, each utility company, railroad, and affected property owner having facilities in proximity to the site of Work of the intention to use explosives. Such notices must be given sufficiently in advance to enable them to protect their property from damage.

# DB 107-11 PRESERVATION OF PUBLIC AND PRIVATE PROPERTY

The Design-Builder shall be responsible for preservation of public and private property and shall protect from disturbance and damage all land monuments, property line markers, or horizontal and vertical control monuments, such as, those established by the US Coast and Geodetic Survey, National Geodetic Survey, Louisiana Geodetic Survey, LA DOTD, US Army Corps of Engineers, or US Geological Survey.

Before removing and/or resetting any survey monuments, the Design-Builder shall give sufficient written advance notice to the Department's Project Manager for coordination with the appropriate

agency. The Design-Builder shall not disturb or move any such monument without written approval. The Design-Builder shall give immediate written notice to the Department's Project Manager of damage to survey monuments. The Department's Project Manager will designate the location and manner in which monuments are to be reset in accordance with current LA DOTD procedures.

The Design-Builder shall be responsible for damage to property during the Work due to any negligent act, omission, or misconduct in executing the Work, or due to defective Work or Materials. This responsibility will not end until Final Acceptance. However, Final Acceptance does not relieve the Design-Builder's obligations regarding damage to property pursuant to any guaranty or warranty under the terms of the Contract.

When damage is done to public or private property by the Design-Builder due to any negligent act, omission, or misconduct in execution of the Work, or in consequence of non-execution thereof by the Design-Builder, such property must be restored at the Design-Builder's expense to a condition similar or equal to that existing before such damage was done by repairing, rebuilding, or otherwise acceptably restoring as directed or making good such damage in an acceptable manner.

#### **DB 107-12 ENVIRONMENTAL PROTECTION**

The Design-Builder shall comply with federal, state, and local laws and regulations controlling pollution of the environment, including, air, water, and noise. The Design-Builder shall take precautions to prevent pollution of waters and wetlands with fuels, oils, asphalts, chemicals, or other harmful materials and to prevent pollution of the atmosphere from particulate and gaseous matter.

Construction operations in rivers, streams, lakes, tidal waters, reservoirs, canals, and other impoundments will be restricted to areas where it is necessary to perform filling or excavation to accomplish the Work and areas which must be entered to construct temporary or permanent Structures. As soon as conditions permit, streams and impoundments must be cleared of obstructions placed therein or caused by construction operations.

Frequent fording of streams with construction Equipment will not be permitted.

No residue from dust collectors or washers will be dumped into a stream.

Attention is further directed to the federal, state, and local air pollution control programs and their rules and regulations regarding air pollution, especially open burning, fugitive dust, and asphaltic concrete plant restrictions.

The Design-Builder shall maintain and operate Equipment to minimize noise and vibration. Engines must be equipped with properly functioning mufflers. The Design-Builder shall assure the activities near noise and vibration sensitive areas, such as, churches, hospitals, and schools, are not unduly disruptive.

#### **DB 107-13 SOIL EROSION**

The Design-Builder shall schedule and conduct its Work to minimize soil erosion and to minimize silting and muddying of streams, rivers, irrigation systems, impoundments (lakes and reservoirs), and lands adjacent to or affected by the Work. Construction of drainage facilities and performance of other Work which will contribute to the control of erosion and sedimentation must be carried out in conjunction with earthwork operations or as soon thereafter as practicable. The area of bare soil exposed at any one time by construction operations must be kept to a minimum. Prior to the start of the applicable construction, the Design-Builder shall submit to the Department's Project Manager for acceptance schedules for accomplishment of temporary and permanent erosion control Work as are applicable for clearing and grubbing, grading, Bridges, and other Structures at watercourses, construction, and paving. In addition, the Design-Builder shall also submit for acceptance at the same time its proposed method of erosion control on haul roads and borrow pits and its plan for disposal of surplus excavated Material. No Work will be started until the erosion control schedules and methods of operation have been accepted by the Department's Project Manager. If conditions change during construction, the Design-Builder may be required to submit a revised schedule for acceptance as directed by the Department's Project Manager. Whenever the Design-Builder's operations, carried out in accordance with the accepted erosion control schedule, result in a situation where appropriate temporary erosion control measures are not shown on the Design Plans the Design-Builder shall conduct the Work in accordance with Section 204 of the LA DOTD Standard Specifications. In carrying out the control measures under this Section 107-13, the Design-Builder shall be guided by, but not limited to, the following controls:

- A) When borrow Material is obtained from other than commercially operated sources, erosion of the borrow site must be so controlled both during and after completion of the Work that erosion will be minimized and minimal sediment will enter waterways, impoundments, or adjacent properties. Waste or spoil areas and construction roads must be located, constructed, and maintained in a manner that will minimize sediment entering waterways and impoundments. The Design-Builder shall submit grading plans for all borrow pits or areas or spoil or waste areas to the Department's Project Manager for acceptance prior to the start of Work on, or the use of, such areas. The grading plans must indicate the sequence of operations, temporary slopes, and other factors which may have an influence on erosion control;
- B) When Work areas or gravel pits are located in or adjacent to live waterways and impoundments, such areas must be separated from the rest of the waterway or impoundment by a dike or other barrier to minimize sediment entering a flowing waterway or impoundment. Care must be taken during the construction and removal of such barriers to minimize the muddying of a waterway or impoundment; and
- C) Water from aggregate washing or other operations containing sediment must be treated by filtration, settling basin, or other means sufficient to reduce the turbidity so as not to cause a substantial visible contrast to natural conditions.

No payment will be made for any labor, Material, or Equipment needed for soil erosion abatement as described above.

When it becomes necessary, the Department's Project Manager will inform the Design-Builder of unsatisfactory construction procedures and operations insofar as erosion control is concerned. If the unsatisfactory construction procedures and operations are not corrected promptly, the Department's Project Manager may suspend the performance of any or all of other construction until the unsatisfactory condition has been corrected, with all costs of such action(s) to be borne by the Design-Builder.

#### DB 107-14 AIR NAVIGATION

The Design-Builder shall obtain a permit (or a determination of no hazard to air navigation) from the Federal Aviation Administration (FAA) for all permanent Structures and temporary Structures (such as, equipment, falsework, or construction cranes).

The Design-Builder shall complete a separate FAA Notice of Proposed Construction or Alteration (*see* Appendix 107A – Federal Aviation Administration Notice of Proposed Construction or Alteration) for both the permanent Structure and any temporary Structures. The Design-Builder shall receive any appropriate approvals or clearances from the FAA pursuant to the Notice of Proposed Construction or Alteration prior to commencing with any construction on the Project in accordance with the notice. The FAA Notice of Proposed Construction or Alteration may be applied for electronically at the FAA's Web site, https://www.faa.gov/forms/index.cfm/go/document.information/documentID/186273, and using the E-filing area.

The Notice of Proposed Construction or Alteration must be submitted for review and approval to the FAA, with a copy to the Department's Project Manager. Construction and operations in connection with the Work for protection of aerial navigation must be in accordance with the approved permit or Notice of Proposed Construction or Alteration and applicable federal regulations. Failure of the Design-Builder to be familiar with applicable rules and regulations of the FAA will not relieve the Design-Builder of responsibility under this Contract.

#### **DB 107-15 DAMAGE CLAIMS**

The Design-Builder shall indemnify the LA DOTD and its officers and employees from all suits, actions, or claims brought because of injuries or damage sustained by any person or property due to operations of the Design-Builder or its Subcontractors, vendors, or suppliers; due to negligence in safeguarding the Work; due to use of unacceptable Materials in constructing the Work; due to any negligent act, omission, or misconduct of the Design-Builder or its Subcontractors, vendors, or suppliers; or because of claims or amounts recovered from infringements of patent, trademark, or copyright by the Design-Builder or its Subcontractors, vendors, or suppliers or from claims or amounts arising or recovered under the Workers' Compensation Act or other law, ordinance, order,

or decree. Any money due the Design-Builder as considered necessary by the LA DOTD for such purpose may be retained for use of the state or, in case no money is due, the Surety bond may be held until such suits, actions, or claims for injuries or damages have been settled and suitable evidence to that effect furnished to the LA DOTD, except that money due the Design-Builder will not be withheld when the Design-Builder produces satisfactory evidence that adequate Workers' Compensation, Public Liability, and Property Damage Insurance are in effect.

#### DB 107-16 OPENING SECTIONS TO TRAFFIC

Opening of sections of the Work to traffic prior to completion of the entire Contract may be desirable from a traffic service standpoint, or may be necessary due to conditions inherent in the Work or by changes in the Design-Builder's Work schedule, or may be required due to conditions or events unforeseen at the time of the Contract. Such openings must be made when directed and will not constitute acceptance of the Work nor a part thereof or a waiver of any provisions of the Contract.

The Contract will specify, insofar as possible, which sections will be opened prior to completion of the Contract. On any section opened by order of the Department's Project Manager, when not specified, the Design-Builder shall not assume any expense entailed in maintaining the Road for traffic. Such expense will be borne by the LA DOTD or compensated in accordance with DB Section 109-8. On portions of the Project which are ordered to be opened for traffic, in the case of unforeseen necessity not the fault of the Design-Builder, compensation for additional expense to the Design-Builder and allowance of additional time for completion of other Work on the opened portions of the Project will be as set forth in a Change Order mutually agreed on by the Department's Project Manager and the Design-Builder.

When the Design-Builder's progress is undesirably slow in completing shoulders, drainage Structures, or other features of the Work, the Department's Project Manager may notify the Design-Builder in writing and establish therein a reasonable period of time in which the Work is to be completed. If the Design-Builder fails to make a reasonable effort toward completion in this time period, the Department's Project Manager may order all or a Section of the Project opened to traffic. On such Sections ordered to be opened, the Design-Builder shall conduct the remainder of construction operations to cause the least obstruction to traffic and shall not receive any added compensation due to the added cost of the Work by reason of opening such Section to traffic.

On any Section opened to traffic under the foregoing conditions, whether specified in the Contract or opened by necessity of the Design-Builder's operations or unforeseen necessity, any damage to the Highway not attributable to traffic which occurs on such Section (except slides) will be repaired by the Design-Builder at no direct pay. Removal of slides must be done by the Design-Builder on a basis agreed to prior to removal of such slide.

#### DB 107-17 HAZARDOUS MATERIAL REPORTING AND CLEAN-UP OF SPILLS

The Design-Builder shall be responsible for reporting and cleaning up spills associated with construction of the Project, and shall report and respond to spills of Hazardous Materials such as gasoline, diesel fuel, motor oils, solvents, chemicals, toxic and corrosive substances, and other Material that are a threat to public health or the environment. The Design-Builder shall be responsible for reporting past spills encountered during construction and current spills not associated with construction. Reports must be made immediately to the Department's Project Manager if on state ROW or to the property owner if outside of state ROW. Unreported spills identified after construction and associated with construction of the Project will be cleaned up by the Design-Builder. Failure to report or respond to a spill will result in the Design-Builder bearing the full cost of remediation of clean-up of such unreported spills.

The LA DOTD will be responsible for any delay costs and expenses due to it or the Design-Builder making a new discovery of Hazardous Materials that are not identified in the Contract Documents. The Design-Builder is responsible for all costs and expenses, including delay costs and expenses, for all Hazardous Material spills that are identified in the Contract Documents or that are caused by the Design-Builder or any of its Subcontractors or the Design-Builder's or Subcontractor's employees or agents.

#### DB 107-18 DESIGN-BUILDER'S RESPONSIBILITY FOR THE WORK

Until Final Acceptance, the Design-Builder shall have the charge and care of the Work and shall take every precaution against damage to any part thereof by action of the elements, vandalism, or theft or from other cause, whether arising from execution or non execution of the Work. The Design-Builder shall rebuild, repair, restore, or pay for damages, including theft and vandalism, to the Work before Final Acceptance and shall bear the expense thereof, except for guard rail and permanent impact attenuators must be repaired as soon as possible after damage. If the Department's Project Manager determines that the Design-Builder's operation did not contribute to the damages, the LA DOTD will reimburse the Design-Builder for such repairs by force account in accordance with DB Section 109-8.1.2.

In case of suspension of Work, the Design-Builder shall be responsible for the Project. The Design-Builder shall take such precautions as necessary to prevent damage to the Project, maintain traffic, provide for normal drainage, and erect any necessary temporary Structures, signs, or other facilities at no direct pay. During such period of suspension, the Design-Builder shall acceptably maintain all living Material in newly established plantings, seedings, and soddings furnished under the Contract and shall take adequate precautions to protect new tree growth and other important vegetative growth against damage. Should suspension of the Work not be attributed to any actions of the Design-Builder, the Design-Builder shall be reimbursed for additional Work in accordance with DB Section 109-8.

#### DB 107-19 UTILITY PROPERTY AND SERVICES

The Design-Builder's operations adjacent to properties of railway and utility companies or adjacent to other property, damage to which might result in considerable expense, loss, or inconvenience, must not commence until after all arrangements necessary for the protection thereof have been made.

In the event of interruption of utility services due to accidental breakage or being exposed or unsupported, the Design-Builder shall promptly notify the proper authority and shall cooperate with such authority in restoration of service. If utility service is interrupted, continuous cooperation will be required until service is restored. No Work will be undertaken around fire hydrants until provisions for continued service have been approved by the local fire authority.

# DB 107-20 ACQUISITION AND CONVEYANCE OF REAL PROPERTY

The LA DOTD has identified property to be used for the Project, the boundaries of which are depicted in the Contract Documents.

Any additional ROW required due to design changes originated by the Design-Builder and deemed necessary by the LA DOTD will be acquired by the LA DOTD. Additional ROW acquisitions may cause Project delays. The LA DOTD will only be responsible for time and cost impacts associated with acquisition of additional ROW in the case of a Necessary Basic Project Configuration Change (*see* DB Section 104-8.2.2). If additional ROW is required for the Design-Builder's convenience or if additional ROW is needed for a reason other than a Necessary Basic Project Configuration Change, the LA DOTD will conduct the acquisition of the ROW, but the Design-Builder will be responsible for all costs and delays associated with the additional ROW and its acquisition.

The Design-Builder shall cooperate with the LA DOTD in the completion of Project design and identification of final ROW requirements and construction impacts. It is expected that the Design-Builder will identify any additional ROW needs no later than the Definitive Design Review for any affected Project component.

The Design-Builder shall coordinate with the LA DOTD regarding any design features that may impact properties, even though no property acquisition is contemplated. The intent is to avoid damages to properties not previously identified and addressed.

#### DB 107-20.1 Coordination

The Design-Builder shall not enter onto parcels until the Louisiana Department of Transportation and Development has obtained the legal right to do so.

### **DB 107-20.2** Change in Project Design

If the Design-Builder identifies additional parcels to be acquired and/or modifications to the ROW limits (fee takings, easements, or other property rights), the Design-Builder shall prepare and submit to the LA DOTD new or revised surveys, legal descriptions, ROW maps, and justification of the need for additional ROW. The LA DOTD will review the request, determine whether the proposed acquisition is appropriate and necessary, and notify the Design-Builder regarding the minimum time required to complete the acquisition. If the Design-Builder and LA DOTD agree to the additional acquisition, the Design-Builder shall prepare any additional documents necessary for the LA DOTD to proceed with the acquisition.

If the LA DOTD determines that the acquisition is appropriate and required for the Project, the LA DOTD will acquire the ROW in accordance with LA DOTD procedures and The Uniform Relocation Assistance and Real Property Acquisition Policies Act of 1970, subject to the conditions specified in this DB Section 107-20.2 regarding allocation of time and cost responsibilities.

### **DB 107-20.3** Temporary Construction Easements

The Design-Builder shall be responsible to identify, prepare, and submit to the LA DOTD new or revised surveys, legal descriptions, ROW maps, and justification of the need for the acquisition of all temporary construction easements not previously obtained by the LA DOTD at no change in Contract Time or Lump Sum Contract Price. The LA DOTD will acquire the temporary construction easements on behalf of the Design-Builder.

#### DB 107-21 PERSONAL LIABILITY OF PUBLIC OFFICIALS

In carrying out the provisions of this Contract or in exercising any authority granted to them by the Contract, there will be no liability upon the Secretary, Chief Engineer, Department's Project Manager, or their authorized representatives, either personally or as officials of the state, it being understood that in such matters they act solely as representatives of the state.

#### DB 107-22 NO WAIVER OF LEGAL RIGHTS

Upon completion of the Work, the LA DOTD will make final inspection and then notify the Design-Builder of Final Acceptance within 30 Calendar Days. Such Final Acceptance will not prevent the LA DOTD from correcting any measurement, estimate, or certificate made before or after completion of the Work, nor will the LA DOTD be prevented from recovering from the Design-Builder, its Surety, or both such overpayment as it may sustain by failure of the Design-Builder to fulfill obligations under the Contract. A waiver by the LA DOTD of any breach of any part of the Contract will not be a waiver of any other breach.

The Design-Builder, without prejudice to the terms of the Contract, shall be liable to the LA DOTD for latent defects, fraud, or such mistakes as may amount to fraud, or as regards the LA DOTD's rights under any warranty or guaranty.

#### DB 107-23 THIRD PARTY LIABILITY

It is agreed between the parties executing the Contract that it is not intended by any provisions of the Contract to create the public nor any member thereof as a third-party beneficiary hereunder, nor to authorize anyone not a party to this Contract to maintain a suit for personal injuries or property damage pursuant to the Contract.

#### **DB 107-24 ANTI-TRUST VIOLATIONS**

By execution of the Contract, the Design-Builder conveys to the LA DOTD all rights, title, and interest in and to all causes of action it may acquire under federal and state anti-trust laws relating to the goods or services purchased by the LA DOTD pursuant to the Contract.

# DB 107-25 THE DESIGN-BUILDER'S RESPONSIBILITY FOR THE TRAVELING PUBLIC

The Design-Builder shall conduct Work within the construction zone so that there will be minimal hazard to anyone transiting the Work Site on the open lanes of travel. To keep hazards to a minimum, the Design-Builder shall, as far as practical, keep Equipment, Material, and workers from intruding into the travel lanes; remove any hazardous construction debris deposited on those lanes on a continuous and regular basis; inspect and repair the travel lanes; and remove obstacles deposited by the public as they transit the Work site.

Notification that a hazard to the public exists may be received through the Design-Builder's inspections, from the LA DOTD's employees, or the public. In any case, corrective action must be taken to remedy the hazard within a reasonable time after notification is received. The Design-Builder shall have a contact number answerable on a 24 hour basis so that action can be initiated quickly when hazards are identified.

All claims from the public for losses that are alleged to have occurred within the construction zone will be handled by the Design-Builder, even though a Subcontractor may have introduced the hazard that caused the damage. The Design-Builder shall designate, before the Work commences, the individuals who will be responsible for response to third party claims. The individuals will provide claimants with a written outline of the Design-Builder's claims procedure, along with a written copy of the Design-Builder's name, address, and telephone number and the name and title of the Design-Builder's individual assigned to damage claim response. The Design-Builder shall maintain a status report of all claims filed and the status of such claims. This report must contain, at a minimum, the name, address, and telephone number of the claimant; the nature of the claim;

24

pertinent findings regarding the claim; and a statement regarding the resolution of the claim. This report must be available to the Department's Project Manager upon request.

The Design-Builder shall establish a local contact number for the purpose of filing claims and post that telephone number conspicuously so that claimants can contact the right person quickly. In addition, the Design-Builder's name, address, and telephone number must be posted at each approach to the construction zone. All construction vehicles (whether Design-Builder, Subcontractor, or privately owned) working at the construction zone must have clean and unobstructed license plates and be marked legibly with the appropriate company name.

#### DB 107-26 ARCHEOLOGICAL AND HISTORICAL FINDINGS

If the Design-Builder encounters cultural artifacts or archaeological or historical sites, operations must be discontinued. The Department's Project Manager will contact the proper authorities in order that an appropriate assessment may be made to determine the disposition thereof and necessary actions relative to the site. When directed, the Design-Builder shall excavate the site to preserve the artifacts encountered. Such excavation will be paid for as Extra Work, including an appropriate adjustment in Contract Time. Borrow and muck disposal areas furnished by the Design-Builder will be subject to such assessment prior to use.

#### **DB 107-27 RAILWAY PROVISIONS**

All Work to be performed by the Design-Builder in construction on railway ROW shall be in accordance with the provisions of this DB Section 107-27.

The Design-Builder shall indemnify the railway and its officers and employees from all suits, actions, or claims brought because of injuries or damages sustained by any person or property due to operations of the Design-Builder; due to negligence in safeguarding the Work; due to use of unacceptable Materials in constructing the Work; due to any negligent act, omission, or misconduct of the Design-Builder; or due to claims or amounts recovered from infringements of patent, trademark, or copyright.

Upon completion of the work, the Design-Builder shall, within ten Calendar Days, remove from within the limits of the railway's ROW all machinery, Equipment, surplus Materials, falsework, rubbish, or temporary buildings of the Design-Builder, and restore the railway's premises substantially to their former condition satisfactory to the railway's representative. Should the Design-Builder fail to make such removal and restoration within ten Calendar Days, the railway shall have the right to make such removal or restoration. The expense incurred will be chargeable to the Project on the railway's force account statement and the LA DOTD will reimburse the railway for such work. The amount will be deducted from payments due the Design-Builder.

All costs incurred under this DB Section 107-27 and any other provisions of the Contract Documents must be included in the Lump Sum Contract Price.

Prior to Final Acceptance of the Project, the Design-Builder shall secure a Certificate of Release from the railroad company and furnish same to the LA DOTD stating that the Design-Builder has satisfactorily restored the railway's premises and has completed payments for all railway services performed for the Design-Builder's account, and that the railway waives all claims for damages due to the Design-Builder's operations within railway ROW under the Contract. If the Design-Builder is unable to secure a Certificate of Release from the railway, the Design-Builder shall submit an executed Contractor's Affidavit to the Department's Project Manager.

#### **DB 107-28 DISPUTES RESOLUTION**

# **DB 107-28.1** Scope of the Procedure

The following dispute resolution procedure covers all disputes between the LA DOTD and the Design-Builder arising from this Contract. This procedure is non-binding. Compliance with this procedure is a condition precedent to any litigation in East Baton Rouge Parish and Louisiana. All communications, testimony, and documents prepared for use in this procedure by either party from the time of filing the claim until the conclusion of the procedure shall be deemed to be settlement negotiations and not admissible in any subsequent litigation. The result of the dispute resolution process shall not be admissible in any subsequent litigation, except to enforce the terms of settlement.

The parties agree to make a diligent, good-faith effort to attempt to amicably resolve all disputes arising under or relating to this Contract by conference and negotiations. The LA DOTD's Project Manager and Design-Builder's Project Manager shall use their best efforts to settle any dispute within 15 Working Days of the dispute arising.

#### **DB 107-28.2** Continuation of Performance

At all times during the pendency of a dispute under this procedure, the Design-Builder shall continue Work pursuant to the terms of this Contract and the LA DOTD shall continue to pay the Design-Builder. After resolution, the Design-Builder shall pay any amounts due after conclusion of the dispute resolution procedure.

# DB 107-28.3 Informal Mediation by the Louisiana Department of Transportation and Development Chief Engineer

If a dispute arises between the LA DOTD and Design-Builder regarding this Contract, the party seeking to invoke this dispute resolution procedure shall submit an outline statement of its position regarding the dispute to the LA DOTD's Chief Engineer and the other party. Within 15 Working Days after the submission of the dispute to the LA DOTD's Chief Engineer, the parties shall meet with the LA DOTD's Chief Engineer to attempt to resolve the dispute through the informal mediation process. If within 20 Working Days after the submission to the LA DOTD's Chief Engineer the parties cannot resolve the dispute, the dispute shall be submitted to the process

established in DB Section 107-28.4 and the dispute shall be resolved in accordance with that process.

#### **DB 107-28.4 Formal Mediation**

The LA DOTD and Design-Builder agree that if the informal mediation process described in DB Section 107-28.3 fails, then the parties will submit to at least four hours of formal mediation, as described below, conducted by United States Arbitration & Mediation (USA&M) or its affiliated offices.

### A) Mediator

The mediator will be a USA&M mediator located in an office to be agreed upon by the LA DOTD and the Design-Builder\_shall each propose three possible mediators located in Louisiana. The parties shall then have ten Working Days to evaluate and agree on a mediator. If the parties are unable to agree on a mediator, the LA DOTD's Chief Engineer shall select a mediator from those proposed by the parties. The LA DOTD and Design-Builder recognize that at the formal mediation and at every other point in the proceedings, neither USA&M nor the mediator will not be acting as a legal advisor representative for any or all partiesparty.

### B) Formal Mediation Procedure

The formal mediation will involve the LA DOTD and Design-Builder meeting with a mediator in an attempt to reach a voluntary settlement for any dispute that rises to the level of formal mediation. Formal mediation involves no court procedures or rules of evidence, and the mediator will not render a binding decision or force an agreement on the LA DOTD and Design-Builder. The LA DOTD and Design-Builder shall consult with legal counsel before signing documents which result from the formal mediation.

#### C) Confidentiality

The LA DOTD and Design-Builder recognize that formal mediation proceedings are settlement negotiations, and that all offers, promises, conduct, and statements, whether written or verbal, made in the course of the proceedings, are inadmissible in any arbitration or court proceeding, to the extent allowed by Louisiana state law. The LA DOTD and Design-Builder agree to not subpoena or otherwise require the mediator or USA&M employees to testify or produce records, notes, or work product in any future proceedings, and no recording or stenographic record will be made of the formal mediation session. Evidence that is otherwise admissible or discoverable shall not be rendered inadmissible or non-discoverable as a result of its use in the formal mediation session. In the event the parties do reach a settlement agreement, the terms of that settlement will be admissible in any court or arbitration proceeding required to enforce it, unless the parties agree otherwise.

# **Louisiana Department of Transportation and Development**

Information disclosed to the mediator in a private caucus shall remain confidential unless the party authorizes disclosure.

# D) Costs

The LA DOTD and Design-Builder will share equally in the costs of the formal mediation.

# DB 107-28.5 Judicial Authority

The process contained in this DB Section 107-28 must be exhausted prior to an appeal to any judicial authority.

# **DB 107-28.6** Venue

Any legal proceedings relating to any dispute under this Contract will be filed in a State court of competent jurisdiction in East Baton Rouge Parish, Louisiana.

# STATE OF LOUISIANA

# I-10 & I-12 COLLEGE DR FLYOVER RAMP DESIGN-BUILD PROJECT

EAST BATON ROUGE PARISH

STATE PROJECT NO. H.013897 FEDERAL PROJECT NO. H013897

# **REQUEST FOR PROPOSALS**

February 11, 2020 CONFORMED COPY

**CONTRACT DOCUMENTS** 

# APPENDIX 107A FEDERAL AVIATION ADMINISTRATION NOTICE OF PROPOSED CONSTRUCTION OR ALTERATION







#### NOTICE OF PROPOSED CONSTRUCTION OR ALTERATION

#### § 77.7 Form and time of notice.

- (a) If you are required to file notice under §77.9, you must submit to the FAA a completed FAA Form 7460–1, Notice of Proposed Construction or Alteration. FAA Form 7460–1 is available at FAA regional offices and on the Internet.
- (b) You must submit this form at least 45 days before the start date of the proposed construction or alteration or the date an application for a construction permit is filed, whichever is earliest.
- (c) If you propose construction or alteration that is also subject to the licensing requirements of the Federal Communications Commission (FCC), you must submit notice to the FAA on or before the date that the application is filed with the FCC.
- (d) If you propose construction or alteration to an existing structure that exceeds 2,000 ft. in height above ground level (AGL), the FAA presumes it to be a hazard to air navigation that results in an inefficient use of airspace. You must include details explaining both why the proposal would not constitute a hazard to air navigation and why it would not cause an inefficient use of airspace.
- (e) The 45-day advance notice requirement is waived if immediate construction or alteration is required because of an emergency involving essential public services, public health, or public safety. You may provide notice to the FAA by any available, expeditious means. You must file a completed FAA Form 7460–1 within 5 days of the initial notice to the FAA. Outside normal business hours, the nearest flight service station will accept emergency notices.

# § 77.9 Construction or alteration requiring notice.

If requested by the FAA, or if you propose any of the following types of construction or alteration, you must file notice with the FAA of:

- (a) Any construction or alteration that is more than 200 ft. AGL at its site.
- (b) Any construction or alteration that exceeds an imaginary surface extending outward and upward at any of the following slopes:
- (1) 100 to 1 for a horizontal distance of 20,000 ft. from the nearest point of the nearest runway of each airport described in paragraph (d) of this section with its longest runway more than 3,200 ft. in actual length, excluding heliports.
- (2) 50 to 1 for a horizontal distance of 10,000 ft. from the nearest point of the nearest runway of each airport described in paragraph (d) of this section with its longest runway no more than 3,200 ft. in actual length, excluding heliports.

- (3) 25 to 1 for a horizontal distance of 5,000 ft. from the nearest point of the nearest landing and takeoff area of each heliport described in paragraph (d) of this section.
- (c) Any highway, railroad, or other traverse way for mobile objects, of a height which, if adjusted upward 17 feet for an Interstate Highway that is part of the National System of Military and Interstate Highways where overcrossings are designed for a minimum of 17 feet vertical distance, 15 feet for any other public roadway, 10 feet or the height of the highest mobile object that would normally traverse the road, whichever is greater, for a private road, 23 feet for a railroad, and for a waterway or any other traverse way not previously mentioned, an amount equal to the height of the highest mobile object that would normally traverse it, would exceed a standard of paragraph (a) or (b) of this section.
- (d) Any construction or alteration on any of the following airports and heliports:
- (1) A public use airport listed in the Airport/Facility Directory, Alaska Supplement, or Pacific Chart Supplement of the U.S. Government Flight Information Publications;
- (2) A military airport under construction, or an airport under construction that will be available for public use;
- (3) An airport operated by a Federal agency or the DOD.
- (4) An airport or heliport with at least one FAA-approved instrument approach procedure.
- (e) You do not need to file notice for construction or alteration of:
- (1) Any object that will be shielded by existing structures of a permanent and substantial nature or by natural terrain or topographic features of equal or greater height, and will be located in the congested area of a city, town, or settlement where the shielded structure will not adversely affect safety in air navigation;
- (2) Any air navigation facility, airport visual approach or landing aid, aircraft arresting device, or meteorological device meeting FAA-approved siting criteria or an appropriate military service siting criteria on military airports, the location and height of which are fixed by its functional purpose;
- (3) Any construction or alteration for which notice is required by any other FAA regulation.
- (4) Any antenna structure of 20 feet or less in height, except one that would increase the height of another antenna structure.

Mail Processing Center Federal Aviation Administration Southwest Regional Office Obstruction Evaluation Group 10101 Hillwood Parkway Fort Worth, TX 76177 Fax: (817) 222-5920

Website: https://oeaaa.faa.gov

#### INSTRUCTIONS FOR COMPLETING FAA FORM 7460-1

#### PLEASE TYPE or PRINT

- ITEM #1. Please include the name, address and phone number of a personal contact point as well as the company name.
- ITEM #2. Please include the name, address and phone number of a personal contact point as well as the company name.
- ITEM #3. New Construction would be a structure that has not yet been built.

Alteration is a change to an existing structure such as the addition of a side mounted antenna, a change to the marking and lighting, a change to power and/or frequency, or a change to the height. The nature of the alteration shall be included in ITEM #21 "Complete Description of Proposal".

Existing would be a correction to the latitude and/or longitude, a correction to the height, or if filing on an existing structure which has never been studied by the FAA. The reason for the notice shall be included in ITEM #21 "Complete Description of Proposal".

ITEM #4. If Permanent, so indicate. If Temporary, such as a crane or drilling derrick, enters the estimated length of time the temporary structure will be up.

ITEM #5. Enter the date that construction is expected to start and the date that construction should be completed.

ITEM #6. Please indicate the type of structure. DO NOT LEAVE BLANK.

ITEM #7. In the event that obstruction marking and lighting is required, please indicate type desired. If no preference, check "other" and indicate "no preference" DO NOT LEAVE BLANK. NOTE: High Intensity lighting shall be used only for structures over 500' AGL. In the absence of high intensity lighting for structures over 500' AGL, marking is also required.

ITEM #8. If this is an existing tower that has been registered with the FCC, enter the FCC Antenna Structure Registration number here.

ITEM #9 and #10. Latitude and longitude must be geographic coordinates, accurate to within the nearest second or to the nearest hundredth of a second if known. Latitude and longitude derived solely from a hand-held GPS instrument is NOT acceptable. A hand-held GPS is only accurate to within 100 meters (328 feet) 95 percent of the time. This data, when plotted, should match the site depiction submitted under ITEM #20.

ITEM #11. NAD 83 is preferred; however, latitude and longitude may be submitted in NAD 27. Also, in some geographic areas where NAD 27 and NAD 83 are not available other datum may be used. It is important to know which datum is used. <u>DO NOT LEAVE BLANK</u>. ITEM #12. Enter the name of the nearest city and state to the site. If the structure is or will be in a city, enter the name of that city and state.

- ITEM #13. Enter the full name of the nearest public-use (not private-use) airport or heliport or military airport or heliport to the site.
- ITEM #14. Enter the distance from the airport or heliport listed in #13 to the structure.
- ITEM #15. Enter the direction from the airport or heliport listed in #13 to the structure.

ITEM #16. Enter the site elevation above mean sea level and expressed in whole feet rounded to the nearest foot (e.g. 17'3" rounds to 17', 17'6" rounds to 18'). This data should match the ground contour elevations for site depiction submitted under ITEM #20.

ITEM #17. Enter the total structure height above ground level in whole feet rounded to the next highest foot (e.g. 17'3" rounds to 18'). The total structure height shall include anything mounted on top of the structure, such as antennas, obstruction lights, lightning rods, etc.

ITEM #18. Enter the overall height above mean sea level and expressed in whole feet. This will be the total of ITEM #16 + ITEM #17.

ITEM #19. If an FAA aeronautical study was previously conducted, enter the previous study number.

ITEM #20. Enter the relationship of the structure to roads, airports, prominent terrain, existing structures, etc. Attach an 8-1/2" x 11" non-reduced copy of the appropriate 7.5 minute U.S. Geological Survey (USGS) Quadrangle Map MARKED WITH A PRECISE INDICATION OF THE SITE LOCATION. To obtain maps, contact USGS at 1-888-275-8747 or via internet at "http://store.usgs.gov". If available, attach a copy of a documented site survey with the surveyor's certification stating the amount of vertical and horizontal accuracy in feet.

#### ITEM #21.

- For transmitting stations, include maximum effective radiated power (ERP) and all frequencies.
- For antennas, include the type of antenna and center of radiation (Attach the antenna pattern, if available).
- For microwave, include azimuth relative to true north.
- For overhead wires or transmission lines, include size and configuration of wires and their supporting structures (Attach depiction).
- For each pole/support, include coordinates, site elevation, and structure height above ground level or water.
- For buildings, include site orientation, coordinates of each corner, dimensions, and construction materials.
- · For alterations, explain the alteration thoroughly.
- For existing structures, thoroughly explain the reason for notifying the FAA (e.g. corrections, no record or previous study, etc.).

Filing this information with the FAA does not relieve the sponsor of this construction or alteration from complying with any other federal, state or local rules or regulations. If you are not sure what other rules or regulations apply to your proposal, contact local/state aviation's and zoning authorities.

Paperwork Reduction Work Act Statement: This information is collected to evaluate the effect of proposed construction or alteration and is not confidential. Providing this information is mandatory or anyone proposing construction or alteration that meets or exceeds the criteria contained in 14 CFR, part 77. We estimate that the burden of this collection is an average 19 minutes per response, including the time for reviewing instructions, searching existing data sources, gathering and maintaining the data needed, completing and reviewing the collection of information. A federal agency may not conduct or sponsor, and a person is not required to respond to, nor shall a person be subject to a penalty for failure to comply with a collection of information subject to the requirements of the Paperwork Reduction Act unless that collection of information displays a currently valid OMB Control Number. The OMB control number associated with this collection is 2120-0001. Comments concerning the accuracy of this burden and suggestions for reducing the burden should be directed to the FAA at 800 Independence Ave SW, Washington, DC 20591, Attn: Information Collection Clearance Officer, ASP-110.

Failure To Provide All Requested Information May Delay Processing of Your Notice				FOR FAA USE ONLY	
U.S. Department of Transportation Notice of Proposed Construction or Alteration				Aeronautical Stud	ly Number
Federal Aviation Administration	·	. dotton of Attoration			
1. Sponsor (person, company, etc. pro		9. Latitude:0	,	,	"
Attn.	of:	10. Longitude: ——— 0			
Name:		,	,	,	
Address:		11. Datum: NAD 83 NAD			
		12. Nearest: City:			
City: Stat		13. Nearest Public-use (not private-us	se) or Military Airp	ort or Heliport:	
Telephone:Fax:		14. Distance from #13. to Structure: _			
2. Sponsor's Representative (if other than #1):		15. Direction from #13. to Structure:			
Attn.	of:	16. Site Elevation (AMSL):			
Name:		17. Total Structure Height (AGL):			ft. ft.
Address:	ddress:				ft.
		_		annliaahla):	
City: Stat	e: Zip:	19. Previous FAA Aeronautical Stu	uy Number (# 8		OE
Telephone:	Fax:				-OE
20. Description of Location: (Attach a USGS 7.5 r				ute Quadrangle	Map with the
3. Notice of: New Construction	Alteration Existing	precise site marked and any certified surve	; <b>y</b> )		
4. Duration: Permanent	Temporary ( months,days)				
5. Work Schedule: Beginning	End				
6. Type: Antenna Tower Company Landfill Water Tank	rane Building Power Line Other				
White-Medium Intensity	Preferred: Dual - Red and Medium Intensity Dual - Red and high Intensity Other				
8. FCC Antenna Structure Registration	on Number (if applicable):				
21. Complete Description of Proposal:					
				Frequency/Power (kW)	
Notice is required by 14 Code of Federal Regulations, part 77 pursuant to 49 U.S.C., Section 44718. Persons who knowingly and willingly violate the notice requirements of part 77 are subject to a civil penalty of \$1,000 per day until the notice is received, pursuant to 49 U.S.C., Section 46301(a)					
I hereby certify that all of the above statements made by me are true, complete, and correct to the best of my knowledge. In addition, I agree to mark and/or light the structure in accordance with established marking & lighting standards as necessary.					
Date	Typed or Printed Name and Title of Person Fil	Signature			

# STATE OF LOUISIANA

# I-10 & I-12 COLLEGE DR FLYOVER RAMP DESIGN-BUILD PROJECT

EAST BATON ROUGE PARISH

STATE PROJECT NO. H.013897 FEDERAL PROJECT NO. H013897

# **REQUEST FOR PROPOSALS**

February 11, 2020 CONFORMED COPY

**CONTRACT DOCUMENTS** 

# DB SECTION 108 – PROSECUTION AND PROGRESS







#### **DB SECTION 108**

#### PROSECUTION AND PROGRESS

#### DB 108-1 SUBCONTRACTING OR ASSIGNING THE CONTRACT

At the pre-work conference, the Design-Builder shall submit a list of intended Subcontractors and Material suppliers for Approval. In addition, the Design-Builder shall update the list of Subcontractors and Material suppliers as the Work progresses so that the LA DOTD will have, at all times, a current and accurate list of Subcontractors along with the Work that they perform and Material suppliers along with the Material that they supply. The required forms for the submission of Subcontractor information will be supplied by the LA DOTD.

All subcontracts must be in writing and must contain all applicable provisions of the Contract Documents and all federal and state laws and regulations. All Subcontractors performing Work on the Project must be appropriately licensed with the Louisiana State Licensing Board for Contractors and/or the Louisiana Professional Engineering and Land Surveying Board (LAPELS), as appropriate.

The Design-Builder shall allow the LA DOTD access to all subcontracts at all tiers and records regarding the subcontracts and shall provide copies of said subcontracts to the LA DOTD within ten Working Days of the LA DOTD's request for a subcontract. No Subcontractor will Work on this Project while on the LA DOTD's disqualified contractors' list.

The intent of this DB Section 108-1 will not be circumvented by the Design-Builder by placing a Subcontractor's employees directly on the Design-Builder's payroll. If a person or group of people generally operated as an independent contractor, the LA DOTD will treat them as independent contractors for purposes of this DB Section 108-1.

The Design-Builder's and its Surety's liability under this Contract and the bonds will not be waived or in any way diminished by subcontracting or other assignment of interest under the Contract.

#### DB 108-2 START AND PROGRESS OF WORK

# **DB 108-2.1** Baseline Progress Schedule

The Design-Builder shall prepare and submit to the Department's Project Manager for Approval a Baseline Progress Schedule as per Appendix 108B – Baseline Progress Schedule. The Baseline Progress Schedule must show the order in which the Design-Builder proposes to carry on the Work, the date on which it will start the major items of Work (including, but not limited to, excavation, drainage, paving, structures, mobilization, soil erosion, and sediment control) and the critical features (including, procurement of Materials, plant, and Equipment) and the contemplated dates for completing the same. The schedule must be in a suitable scale to indicate graphically the

total percentage of Work scheduled to be completed at any time. The LA DOTD requires that the Baseline Progress Schedule, at a minimum, include the following items:

- A) Major work items and activities to be performed;
- B) Seasonal weather limitations:
- C) A time and money curve; and
- D) Phase duration or Progress Check Point events, if applicable.

The Baseline Progress Schedule and all subsequent monthly updates must be certified by the Design-Builder's Project Manager. The certification must state the following:

"The Baseline Progress Schedule hereby submitted correctly represents the Design-Builder's planned and actual progress as of the date of the schedule and contains none of the following:

- 1) Excessive leads or lags;
- 2) Assigned constraints, except those specified in the Contract Documents; or
- 3) Retained logic."

The purpose of this scheduling requirement is to ensure adequate planning and execution of the Work and to evaluate the progress of the Work. Approval by the LA DOTD regarding the Baseline Progress Schedule will not be construed to imply approval of any particular method or sequence of construction or to relieve the Design-Builder of providing sufficient Material, Equipment, and labor to guarantee completion of the Project in accordance with the Contract Documents. Approval regarding the Baseline Progress Schedule will not be construed to modify or amend the Contract or the date of completion therein.

At the end of each payment estimate period, or at such additional intervals as directed by the Department's Project Manager, the Design-Builder shall do the following:

- a) Adjust the schedule to reflect any changes in the Contract Work, Contract Time, or both;
- b) Enter on the time-price curve the cumulative total percentage of Work actually in place; and
- c) Submit three copies of the adjusted schedule to the Department's Project Manager for Approval.

If, in the opinion of the Department's Project Manager, the specified Work falls behind the Baseline Progress Schedule, the Design-Builder shall take such actions as are necessary to improve its progress. If the Design-Builder is behind schedule any month, it must indicate what measures it will take in the next 30 Calendar Days to put the Work back on schedule so as to meet the Contract's completion date. The Design-Builder shall not be entitled to any additional compensation unless provided for in other provisions of the Contract on account of the requirement

to put the Work back on schedule. In preparing the revised Baseline Progress Schedule, the Design-Builder shall consider increasing its Work force, construction plant and Equipment, or number of Work shifts. If the Department's Project Manager does not Approve the proposed Baseline Progress Schedule revision, he will require the Design-Builder to submit a new revision.

The Baseline Progress Schedule and updates must be submitted by the Design-Builder as a part of the weekly progress meetings and will be reviewed by the LA DOTD for Approval at least monthly.

The Design-Builder shall employ and supply a sufficient force of workers, Materials, and Equipment and shall prosecute the Work with such diligence so as to maintain the rate of progress indicated on the Baseline Progress Schedule to prevent Work stoppage and ensure completion of the Project within the Contract Time. Any additional or unanticipated costs or expense required to maintain the schedule will be solely the Design-Builder's obligation and must not be charged to the LA DOTD unless provided for in other provisions of the Contract.

The Design-Builder shall also furnish weekly Work schedules indicating the number of personnel, kind of Equipment, and location and nature of the Work to be performed.

# DB 108-2.2 Failure to Submit Baseline Progress Schedule or Update

If the Design-Builder fails to submit a Baseline Progress Schedule or any revision or update when required, the Department's Project Manager will suspend payment for Price Center 1 (PC1) per DB Section 109-4.2.

# **DB 108-2.3** Monthly Progress Reports

The Design-Builder shall submit a monthly progress report with each payment request, consisting of the following:

- A) A progress narrative;
- B) Quality certifications;
- C) A safety report, using Form SAF (DB Section 107-5 and Appendix 108A);
- D) A security report (DB Section 107-6.3);
- E) A monthly Baseline Progress Schedule update for Approval by the Department's Project Manager (DB Section 108-2.1 and Appendix 108B);
- F) A Change Order status report;
- G) A monthly subcontract report;
- H) Quantity calculations (DB Sections 109-2.6 and 109-5.2);
- I) An updated Contract Submittals List (CSL);
- J) A summary of hazardous and contaminated substance activities;
- K) Project photographs; and

3

L) A statement of Materials and labor used.

# **DB 108-2.3.1 Progress Narrative**

The Design-Builder shall prepare and submit a monthly progress narrative. The progress narrative must summarize the following information:

- A) Activity and progress for the Contract, including design and construction and identification of the start and completion dates of Work on any Price Centers (PC);
- B) Achievement of any Progress Check Points;
- C) Quality Control efforts, including results of any Design Reviews and/or quality audits;
- D) Problems/issues that arose during the period and remaining problems/issues to be resolved;
- E) Resolution of problems/issues raised in previous progress reports or resolved during the period;
- F) Critical schedule issues and proposed resolutions, proposal of actions planned to correct any negative float or other schedule slippage, and explanation of potential delays and/or problems and their estimated impact on performance and the completion of the Work; and
- G) Issues which may need the Department's Project Manager's attention or action for the next month, including Design Reviews.

#### **DB 108-2.3.2 Quality Certifications**

The Design-Builder shall submit monthly a certificate signed by the Quality Manager certifying the following for the previous month:

- A) That all Work, including that of the Designer and all other designers, Subcontractors at all tiers, suppliers, and fabricators has been checked and/or inspected by the Design-Builder's QC staff and that all Work, except as specifically noted in the certification, conforms to the requirements of the Contract; and
- B) That the Design-Builder's Quality Plan and all measures and procedures provided therein are functioning properly and are being followed, except as specifically noted in the certification.

#### **DB 108-2.3.3 Change Order Status Report**

The Design-Builder shall provide a report of outstanding Change Order requests containing the following:

A) The Design-Builder's and Louisiana Department of Transportation and Development's Change Order identification numbers and/or coding;

- B) The issue title;
- C) A brief description of the change;
- D) Any outstanding issues to be resolved;
- E) The estimated cost and time implications; and
- F) The projected resolution date.

#### **DB 108-2.3.4 Subcontract Report**

As part of the monthly progress report, the Design-Builder shall submit a subcontract report providing the LA DOTD with an updated list of Subcontractors (design and construction, at all tiers, including labor only). The location where the Subcontractors worked must be shown.

The Design-Builder shall also report the results of all procurements completed in the previous month, including those procured competitively and by other means. The Design-Builder shall indicate the type of Work or product procured and size of the procurement (in dollars), the names of firms competing for the subcontract, and the name of the successful Subcontractor.

The report must indicate the total number of Subcontractors and the total dollar value of all subcontracts awarded to date.

The report must indicate, for each subcontract, the following:

- A) The original subcontract amount;
- B) The value of any modifications to date; and
- C) Payments made to date.

#### DB 108-2.3.5 Contract Submittals List

Within 30 Calendar Days of Notice to Proceed (NTP), the Design-Builder shall prepare and submit to the Department's Project Manager a Contract Submittals List (CSL) covering all submittals required during the first six months of the Contract. Thereafter, the Design-Builder shall submit monthly updates to the CSL with the Monthly Progress Report (DB Section 108-2.3(I)). The updated CSL must show the record of submittals made to date and show the submittals due over the next three month period.

5

#### DB 108-3 KEY PERSONNEL

The Design-Builder's key personnel are as follows:

- A) Principal-in-Charge;
- B) Project Manager;
- C) Design Manager;

- D) Construction Manager; and
- E) All positions listed in Appendix 108C Key Personnel Qualifications and Requirements. The Design-Builder shall provide personnel that meet the minimum requirements specified in Appendix 108C Key Personnel Qualifications and Requirements, for the positions listed therein.

The Design-Builder's Project Manager must be the Design-Builder's representative and single point of contact.

The Department's Project Manager may designate other positions as key personnel, however, the key personnel specifically identified in this DB Section 108-3 and in Appendix 108C – Key Personnel Qualifications and Requirements must continue for the duration of the Project, unless specifically agreed to by the Department's Project Manager.

Key personnel must be located in the Project vicinity for the duration of the Contract, unless specifically agreed to by the Department's Project Manager. What constitutes the "Project vicinity" will be in the sole determination of the Department's Project Manager.

#### DB 108-3.1 Directory

Within 15 Working Days after NTP, the Design-Builder shall submit to the Department's Project Manager a directory and organizational chart showing all of its key personnel. The directory must be updated throughout the Contract as changes occur. The directory must include the names, titles, areas of responsibility, office address and location, office telephone and facsimile numbers, E-mail address, and cellular and/or pager numbers of key personnel and the Design-Builder's construction superintendents. The Design-Builder shall provide information sufficient for the LA DOTD to contact any of the key personnel on a 24 hour basis for the duration of the Contract.

The Department's Project Manager will provide a directory of the LA DOTD's Project staff to the Design-Builder.

#### **DB 108-3.2** Temporary Absence of Key Personnel

If any of the key personnel plans to be absent from the site for more than 48 hours, the Design-Builder shall inform the Department's Project Manager in writing seven Calendar Days in advance of an "acting" to represent the absent key personnel.

#### **DB 108-3.3** Changes in Key Personnel

The Design-Builder shall assign the key personnel identified in the Design-Builder's Proposal to this Project. The Design-Builder shall submit the names and qualifications of proposed replacement key personnel to the Department's Project Manager 30 Calendar Days in advance of any replacement of any key personnel. The Department's Project Manager will have the authority to either reject or approve any proposed replacement key personnel in his sole discretion.

The Design-Builder shall change key personnel only upon receipt of a written consent from the Department's Project Manager. The Department's Project Manager may require written justification from the Design-Builder explaining the replacement of any key personnel.

#### **DB 108-4 LIMITATION OF OPERATIONS**

The Design-Builder shall conduct the Work in such manner and sequence to assure the least interference with traffic. The Design-Builder shall have due regard to the location of detours, lane closure restrictions and provisions for handling traffic. The Design-Builder shall not begin new Work to the prejudice of Work already started. The Department's Project Manager may require the Design-Builder to finish a section on which Work is in progress before starting on additional sections if the finishing of such Section is essential to public convenience and safety.

#### DB 108-5 LABOR, METHODS, AND EQUIPMENT

The Design-Builder shall employ sufficient labor and Equipment to prosecute the Work to completion in accordance with the Contract.

Workers must have sufficient skill and experience to properly perform the Work.

Any representative of the Design-Builder who, in the sole opinion of the Department's Project Manager, does not perform in a skillful manner or is disorderly must be, upon request of the Department's Project Manager, immediately removed by the Design-Builder. A person removed must not return to the Work. If the Design-Builder fails to remove such a person or fails to furnish suitable and sufficient personnel to properly prosecute the Work, the Department's Project Manager has the authority to suspend any or all of the Work by written notice without incurring any cost to the LA DOTD.

Equipment proposed for use in the Work must be of sufficient size and in such mechanical condition as to meet requirements of the Work and produce a satisfactory quality of Work. No damage to the Roadway, adjacent property, or other Highways will result from the use of Equipment.

When methods and Equipment are not specified, the Design-Builder may use any methods or Equipment that will accomplish the Work in conformity with the Contract.

The Design-Builder may request permission to use a method or type of Equipment other than specified in the Contract. The request must be in writing and must include a description of the methods and Equipment proposed and the reasons for requesting the change. If Approval is given, it will be on the condition that the Design-Builder will be responsible for producing Work in conformity with Contract requirements. If, after trial use of the substituted methods or Equipment, the Department's Project Manager determines that the Work produced does not meet Contract requirements, the Design-Builder shall discontinue use of the substituted method or Equipment and shall complete the Work with the specified methods and Equipment. The Design-Builder shall

DB Section 108

remove the deficient Work and replace it with Work of specified quality or take other corrective action as directed. No change will be made in payment or in contract time as a result of authorizing a change in methods or Equipment. The Department's Project Manager's right to determine that the Work produced does not meet Contract requirements may be given at any time and will not be prejudiced by the fact that the Design-Builder has conducted any measure of Work using the substituted methods or Equipment.

#### DB 108-6 EXTENSION OF TIME

If a Project has been under partial or full suspension, upon lifting of the suspension, the Department's Project Manager will furnish the Design-Builder a statement showing the number of Calendar Days charged during the partial or full suspension period and will identify the Calendar Days remaining in the Contract. The Design-Builder will be allowed one week after receipt of the statement in which to file a written protest identifying in what respect the statement is incorrect, otherwise the statement will be deemed to have been accepted by the Design-Builder as correct. Only by mutual written agreement will the Final Acceptance deadline be extended or amended except when the LA DOTD orders Extra Work.

If the Design-Builder finds it impossible for reasons beyond its control to complete the Work within the Contract Time as specified or as extended in accordance with the provisions of this DB Section 108-6, the Design-Builder may, at any time prior to the expiration of the Contract Time as extended, make a written request to the Department's Project Manager for an extension of time setting forth therein the reasons which the Design-Builder believes will justify the granting of the request. The Design-Builder's plea that insufficient time was specified is not a valid reason for an extension of time. If the Department's Project Manager finds that the Work was delayed because of conditions beyond the control and without the fault of the Design-Builder or its Subcontractors or suppliers, at the sole discretion of the Department's Project Manager, the Department's Project Manager may extend the Contract Time in such amount as the conditions justify.

An extension will be granted for the time required to restore the Work to its original state where damage to the Work occurred from causes beyond the control of the Design-Builder or its Subcontractors or suppliers. The extended Contract Time will then be in full force and effect the same as though it were the original Contract Time.

If the Department's Project Manager determines that the Extra Work does not impact the Critical Path of the Project, the additional time will be addressed in accordance with this DB Section 108-6. In all cases where Extra Work necessitates the extension of time, the extension must be negotiated and addressed in the Change Order for the Extra Work.

#### DB 108-7 OPEN TO TRAFFIC

Whenever all of the Project is in final configuration and suitable condition for travel, it may be designated as "Open to Traffic" prior to completion of the Work, and shall be opened to traffic upon the approval of the Department's Project Manager. Prior to being designated "Open to

Traffic," at a minimum the Project's surfacing material and shoulders, guardrails, signs, and other appurtenances must be completed. Designation of the Project as "Open to Traffic" shall not constitute Final Acceptance of the Project or any part of it, or a waiver of any of the provisions of the Contract.

Whenever the Project is designated as "Open to Traffic," the Design-Builder shall conduct the remainder of Work under the Contract so as to cause the least obstruction to traffic and in a timely manner. Provision for the safety of traffic shall be made as required under the Contract.

#### DB 108-8 FAILURE TO COMPLETE ON TIME

Time is of the essence for this Contract.

For each Calendar Day that the Work remains uncompleted after the Final Acceptance date, as set forth in Article 4.0 of the Contract Documents, Part 1 - Design-Build Agreement, the sum specified in this Section 108-8 will be deducted from payments for the Work, not as penalty but as stipulated damages.

The Design-Builder will automatically be subject to stipulated damages by the Final Acceptance date on the Project and the Design-Builder hereby waives any requirement of written notice of default for failure to attain Final Acceptance of Project by the Final Acceptance date. The amount of stipulated damages will be deducted from payments for the Work under the Contract. The Design-Builder and the Surety will be liable for stipulated damages in excess of amounts due the Design-Builder under the Contract. Any stipulated damages may be collected by the LA DOTD under the retainage or performance bond held by the Surety for this Project or through any other remedy available to the LA DOTD by law. Failure on the part of the LA DOTD to deduct stipulated damages from payment for the Work under the Contract will not be a waiver of the rights of the LA DOTD to collect stipulated damages.

#### DB 108-8.1 Design-Builder's Stipulated Damages

Stipulated damages for failure to open to traffic and the failure to achieve Final Acceptance will not be assessed simultaneously.

Unless the entire Project is open to traffic, the charge of \$20,000.00 will be made for each Calendar Day that the Work remains uncompleted after the Final Acceptance date.

When the entire Project is open to traffic, the charge of \$1,500.00 will be made for each Calendar Day that the Work remains uncompleted after the Final Acceptance date.

#### DB 108-9 DEFAULT AND TERMINATION OF CONTRACT

The Design-Builder will be in default if any of the following occur:

- A) Failure to complete the Project by the Final Acceptance date;
- B) The Design-Builder becomes insolvent or a petition is filed in the Bankruptcy Courts of the US under Chapters 7 or 13 of the Bankruptcy Code naming the Design-Builder as debtor or conversion of a proceeding or petition from Chapter 11 to Chapter 7 or 13 of the Bankruptcy Code or seeks a forced respite under the laws of this state or similar debtor protection by courts of other states;
- C) Allowance of any final judgment to stand unsatisfied for a period of 14 Calendar Days;
- D) Assignment or arrangement for performance by others of all or part of the performance of the Contract, other than by subcontracting pursuant to DB Section 108-1, without written approval and consent in advance of the LA DOTD and the Surety in the case of an assignment of the entire Contract, and an assignment of Contract proceeds for the benefit of one or more creditors other than pursuant to a security interest in accordance with Louisiana Revised Statutes 10:9-101, et seq., without prior written approval and consent of the LA DOTD. Any such purported assignment will not be honored without evidence of compliance with this DB Section 108-8(D);
- E) Discontinuation of the prosecution of the Work;
- F) Failure to perform with sufficient workers, Equipment, or Materials to assure prompt completion of the Work;
- G) Performance of the Work unsuitably or neglect or refusal to remove Materials or replace or repair rejected Work;
- H) Failure to resume discontinued Work within ten Calendar Days after notice to do so:
- I) Failure to perform the Work in an acceptable manner, violation of any provision in the Contract, or failure to follow any federal, state, or local laws pertaining to performance;
- J) Failure to follow federal, state, or local laws, rules, and regulations concerning construction safety and health standards or permits or conditions upon the site of the Work which are unsanitary, hazardous, or dangerous to the health or safety of the Design-Builder's workmen or the public; or
- K) Fraud.

The LA DOTD will give written notice to the Design-Builder, with a copy to the Design-Builder's Surety, of the LA DOTD's determination that the Design-Builder is in default for any cause specified in this DB Section 108-8. The LA DOTD may give notice to the Design-Builder of its intent to put the Design-Builder in default under this DB Section 108-8 and specify a period of

time in which the Design-Builder shall cure the deficiency or a notice of default will be issued. Upon notice of default, the LA DOTD will have authority, without violating the Contract, to take prosecution of the Work out of the hands of the Design-Builder.

Within 30 Calendar Days of receipt of a notification of the Design-Builder's default, the Surety must present to the LA DOTD either a plan to assume performance of the Contract and procure completion of the Project or provide the LA DOTD in writing with a reasonable response for the Design-Builder's default. If no plan is presented by the Surety within 30 Calendar Days, or at any time if immediate action must be taken to protect the public interest or the safety of the public or workers, the LA DOTD will take prosecution of the Work out of the hands of the Design-Builder or Surety and may appropriate or use the Materials and/or Equipment on the Project or may enter into an agreement for completion of the Contract or use other methods as required for completion of the Contract in an acceptable manner. The Surety will then be responsible for payment to the LA DOTD of the cost of completion of the Project and stipulated damages assessed by the public entity up to the total amount of the bond. If the Surety has not timely completed the Project and a court of competent jurisdiction has determined that the Surety has in bad faith refused to take over the Project, the Surety will be responsible for the payment of any stipulated damages for any delay in completion of the Project as specified in the original Contract and any reasonable attorney's fees and court costs incurred by the LA DOTD in collection of payments required by this DB Section 108-8.

Nothing herein will be construed to require or obligate the LA DOTD to suspend Contract Time or to release the obligation of the Design-Builder and Surety for stipulated damages in accordance with DB Section 108-8.

The costs incurred by the LA DOTD due to the Design-Builder's default, including attorney's fees, or for completing the Work under Contract, will be deducted from any monies due or which may become due the Design-Builder. When this expense exceeds the sum which would have been payable under the Contract, the Design-Builder and Surety will be liable and will pay the LA DOTD the amount of such excess.

#### DB 108-10 TERMINATION OF DESIGN-BUILDER'S RESPONSIBILITY

The Contract will be considered complete when all Work has been satisfactorily completed, the final inspection made, and the Work accepted by the LA DOTD. The Design-Builder will then be released from further obligation except as set forth in the Design-Builder's Payment/Performance/Retainage Bond and DB Section 107.

Final Acceptance does not relieve the Design-Builder's obligations pursuant to any guaranty or warranty under the terms of the Contract. Upon expiration of any warranty or guaranty period, the LA DOTD will release any security tendered and issue a letter of release to the Design-Builder.

#### DB 108-11 TERMINATION OF CONTRACT

The LA DOTD may, by written notice, terminate the Contract or any portion thereof when, for reasons beyond either the LA DOTD's or Design-Builder's control, the Design-Builder is prevented from proceeding or completing the Work as originally contracted or when termination would be in the public interest. Such reasons for termination may include, but will not be limited to, executive orders of the President of the US relating to prosecution of war or national defense, national emergency which creates a serious shortage of Materials, orders from duly constituted authorities relating to energy conservation, and restraining orders or injunctions obtained by third party citizen action resulting from national or local environmental protection laws or where the issuance of such order or injunction is primarily caused by acts or omissions of persons or agencies other than the Design-Builder.

When a Contract, or a portion thereof, is terminated before completion of the Work, payment will be made for the Work completed. No claim for loss of anticipated profits will be considered.

Reimbursement for organization of the Work, other overhead expenses (when not otherwise included in the Contract), and moving Equipment and Materials to and from the Project will be considered.

Acceptable Materials obtained or ordered by the Design-Builder for the Work that are not incorporated in the Work will, at the option of the Design-Builder, be purchased by the LA DOTD at actual cost as shown by receipted bills and actual cost records at such points of delivery as designated.

Termination of a Contract or a portion thereof will not relieve the Design-Builder of responsibility for the completed Work nor will it relieve the Surety of obligation for any just claim arising from the Work performed.

# STATE OF LOUISIANA

# I-10 & I-12 COLLEGE DR FLYOVER RAMP DESIGN-BUILD PROJECT

EAST BATON ROUGE PARISH

STATE PROJECT NO. H.013897 FEDERAL PROJECT NO. H013897

# **REQUEST FOR PROPOSALS**

February 11, 2020 CONFORMED COPY

**CONTRACT DOCUMENTS** 

**APPENDIX 108A FORMS** 







# DESIGN-BUILD SECTION 108 APPENDIX 108A FORMS TABLE OF CONTENTS

 $Form \; SAF-Monthly \; Safety \; Report \; (Format)$ 

**Progress Narrative Format** 

#### **FORM SAF**

#### **Monthly Safety Report Format**

Design-Builder:					
Period Covered (Month and Year)	):				
Name of Design-Builder's Safety Manager:					
Item	Contract Total This Period	Contract Cumulative Tota			
Number of Man-Hours Worked (	construction)				
Number of Lost Workday Cases	(entire shift lost)				
Number of Restricted Workday (					
(partial shift lost or reassigned					
Number of Cases Requiring Med	ical Attention				
Number of Fatalities					
Number of On-Site Safety Meeti	ngs				
Number of On-Site Equipment A	ccidents				
Number of Vehicle Accidents, in					
accidents by vehicles working	g on the Contract				
Number of New Workers on the	Site During Period				
Number of New Worker Safety Orientations					
	Number of Supervisor/Foreman Safety Sessions				
Number of Site Safety Inspection	•				
<ol> <li>Describe circumstances surround</li> <li>Describe actions taken and/or pla</li> </ol>		•	ase.		
Signed for the Design-Builder:					
(Signature)	Desig	Design-Builder's Project Manager			
(Printed or typed name) Board Direct	etor (Date	*)			
(Date)					

#### **PROGRESS NARRATIVE FORMAT**

Design-Builder:			
Progress Repo	ort Number: Period Covered: _		
		(Enter inclusiv	re dates)
1. Summa	rry of design activity and progress:		
2. Summa	ary of construction activity and progress:		
3. Price C	enters started and/or completed during period:		
Price Center Code	Price Center Title	Started This Period (Enter date)	Completed This Period (Enter date)

4. Progress Check Points achieved this period:

Price Center Code	Progress Check Point Number	Description	Planned or Specified Date of Completion	Actual Date of Completion

- 5. Summary of Quality Control efforts:
  - a) Design (include results of any Design Reviews conducted during period):

	b)	Construction:
6.	Summa	ary of problems/issues that arose during the period and remaining issues to be d:
7.		ary of resolution of problems/issues raised in previous progress report or resolved the period:
8.		accident(s) during period (indicate type, frequency, and severity) and description of ive actions taken:
9.	any neg	ary of critical issues and proposed resolution. Discuss actions planned to correct gative float. Explain potential delays and/or problems and their estimated impact on nance and the overall completion date:
10.		s requested and/or required of the Louisiana Department of Transportation and pment, including Design Reviews and visits:
11.	Other it	tems:
12.	Photogr	raphs.
For th	e Desigi	n-Builder:

# STATE OF LOUISIANA

# I-10 & I-12 COLLEGE DR FLYOVER RAMP DESIGN-BUILD PROJECT

EAST BATON ROUGE PARISH

STATE PROJECT NO. H.013897 FEDERAL PROJECT NO. H013897

# **REQUEST FOR PROPOSALS**

February 11, 2020 CONFORMED COPY

**CONTRACT DOCUMENTS** 

# APPENDIX 108B BASELINE PROGRESS SCHEDULE







#### **APPENDIX 108B**

#### **BASELINE PROGRESS SCHEDULE**

(Critical Path Method Schedule)

#### 1.0 DESCRIPTION

The schedule submitted in accordance with DB Section 108 shall be prepared using the Critical Path Method (CPM).

#### 1.1 GENERAL

The Project shall be planned and documented using the Baseline Progress Schedule, a conventional CPM schedule in the form of an activity on node diagram based on the principles defined by the 2004 issue of the Construction Planning & Scheduling Manual published by the Associated General Contractors of America (AGC). The schedule shall be used for coordination and monitoring of all Work under the Contract, including, all activities of Subcontractors, design, and construction; shall compare the Work performed to the Contract Time and phasing requirements; and shall assign necessary resources for inspection and administration of the Contract.

Acceptance of the schedule by the Department's Project Manager shall not be construed to imply approval of any particular method or sequence of construction or to relieve the Design-Builder of providing sufficient Materials, Equipment, and labor to guarantee completion of the Project in accordance with the Contract. Acceptance shall not be construed to modify or amend the Contract or the date of completion therein.

Failure by the Design-Builder to include in the Baseline Progress Schedule any element of Work required for the performance of the Contract shall not excuse the Design-Builder from completing all Work required within the completion date(s) specified in the Contract notwithstanding acceptance of the schedule by the Department's Project Manager.

Float contained in the Baseline Progress Schedule is not for the exclusive use and benefit of either the Louisiana Department of Transportation and Development (LA DOTD) or the Design-Builder.

If the Design-Builder fails to comply with the provisions of this Appendix 108B – Baseline Progress Schedule, the Department's Project Manager may suspend payment for Price Center 1 (PC1), as per Part 2 – DB Sections 100s, DB Section 109.

1

#### 1.2 SCHEDULE SUBMITTALS

#### A) Ninety Day Schedule

Within 15 Calendar Days following the Contract Award, the Design-Builder shall submit to the Department's Project Manager, a detailed schedule for the first 90 days of Work and a generalized schedule for the balance of the Work. The detailed portion of this schedule shall meet the requirements of Section 1.2(B). The 90-

day schedule must be consistent with the Proposed Baseline Progress Schedule submitted with the Proposal unless otherwise agreed by the LA DOTD.

The 90-day schedule will be reviewed by the Department's Project Manager and revised by the Design-Builder to incorporate the Department's Project Manager's comments and to correct deficiencies. Upon acceptance by the Department's Project Manager, the 90-day schedule shall be used for all Project scheduling activities and updated monthly until the issuance of the accepted Baseline Progress Schedule.

#### B) Baseline Progress Schedule

Within 45 Calendar Days following the Contract Award, the Design-Builder shall prepare and submit a Baseline Progress Schedule for the entire Project to the Department's Project Manager for review and Approval. The Baseline Progress Schedule must be consistent with the proposed Baseline Progress Schedule submitted with the Proposal unless otherwise agreed by the LA DOTD.

The Design-Builder will incorporate into this schedule all Project activities, activities for the placement of orders and anticipated delivery dates of Materials and Equipment, activities assigned to Subcontractors, activities assigned to the LA DOTD or the Department's Project Manager and other outside agencies (such as, Design Reviews and permit reviews), and all utility Work or work by other contractors within or near the Contract limits.

#### C) Schedule Updates

See Section 3.3.

#### 2.0 MATERIALS

The Design-Builder shall furnish, maintain, and operate a Primavera P3 or P6 system that can produce a CPM network diagram using the precedence diagramming method and other reports and graphics as described within this Appendix 108B – Baseline Progress Schedule. In addition, the Design-Builder shall provide a microcomputer with Primavera P3 or P6 and necessary peripheral hardware for use by the Department's Project Manager in monitoring the scheduling system meeting this specification.

#### 3.0 SCHEDULE REQUIREMENTS

#### 3.1 GENERAL

The Design-Builder's Baseline Progress Schedule shall meet the following requirements:

A) Baseline Progress Schedule Format

The Design-Builder shall use the precedence diagramming methods. The Work Breakdown Schedule (WBS) of the Baseline Progress Schedule shall be formatted in a manner consistent with the pricing and payment method contained in the Contract.

B) Project Calendars

Holidays and non-Work days shall be established in coordination with the Department's Project Manager.

- C) Activities Data
  - 1) Activity Identification Number

Each activity shall have a unique identification number.

2) Activity Description

Each activity shall be clearly described. Use of descriptions referring to percent of a multi-element item (i.e., construct deck 50%) will not be acceptable. Separate activities shall represent different elements of multi-element activities (i.e., construct forms, install rebar, and pour concrete). Multiple activities with the same Work description shall include a location description.

3) Activity Duration

The Design-Builder shall subdivide the Work into individual activities having durations of no longer than 30 Working Days each. Exceptions to this rule will be reviewed by the Department's Project Manager on an activity by activity basis. If multiple shifts and/or overtime are anticipated during the development of activity durations, a list of affected activities and the shift/overtime assumptions shall be provided to the Department's Project Manager. If requested by the Department's Project Manager, the Design-Builder shall furnish production rates or other information needed to justify the reasonableness of activity time durations.

4) Expected seasonal weather conditions, such as precipitation and temperature, shall be included by the Design-Builder in the planning and scheduling of activities.

5) Start and Finish Dates

The earliest start date, earliest finish date, latest start date, and latest finish date shall be shown for each activity.

- Total float shall be shown for each activity. Total float is the full amount of time by which the start on an activity may be delayed without causing the Project to last longer.
- 7) The Baseline Progress Schedule shall contain none of the following:
  - a) Excessive leads or lags, as determined solely by the Louisiana Department of Transportation and Development;
  - b) Assigned constraints, except as specified in the Contract Documents or as specifically allowed by the Department's Project Manager;
  - c) Multiple calendars, except as allowed by the Contract Documents; or
  - d) Retained logic.
- 8) Activity Codes

Activities shall be coded to allow for the following summaries:

- a) Responsible party for the accomplishment of each activity (i.e., Design-Builder, Subcontractor, LA DOTD, and utility owner). The name of each Subcontractor shall be included as soon as they are approved by the LA DOTD. Only one party can be responsible for an activity;
- b) Phase/stage during which activity is planned to be accomplished, including design; and
- c) Area/location (i.e., Bridges, ramps, and mainline station).
- 9) Activity Constraints

The Design-Builder shall not constrain the start or completion of any activity unless specifically required by the Contract or specifically allowed by the Department's Project Manager.

#### 10) Activity Resources

The required labor and Equipment shall be shown for each activity as follows:

- a) Labor may be shown by trade, however, at a minimum the Department's Project Manager will accept total Person Working Days per activity or crew Working Days per activity. If crew Working Days are used, the crew size shall be indicated in the coding (i.e., a crew designated as PAVE4 equals a four Person paving crew); and
- b) Major Equipment, such as, pile drivers, large cranes, asphalt paving Equipment, and concrete finishing machines shall be shown for each activity.

#### 11) Material Quantities

Material quantities for each activity shall be indicated in the resource fields or the LA DOTD bid item number, whichever the Design-Builder prefers to utilize, when they become available. Material descriptions, such as, concrete, asphalt, guide railing, and signs shall be used. Material quantities will be used to verify the reasonableness of the activity durations and to ensure that all Work required by the Design-Builder is accounted for within the schedule.

#### 12) Price Center Designations

Price Center designations for labor, Material, and Equipment shall be included in the cost account fields for each activity resource.

#### 13) Activity Price

The total price per activity shall be included. The total of the price-loaded schedule shall equal the Lump Sum Contract Price. A labor, Material, and Equipment cost breakdown is not required, but may be provided at the Design-Builder's option.

#### D) Sequence of Operations

The logic diagram or PERT chart shall show the sequence and interdependence of activities required for complete performance.

#### E) Review of the Baseline Progress Schedule

The Design-Builder shall submit to the Department's Project Manager three copies of the logic diagram (PERT chart) and three copies of the following activities listings:

1) Activity Number Sort

Activities listed in ascending order of their numbers.

2) Total Float/Early Start Sort

Activities listed in ascending order based on amount of their float with consideration of activity early start dates.

An electronic back-up copy of the computerized Baseline Progress Schedule also shall be provided.

The Department's Project Manager will review the Baseline Progress Schedule and then hold a discussion meeting with the Design-Builder. Within two weeks from this meeting the Design-Builder shall make adjustment to the Baseline Progress Schedule to eliminate conflicts, objections, and ambiguities found by the Department's Project Manager. The Design-Builder shall submit for review three copies of the revised schedule materials as described above.

Upon completion of the final review by the Department's Project Manager, the Design-Builder shall incorporate the final revisions and submit two copies of the schedule, including the computerized Baseline Progress Schedule and three copies of each of the revised logic diagram (PERT chart) and computer printouts. The logic diagram (PERT chart) shall be on 279 mm by 425 mm size sheets and not a continuous diagram. This final submission shall be submitted for approval within one week of the Design-Builder's receipt of the revisions.

#### 3.2 LIST OF SUBMITTALS

Within 60 Calendar Days of NTP, the Design-Builder shall provide a list of submittals required under the Contract (i.e., Design Plans, Project Specifications, shop drawings, required permits, and erection/demolition plans). The list shall show a schedule submission date for each submittal and identify the earliest activity affected by each of these submittals. This list shall be revised and updated monthly with each schedule submission.

#### 3.3 SCHEDULE UPDATING

A) Monthly Progress Reports and Projections

The Design-Builder shall update the schedule monthly along with the monthly progress report. Each update shall show actual dates of activities started and completed; the percent of Work completed to date on each activity started, but not yet completed; and the status of procurement of critical Materials. The updated

schedule data shall be submitted to the Department's Project Manager electronically. The Design-Builder also shall provide updated activity number and total float/early start sorts, a 60 Working Day look-ahead bar chart by early start, and a narrative report. The narrative report shall include a description of problem areas, current and anticipated delaying factors and their estimated impact on performance of other activities and mandated contract dates, and the explanation of corrective action taken or proposed. *See* DB Sections 108-2.1 and 108-2.2.

The Department's Project Manager shall conduct a monthly review of the updated schedule. The review shall occur after receipt of the Design-Builder's updated information and shall serve as a forum to discuss slippages, remedies, revisions, and other relevant issues. The Design-Builder's appropriate design, construction, and scheduling personnel shall attend these working sessions. These reviews may result in the need for submission of revised schedules.

B) Logic Diagram (PERT Chart) Updates

The logic diagram (PERT chart) shall be updated by the Design-Builder every four months.

#### 3.4 CHANGES TO THE ACCEPTED BASELINE PROGRESS SCHEDULES

The Baseline Progress Schedule shall accurately reflect the manner in which the Design-Builder intends to proceed with the Project and shall incorporate the impact of delays and Change Orders when these factors can be accurately determined. All changes made to the schedule (i.e., the addition of activities, changes in logic, or changes in activity durations) shall be submitted in writing and are subject to written acceptance by the Department's Project Manager before inclusion in the Baseline Progress Schedule.

To initiate changes to the approved schedules, the Design-Builder shall meet with the Department's Project Manager and provide the information necessary to prepare a revised (updated) logic diagram (PERT chart) and computer-generated schedule listing.

#### 3.5 COMPLIANCE WITH THE SCHEDULE

The Design-Builder shall employ and supply a sufficient force of workers, Materials, and Equipment and shall prosecute the Work with such diligence so as to maintain the rate of progress indicated on the approved schedule to prevent Work stoppage and ensure completion of the Project within the Contract Time. Any additional or unanticipated costs or expense required to maintain the schedule, shall be solely the Design-Builder's obligation and shall not be charged to the LA DOTD unless provided for in other provisions of the Contract.

In the event a notice is received of a change to the Contract which is likely to cause or is causing delays, the Design-Builder shall notify the Department's Project Manager in writing within ten Calendar Days, of the effect, if any, of such change, Extra Work, suspension, or other conditions upon the Baseline Progress Schedule and shall state in what respects, if any, the approved Baseline

#### **Louisiana Department of Transportation and Development**

Progress Schedule should be revised with the reasons therefore. The reasons for these revisions must be succinct, comprehensive, and factual to merit consideration.

#### 4.0 PROGRESS CHECK POINTS AND PAYMENT

Specified schedule submittals and schedule updates shall be considered Progress Check Points.

The cost of preparing and updating the CPM schedule and meeting all other requirements of this specification shall be included in PC 1.

Payment will be made under Price Center 1 as per Part 2 – DB Sections 100s, Section 109.

# STATE OF LOUISIANA

# I-10 & I-12 COLLEGE DR FLYOVER RAMP DESIGN-BUILD PROJECT

EAST BATON ROUGE PARISH

STATE PROJECT NO. H.013897 FEDERAL PROJECT NO. H013897

**REQUEST FOR PROPOSALS** 

February 11, 2020 CONFORMED COPY

**CONTRACT DOCUMENTS** 

APPENDIX 108C KEY PERSONNEL QUALIFICATIONS AND REQUIREMENTS







#### APPENDIX 108C

#### **KEY PERSONNEL QUALIFICATIONS AND REQUIREMENTS**

In the qualifications specified below, the word "must" indicates a required minimum qualification.

- A) **Principal-in-Charge**: The Principal-in-Charge must have a minimum of 15 years of experience in the management of roadway and bridge construction projects of a similar scope, nature, and complexity as this Project.
- B) Design-Builder's Project Manager: The Design-Builder's Project Manager must have a minimum of ten years of experience in construction and management of roadway and bridge construction projects of a similar scope, nature, and complexity as this Project.
- C) **Design Manager:** The Design Manager must be a Louisiana-licensed Professional Engineer who is an employee of a Designer. The Design Manager must have a minimum of ten years' of professional engineering experience in the design of roadway and bridge projects with similar scope and complexity as this Project.
- D) Construction Manager: The Construction Manager must have a minimum of ten years of experience in construction and management of roadway and bridge construction projects of a similar scope, nature, and complexity as this Project.
- E) **Quality Manager:** The Quality Manager must have a minimum of 15 years of progressive experience in roadway and bridge design and/or construction with at least ten years of experience in Quality Control/Quality Assurance activities, including preparation and implementation of quality plans and procedures for design and/or construction.
- F) Design Quality Manager: The Design Quality Manager must be a Louisianalicensed Professional Engineer who is an employee of a Designer. The Design Quality Manager must have a minimum of five years of progressive experience in design Quality Control/Quality Assurance activities on roadway and bridge projects with similar scope and complexity as this Project.
- G) Construction Quality Control Manager: The Construction Quality Control Manager must be a Louisiana-licensed Professional Engineer with a minimum of ten years of progressive experience in roadway and bridge construction with at least seven years of experience in construction Quality Control/Quality Assurance activities (including management of construction quality programs) on roadway and bridge construction projects that are similar in scope and complexity as this Project. The Construction Quality Control Manager must have demonstrated experience in materials management. construction inspection. interpretation of specifications and sampling/testing procedures.
- H) Geotechnical Task Lead: The Geotechnical Task Lead must be a Louisianalicensed Professional Engineer who is an employee of a Designer. The Geotechnical Task Lead must have a minimum of ten years of experience in geotechnical investigation and design with demonstrated expertise in bridge

- structure foundation design and construction. If drilled shaft or mechanically stabilized wall design and construction is proposed to be utilized by the Design-Builder, then relevant drilled shaft and mechanical stabilized wall design and construction experience must be demonstrated.
- I) **Traffic Task Lead:** The Traffic Task Lead must be a PTOE and a registered Professional Engineer licensed in the State of Louisiana, with a minimum of five years of traffic analysis experience with traffic modeling, traffic signal warrants, and traffic signal timing.
- J) Roadway Task Lead: The Roadway Task Lead must be a registered Professional Engineer licensed in the State of Louisiana with a minimum of five years of professional engineering experience in roadway design engineering for the LA DOTD. (Engineering intern experience will not be counted).
- K) **Bridge Task Lead**: The Bridge Task Lead must be a registered Professional Engineer licensed in the State of Louisiana with a minimum of five years of professional engineering experience in structure design engineering for the LA DOTD. (Engineering intern experience will not be counted).

# STATE OF LOUISIANA

# I-10 & I-12 COLLEGE DR FLYOVER RAMP DESIGN-BUILD PROJECT

EAST BATON ROUGE PARISH

STATE PROJECT NO. H.013897 FEDERAL PROJECT NO. H013897

# **REQUEST FOR PROPOSALS**

February 11, 2020 CONFORMED COPY

**CONTRACT DOCUMENTS** 

DB SECTION 109 – LUMP SUM PRICE, PROGRESS, AND PAYMENT







#### **DB SECTION 109**

#### **LUMP SUM PRICE, PROGRESS, AND PAYMENT**

This Design-Build (DB) Section 109 describes and specifies the lump sum pricing concepts, specifies the means of determining the Work progress, and establishes the procedures for requesting and making payment.

#### DB 109-1 LUMP SUM PRICING CONCEPT

The Price Center (PC) concept will be used for all pricing. The price for each PC will be reflected as a Price Center Value (PCV) on Form SP. The sum of all of the PCVs will be the Lump Sum Contract Price.

The pricing concepts are summarized as follows:

- A) The Project is divided into Sections (see Form PCD and Form SP);
- B) Price Centers are identified and defined for Project-wide activities and construction activities within the Sections;
- C) Price Center Values (lump sum prices or the sum of unit priced items) are assigned to each PC and to designated activities within each PC by the Design-Builder, with the Approval of the Department's Project Manager, in his sole discretion;
- D) A Contract Periodic Payment Schedule (PPS-C) is prepared by distributing the PCVs over the period of performance of the Work within each PC on a cumulative amount earned basis (a time-price curve). The time-price curve for the Project as a whole is determined by summing the cumulative amounts earned for the PC;
- E) Progress Check Points (PCP) designated by the Louisiana Department of Transportation and Development (LA DOTD) and Design-Builder are identified and defined for each of the PCs, with the Approval of the Department's Project Manager;
- F) The date when achievement of the PCPs is planned is identified and shown on a Schedule of PCPs, to be Approved by the Department's Project Manager; and
- G) The sum total of all the Price Centers must equal the Lump Sum Contract Price.

Details of the process are described in this Design-Build Section 109.

#### **DB 109-1.1** Price Centers

#### **DB 109-1.1.1 General Requirements for Defining Sections and Price Centers**

Form PCD shows the titles and limits of Sections and PCs as agreed to by the Design-Builder and LA DOTD. The Design-Builder may only adjust the PC titles, contents, and limits subject to the

requirements noted below, but must designate Sections and PCs of a similar magnitude and nature to those shown on Form PCD. Any adjustments to the PC titles, contents, and limits are subject to Approval by the Department's Project Manager, in his sole discretion.

The Design-Builder shall divide the Project into PCs each representing one or more groups of inter-related Work forming part of the Project. The Design-Builder shall use the following indicators to create the Sections and PCs:

- A) Use Section "A" for non-construction Price Centers, including the following, as applicable:
  - 1) Price Center 1 for preliminaries and general requirements, including activities shown in Form PC1 and Table 109-2;
  - 2) Price Center 2 for Project-wide engineering and design activities, including activities shown in Form PC2;
  - 3) Price Center 3 for Maintenance of Traffic activities, including those shown on Form PC3;
  - 4) Price Center 4 for Project-wide environmental compliance and mitigation activities shown on Form PC4; and
  - 5) Price Center 5 for Hazardous Materials and contaminated substance remediation activities, including activities shown on Form PC5.

Price Centers 1 through 5 are reserved for Section "A" for the activities described above;

- B) Use Sections "B," "C," and so on for construction Sections and construction PCs. Price Center numbering for Sections subsequent to Section "A" must always begin with PC 6. For example, Section "B" will begin with PC 6, as will Sections "C" and beyond. Thus, there will be only one each of PCs 1 through 5 for the Project. However, there may be multiple PCs 6 and above for the Project. For clarity, each PC 6 and above must be identified by Section and PC number (i.e., Price Center B-6 for Section "B," PC 6, and so on);
- C) Each construction PC must represent a series of Work activities comprising a complete Project component when constructed. *See* Form SP; and
- D) Each Price Center must have two or more Progress Check Points.

For all PCs except PCs 1, 2, 3, 4, and 5 (Forms PC1, PC2, PC3, PC4, and PC5), the Design-Builder shall provide a description identifying the scope of Work for each PC in bulleted or narrative form on Form PCD. The Design-Builder shall include a list of the key components shown on Form SP in each PC description. The Design-Builder shall describe all the Work encompassed within each PC and clearly cross reference items of a similar nature that are included in other PCs.

#### DB 109-1.1.2 Mobilization

Mobilization must be an activity in PC 1. Mobilization must not exceed six percent of the Lump Sum Contract Price.

#### **DB 109-1.1.3** Material Delivered To The Site

If the Design-Builder plans to request payment for Material delivered to the site, it must show delivery of the Material as an activity of the associated Price Center(s). *See also* DB Section 109-5.3.

#### **DB 109-1.1.4 Specific Rules For Price Centers**

The following rules apply for Price Centers.

A) Price Centers 1 through 5

The Design-Builder may add Project-wide activities to Forms PC1 through PC5, but must not delete any of the activities shown on Forms PC1 through PC5.

- B) Other Price Centers
  - 1) Unless agreed to by the LA DOTD, Price Centers must not contain more than one Critical Path; and
  - 2) The Design-Builder may find it beneficial to place significant portions of the Project that will be completed by a separate Subcontractor and/or represent significant differences in crafts and/or trades, such as utility relocations, in separate PCs.

#### **DB 109-1.2** Contract Periodic Payment Schedule

The PPS-C shows the planned amount payable to the Design-Builder for each month of Work carried out in the PCs, subject to conditions stated in the Contract. The PPS-C will be the basis for the amounts of periodic payments. However, accelerated payments may be made in accordance with DB Section 109-5.7.

The Design-Builder shall develop and submit the PPS-C, based on its Proposal Periodic Payment Schedule, to the Department's Project Manager within 45 Working Days of NTP for review and Approval. The Design-Builder shall develop the PPS-C in accordance with this DB Section 109-1.2. The PPS-C, upon written Approval of the Department's Project Manager, as updated by the Design-Builder and Approved by the Department's Project Manager, is incorporated by reference to this Contract.

#### DB 109-1.2.1 General Requirements for the Contract Periodic Payment Schedule

The Design-Builder shall develop and submit the PPS-C broken down to each Section and PC. The Sections and PCs in the PPS-C must match those shown on Form PCD. The Design-Builder shall make no changes in PCVs except as authorized by Change Orders.

The PPS-C must cover the entire period of the Contract in monthly increments, through Final Acceptance, using months and years on the Gregorian calendar, starting at the date of NTP.

The Design-Builder shall make the cumulative payment percentages shown on the PPS-C compatible with the progress of the Work indicated in its Baseline Progress Schedule.

All Price Centers, regardless of measurement and payment method, must be shown on the Contract Periodic Payment Schedule.

#### **DB 109-1.2.2** Developing the Contract Periodic Payment Schedule

The Design-Builder shall distribute the PCV of each PC over the period of the Contract within the limitations described in this DB Section 109-1.2.2 to indicate the Design-Builder's desired payment schedule.

There will be no advance payment and there will be no separate PC for mobilization. Mobilization costs must be included in PC 1.

The sum of the Price Center Values must equal the Lump Sum Contract Price.

The Design-Builder shall determine the monthly cumulative payment distribution of the PCV over the duration of the Contract for each PC. The resulting curve must be the PPS-C for each PC.

The time-price curve for each PC must be developed in such a manner that the amount planned to be earned for any month preceding the date of a PCP must not be less than ten percent of the PCV.

The Design-Builder shall do the following to determine the Contract Periodic Payment Schedule for the Contract:

- A) For each Price Center list each monthly cumulative payment for each month for that Price Center; and
- B) For each month, sum the planned cumulative payments for the PCs to determine the planned maximum cumulative Contract payment for each month of the Contract.

#### DB 109-1.2.3 Review of the Contract Periodic Payment Schedule

In addition to the procedure for revision of the PPS-C pursuant to DB Section 109-1.4.4, the Department's Project Manager will carry out a detailed examination and review of the PPS-C, the

PCPs, and the dates stipulated for their achievement and an assessment of the extent to which the Work has been carried out up to the date of such review, in the following events:

- A) The Department's Project Manager Approves a revised Baseline Progress Schedule; or
- B) The Department's Project Manager grants an extension of time in accordance with DB Sections 104-7, 104-8 and 108-6; or
- C) The Department's Project Manager orders a suspension of the Work or any part thereof; or
- D) The Department's Project Manager instructs a change under DB Sections 104-7 or 104-8; or
- E) Following the suspension of payment pursuant to DB Section 109-6.1, the relevant PCP has not been achieved within three months of the date stipulated in the Schedule of PCPs; or
- F) There is a significant change in a PCV by reason of a determination of the Department's Project Manager in accordance with the Contract.

#### DB 109-1.2.4 Cooperation

The Design-Builder shall cooperate with and, to the best of the Design-Builder's ability, assist the Department's Project Manager in making any such detailed examination pursuant to DB Section 109-1.2.3. The Design-Builder shall provide all such information as may be reasonably required in connection therewith at no increase in Lump Sum Contract Price or extension in time. If, as a result of this detailed examination, the Department's Project Manager is of the opinion that, in relation to any PC, the relationship between periodic payments and progress of the Work and the degree of control over periodic payments has not been or will not be maintained, then the Department's Project Manager may give 30 Calendar Days written notice to the Design-Builder to prepare a revised PPS-C and/or a revised Schedule of PCPs that will, in the Department's Project Manager's opinion, restore, so far as reasonably practicable, said relationship and degree of control. On the expiration of the said notice and after considering any representations the Design-Builder may have made in the meantime, the Department's Project Manager will, if still of the opinion that revisions ought to be made, revise the PPS-C and/or the Schedule of PCPs in any manner that the Department's Project Manager sees fit, based on the rate of progress of the Work which the Department's Project Manager anticipates and with the objective of restoring, so far as is reasonably practicable, said relationship and degree of control.

#### DB 109-1.3 Progress Check Point Descriptions and Schedule of Progress Check Points

The Design-Builder shall establish and describe PCPs that define significant events and/or reflect certain or significant accomplishments towards the completion of Work within each PC that can be readily identified without resorting to measurement of quantities. A PCP is a defined step towards the completion of Work within a PC identified in the Schedule of Progress Check Points. Progress Check Points were defined by the Design-Builder in its Proposal and were approved by

5

the LA DOTD with acceptance of that Design-Builder's Proposal. Any changes to the PCPs after submission of the Design-Builder's Proposal are subject to the Approval of the Department's Project Manager, in his sole discretion. The Design-Builder shall not alter PCPs or the Schedule of PCPs without the Approval of the Department's Project Manager.

For each PC, the Design-Builder shall identify and list the PCPs that are reflective of the Baseline Progress Schedule. For each PCP identified, the Design-Builder shall provide a detailed description of the Work to be accomplished using Form PCP.

The Design-Builder shall show its designated Progress Check Points and LA DOTD-designated Progress Check Points, if any, on Form PCP.

The Design-Builder shall develop a numbering system for PCPs that readily ties each PCP to its specific PC. The Design-Builder shall number PCPs within the same PC sequentially over time.

If the Design-Builder plans to request payment for Material, products, or components delivered to the Site, it must provide for each PC a specific description of the Material, products, or components, including estimated quantities of each. Material, products, or components of a similar type, such as different sizes of Culvert, may be combined in a single PCP for a given PC. The Design-Builder shall list similar Material within separate PCs separately for each PC.

The Design-Builder shall complete the Schedule of PCPs by selecting events which represent the completion of significant activities, including delivery of Material, products, or components to the Site, to be undertaken by the Design-Builder and that are in accordance with the proposed methods and sequence of design and construction.

The Design-Builder shall not describe Progress Check Points in terms of "percent complete."

The Design-Builder shall enter the scheduled month of completion for each PCP in each PC in the column provided. The Design-Builder shall express the months in terms of months after NTP.

Individual Progress Check Points must meet the following requirements:

- A) There must be Progress Check Points at the start and completion of Work in a Price Center;
- B) If the duration of the Work on a PC exceeds six months, the Design-Builder shall identify and describe additional interim PCPs so that PCPs are not more than three months apart;
- C) Progress Check Points must signify the completion of elements of the Work that can be readily identified as being completed without resorting to conventional measurement of quantities;
- D) The Design-Builder shall relate Progress Check Points to activities on the Critical Path, where practicable;

- E) There must be no further periodic payments for a Price Center after achieving the last PCP in a Price Center;
- F) For PC1, PCPs for each activity in this DB Section 109-1.3(F)(1) through (5) must be shown in accordance with due dates established by the LA DOTD when such dates are specified in the Contract. Otherwise, the PCP dates must be as designated by the Design-Builder on Form PCP for each of the following:
  - 1) Mobilization must be paid such that 100% of the mobilization costs, not to exceed six percent of the Lump Sum Contract Price, must be paid out by the time that 50% of the Lump Sum Contract Price has been paid on the Project;
  - 2) Submittal (or resubmittal) of and issuance of the Department's Project Manager's written Approval (if specified) for the following items:
    - a) Safety Plan;
    - b) Quality Plan;
    - c) Baseline Progress Schedule; and
    - d) Other plans to be submitted;
  - 3) Provision of the following:
    - a) Facilities and Equipment for the Louisiana Department of Transportation and Development; and
    - b) The Design-Builder's temporary facilities;
  - 4) Removal of temporary and Design-Builder provided facilities and site cleanup, landscaping, and restoration; and
  - 5) Periodic audits and updates of the Quality Plan and Safety Plan.

For PC 1, PCPs must be at three month intervals covering all activities not covered in this DB Section 109-1.3(F)(1) through (5);

- G) For preconstruction engineering and design (Price Center 2), the following particular rules apply:
  - There must be PCPs at the start of design and at the receipt of the Department's Project Manager's written acknowledgement after the 100% Design Review as per DB Sections 111-9.4 and 111-12.5 for each Design Unit identified by the Design-Builder;
  - 2) The Design-Builder must include additional intermediate Progress Check Points; and

- 3) The final Progress Check Point must be the submission and Approval of As-Built Plans;
- H) The Design-Builder shall show the month each Progress Check Point is to be completed on Form PCP;
- I) For PCPs relating to payment for Material delivered to the site, the Design-Builder shall indicate the planned month of delivery of the Materials as described on Form PCP;
- J) The Design-Builder shall include any Louisiana Department of Transportation and Development-designated PCPs on Form PCP;
- K) For PC 3, the submittal of the Maintenance of Traffic Plan and its updates must be PCPs. The Design-Builder shall show major traffic shifts and detour changes as PCPs;
- L) For PC 4, environmental compliance and mitigation, the submittal of specified plans must be PCPs. The Design-Builder shall set PCPs for on-going activities at no greater than three month intervals; and
- M) For PC 5, Hazardous Materials remediation, submittal of plan(s) and report(s) and PCPs as may be required if harmful and/or Hazardous Materials are encountered.

#### **DB 109-1.4** Revisions During the Contract

#### **DB 109-1.4.1 Revisions to Price Centers**

In the event that revisions to the PCs are required during the Contract, the following procedures must apply:

- A) Where new PCs are required, the Design-Builder shall revise and submit the following to the Department's Project Manager for written Approval:
  - 1) Form SP;
  - 2) Form PCD; and
  - 3) Form PCP.
- B) Where revisions to existing PCs are required, the Design-Builder shall revise and submit the following to the Department's Project Manager for written Approval:
  - 1) The appropriate revised Price Center description on Form PCD;
  - 2) Any change to Form SP; and
  - 3) Revisions to Form PCP to reflect new Progress Check Points or changes in Progress Check Points.

DB Section 109

#### **DB 109-1.4.2 Revisions to Schedule of Prices**

The Design-Builder shall revise the affected PCVs and Form SP to incorporate any change to the Lump Sum Contract Price. The Design-Builder shall update Forms SP and PCD and Forms PC1, PC2, PC3, PC4, PC5 and beyond, as appropriate, and submit them to the Department's Project Manager for written Approval.

#### DB 109-1.4.3 Adjustments to Schedule of Progress Check Points (Form PCP)

In the event that revisions to the Schedule of PCPs (Form PCP) are required during the Contract, which revisions are subject to the Approval of the Department's Project Manager, in his sole discretion, the following procedures must apply:

- A) In the event that a PCP is not achieved, the Department's Project Manager will order the Design-Builder to revise and submit the Baseline Progress Schedule and the Schedule of PCPs (Form PCP) to update the following:
  - 1) The date by which the non-achieved, changed, or added PCP(s) will be achieved; and
  - 2) The schedule for any affected subsequent PCP which may not be achieved by the originally designated date;
- B) The Design-Builder shall revise the Schedule of PCPs (Form PCP), subject to the Approval of the Department's Project Manager, to show changes to affected PCPs;
- C) In the event of a revision of the Baseline Progress Schedule, the Design-Builder shall revise dates of the affected PCPs, subject to the Approval of the Department's Project Manager;
- D) In the event of changes to Work, the Design-Builder shall make such changes, additions, or deletions to only those affected PCPs so identified in the ordered change, subject to the Approval of the Department's Project Manager;
- E) In the event that a PCP is changed as result of a time extension in accordance with DB Sections 104-7.1 and 104-8, the Design-Builder shall change those dates affected by the time extension, subject to the Approval of the Department's Project Manager;
- F) In the event that a PCP is changed as a result of a suspension of Work order in accordance with DB Section 104-7.2, the Design-Builder shall change those dates affected by the suspended Work, subject to the Approval of the Department's Project Manager; and
- G) In the event that the Design-Builder's progress exceeds that shown on the Schedule of PCPs, and payment is made at an accelerated rate in accordance with DB Section 109-5.7, the Design-Builder shall revise the Schedule of PCPs (Form PCP), as necessary, to reflect any planned changes to the Schedule of PCPs, subject to the Approval of the Department's Project Manager.

#### **DB 109-1.4.4** Revisions to the Contract Periodic Payment Schedule

If the Design-Builder's progress is such that PCP(s) are completed prior to the date(s) shown on the Schedule of PCPs (Form PCP) and payment is made at an accelerated rate in accordance with DB Section 109-5.7, the Design-Builder shall adjust the PPS-C for the affected PC(s) and submit the revised PPS-C to the Department's Project Manager for written Approval.

The Design-Builder shall submit any requests to allow any change to its PPS-C for a PC to reflect changes in timing of the Work within a given PC to the Department's Project Manager for Approval. No change in PCVs will be permitted except to reflect changes in Lump Sum Contract Price made through Change Orders. The Design-Builder shall accompany any such requests to allow any changes to the PPS-C with the following:

- A) Proposed revisions to the Baseline Progress Schedule to reflect the change in schedule; and
- B) Proposed revisions to the PCP descriptions and/or Schedule of PCPs (Form PCP) consistent with the requested change in the PPS-C.

The LA DOTD, in its sole discretion, may Approve the requested change to the PPS-C and/or proposed revisions to the Baseline Progress Schedule, PCP descriptions, and/or Schedule of PCPs (Form PCP), but will be under no obligation to do so.

Documentation of any changes in the Contract Periodic Payment Schedule will be made as a no-cost Change Order.

When revisions are made to the PPS-C in accordance with the Contract, the Department's Project Manager will reduce or extend the period over which periodic payments may be made, if necessary.

#### DB 109-2 MEASUREMENT/DETERMINING PROGRESS

Unless specified otherwise in the Contract Documents, there will be no measurement of quantities to determine payment due, except for any unit price items.

The Design-Builder shall measure unit price items as specified in DB Sections 109-2.6 and 109-5.2, or per the Project specifications developed by the Design-Builder and accepted by the LA DOTD for items that have unit prices.

For PCs and/or Change Orders paid on a force account basis, the Design-Builder shall substantiate progress with submittal of statements specified in DB Section 109-8.1.2.

For PCs and/or Change Orders paid on a unit price basis, the Design-Builder shall substantiate progress with submittal of invoice documents specified in DB Section 109-5.2.

For all Work paid on a lump sum basis, the achievement of Progress Check Points must be determined as set forth in DB Sections 109-2.1 through 109-2.5.

#### DB 109-2.1 **Price Center 1**

Where a PCP requires the submittal of insurance certificates (in addition to the initial submission of the insurance certificates at the time of Contract execution) or similar documents, the PCP is met when the document has been delivered to the Department's Project Manager and content of the document is shown to meet the Contract requirements and the Department's Project Manager notifies the Design-Builder in writing of that determination.

Where a PCP requires the submittal of a specified plan or similar document, the PCP is met when the plan has been submitted to the Department's Project Manager for Approval and/or Consultation and Written Comment, as appropriate, and the Department's Project Manager issues the Approval and/or written comment(s), as appropriate, relative to the plan or document.

If Design Plans or documents are returned to the Design-Builder without the Department's Project Manager's written acknowledgement, the Design-Builder shall not have met the PCP.

Mobilization must be invoiced at the end of the period following submittal of a Baseline Progress Schedule and the PPS-C that the Department's Project Manager acknowledges in writing meets the Contract requirements.

For continuing activities listed in Table 109-2, the PCPs, which must be at three month intervals, are met when the specified standards and/or requirements, such as those listed in Table 109-2, are met.

**TABLE 109-2** PRICE CENTER 1 CONTINUING ACTIVITIES STANDARDS

ACTIVITY	REQUIREMENT/STANDARD
Project Management and Construction Management	• Monthly progress reports prepared and submitted in accordance with DB Section 108-2.3;
	• Key personnel are on site and meet the requirements of DB Section 108-3 and Appendix 108C;
	• Meetings conducted and attended, and minutes prepared in accordance with, DB Section 105-11;
	<ul> <li>Baseline Progress Schedule submitted and maintained in accordance with DB Sections 108-2.1 and 108-2.2 and Appendix 108B;</li> </ul>
	Required notices given to the Department's Project Manager in timely manner; and
	Contract Submittal List submitted and updated in

11

ACTIVITY	REQUIREMENT/STANDARD
	accordance with DB Section 108-2.3.5 and Appendix 108B.
Quality Control of Management and Construction	<ul> <li>Quality Plan and updates submitted and received Department's Project Manager's written acknowledgement in accordance with DB Section 113-1.</li> <li>Management and construction activities conducted in accordance with the Quality Plan;</li> </ul>
	<ul> <li>Sampling and testing conducted in accordance with DB Section 112-2.2; and</li> <li>Documentation prepared and maintained in accordance with DB Section 112.</li> </ul>
Security	<ul> <li>Site Security Plan and updates submitted and Department's Project Manager's written acknowledgement of Site Security Plan received in accordance with DB Section 107-6.2; and</li> <li>Security facilities maintained and security services provided in accordance with the Site Security Plan.</li> </ul>
Facilities and Equipment provided for Louisiana Department of Transportation and Development	Facilities and Equipment provided, maintained, and cleaned, and utilities provided and paid for.
Safety	<ul> <li>Safety Plan and updates submitted and received Department's Project Manager's written acknowledgement in accordance with DB Section 107-5; and</li> <li>Construction Work conducted in accordance with DB Section 107 and the Safety Plan, including submittal</li> </ul>
Communications	of required reports.  • Courier service provided.
Design-Builder's Temporary Facilities and Site Maintenance	<ul> <li>Site and facilities maintained in accordance with DB Sections 107 and 105-7.</li> </ul>
Insurance	• Specified levels of insurance maintained in accordance with DB Section 107.
Public Information	<ul> <li>Public Information activities provided, as requested by the LA DOTD.</li> </ul>
Warranty or Guarantee	Cost of the warranty or guarantee, as required by the Contract.

#### **DB 109-2.2 Price Centers Associated with Engineering and Design**

The PCPs are met when the requirements for preconstruction engineering; design and design management; and design QC, including Design Reviews, have been achieved for the applicable Design Unit including the specified reports, the documentation and QC records, the certifications of the Designer and the Design QC Manager, and the Department's Project Manager's written acknowledgement. In the case of design studies and/or reports, the PCP is met when the Department's Project Manager issues a written acknowledgement regarding the study or report.

Progress will be determined on a cumulative percent complete basis consistent with the percent complete shown on Form DUS (see DB Section 111-3) as agreed between the Design-Builder and the Department's Project Manager.

#### DB 109-2.3 **Price Centers 3 through 4**

The PCPs are met when specified plans, reports, and/or updates are submitted and the Department's Project Manager issues a written acknowledgement that they meet Contract requirements.

Progress Check Points for Maintenance of Traffic are met when Maintenance of Traffic measures meeting Contract requirements are implemented and when planned traffic switches are made.

#### DB 109-2.4 **Price Center 5, Hazardous Materials Remediation**

There will typically be no PCPs for PC 5, Hazardous Materials Remediation, except for any specified investigations, reports, and plans.

#### DB 109-2.5 **Price Centers Associated with Construction**

Whether the PCP is identified by the Design-Builder in its Schedule of PCPs (Form PCP) as requiring the completion of an entire PC or partial completion of Work associated with a PC, the PCP is met only when all components within the PCP are constructed in accordance with Contract requirements.

The Design-Builder must comply with the Quality Control requirements before the Progress Check Point is met.

The Progress Check Point will not be considered met until temporary erosion control measures are in place.

Progress Check Points will not be considered met until applicable environmental requirements have been met.

### DB 109-2.6 Unit Priced Work

In computing amounts in estimates or Work done under unit prices, all estimates, including the final, will be made for actual quantities of Work performed and Material placed in accordance with the requirements contained in the Design-Builder's Project specifications, Design Plans, and standard sheets (except as provided under DB Section 109-6.3) as determined as per DB Section 109-5.2, and the resulting quantities involved in the Contract must be accepted as final, conclusive, and binding upon the Design-Builder.

### DB 109-3 CHANGES TO LUMP SUM CONTRACT PRICE

The Lump Sum Contract Price must be increased or decreased only by a Change Order issued in accordance with DB Sections 104-7, 104-8, and/or 109-8, and 109-9.

The Design-Builder shall revise the PCVs in accordance with the terms of a Change Order and submit the revisions to the Department's Project Manager for written Approval.

The Department's Project Manager may decide the applicable PC for the purpose of any revision in accordance with this DB Section 109-3 if and insofar as the same is not identified in the pricing documents, and shall notify the Design-Builder in writing upon making any such decision.

Notwithstanding this DB Section 109-3, the Department's Project Manager may decide not to include a sum payable to the Design-Builder pursuant to the Contract in a PCV, in which case the Department's Project Manager will notify the Design-Builder of the decision and the Design-Builder may apply for payment of the sum in accordance with DB Section 109-5.

### DB 109-4 CONTRACT PAYMENTS

Payments to the Design-Builder for Work satisfactorily performed will be made monthly.

### **DB 109-4.1** Scope of Payment

The Design-Builder shall receive and accept compensation provided for in the Contract as full payment for furnishing all Material and for performing all Work under the Contract in a complete and acceptable manner and for all risk, loss, damage, or expense of whatever character arising out of the nature of the Work or the prosecution thereof.

### **DB 109-4.2** Payment Concept

Payment will be calculated using the PPS-C except for Work performed under other specified means, such as unit prices and/or force account (*see* DB Sections 109-5.2 and 109-8.1.2).

The Design-Builder will be paid monthly based on the percentages and amounts shown on the PPS-C for each PC developed in the manner described in DB Section 109-1.2.2 except as provided in DB Section 109-6.1.

If Work defined for a PCP in a PC is not completed by the date shown on the Schedule of PCPs (Form PCP), payment will be suspended at the previous month's level for the affected PC(s). Payments will be resumed in the affected PC upon meeting of the designated PCP.

Payment will be based on the PPS-C. No payment will be made until the PPS-C is Approved by the Department's Project Manager and incorporated by reference into the Contract.

Requirements relating to requests for payment for the Work are set forth in DB Section 109-5.

Except for PCs paid on a force account or unit price basis, the PPS-C sets out the maximum accumulative percentage of each PCV (or part thereof) in relation to each month for which the Design-Builder may apply for payment in accordance with this DB Section 109-4.2, subject to the achievement of relevant PCPs. Payment for PCs paid on a force account or unit price basis must be determined per DB Section 109-8.1.2 and DB Section 109-5.2, respectively.

### **DB 109-4.3** Progress Payments

No payment will be made for Work until its completion in accordance with the Contract.

### DB 109-4.4 No Payment on Design-Builder's Non-Compliance

No payment will be completed so long as any lawful or proper direction to the Design-Builder by the Department's Project Manager or his/her designee concerning the Work or Material has not been complied with. *See* also DB Section 109-6.1.

#### **DB 109-4.5** Claims

In accordance with Louisiana Revised Statutes 48:256.5(D), the LA DOTD will withhold from progress payments and the final payment 125% of any amounts claimed after receipt by the Undersecretary of the LA DOTD of a sworn statement of amount due from the Design-Builder, to the extent of payments due and owed the Design-Builder after receipt of said claim.

### DB 109-5 REQUESTS FOR PERIODIC PAYMENT

The Design-Builder shall submit all requests for periodic payment to the Department's Project Manager with the monthly progress report (*see* DB Section 108-2.3) signed by the Design-Builder's Project Manager, except that the request for final payment must be signed by the Design-Builder's Principal-in-Charge. The Design-Builder shall submit the request by the fifth day of each month (if a holiday, the next Working Day) or other mutually agreed date.

The Design-Builder's Project Manager, QA/QC Manager, and Design Manager must execute the certifications on Form RPP.

Mobilization will be paid per DB Section 109-2.1.

The Design-Builder shall submit the Request for Periodic Payment using the format illustrated in Form RPP (*see* Appendix 109A). The Design-Builder shall complete the Request for Periodic Payment in accordance with the instructions shown on Form RPP. The maximum cumulative payments at any point in time must not exceed the sum of planned cumulative payment for each PC as shown on the PPS-C, except when the Design-Builder meets PCPs in advance of the dates shown on the Schedule of PCPs (Form PCP). In such case, the Design-Builder shall adjust the maximum payment to incorporate the cumulative payment shown on the PPS-C for PCP(s) achieved in advance of the date(s) shown on the Schedule of PCPs (Form PCP). *See also* DB Section 109-5.7.

The Design-Builder shall complete and submit, as part of its Request for Periodic Payment, the certificate of achievement of PCPs on Form RPP, listing the PCPs the Design-Builder considers to have been achieved in the previous month. The Design-Builder's Project Manager and the Design-Builder's QA/QC Manager must sign the draft certificate of achievement of PCPs. The Request for Periodic Payment will have no effect until countersigned by the Department's Project Manager pursuant to DB Section 109-6.

### **DB 109-5.1** Payment Requests with the Monthly Progress Report

Each application for periodic payment must contain the following:

- A) The amount claimed to be payable using Form RPP, setting out the percentage and amount of each PCV claimed according to the PPS-C, including amounts due under force account PCs and/or Change Orders;
- B) Any other amount claimed to be payable or deducted pursuant to a determination of the Department's Project Manager, identifying the relevant determination; and
- C) A PCP certificate included on Form RPP indicating the PCPs the Design-Builder considers to have been achieved during the preceding month and certifying compliance with Contract requirements. The certification must be signed by the Design-Builder's Project Manager, Construction Quality Control Manager (CQCM), and Design Quality Control Manager.

The Design-Builder shall make payment application for any Work where PCPs have been met in advance of the time or date shown on the Schedule of PCPs (Form PCP), subject to meeting all preceding PCPs in the applicable PC, in accordance with DB Section 109-5.7.

### **DB 109-5.2** Unit Price Work

For any unit price Work, the Design-Builder shall submit a summary table of quantities with the Request for Periodic Payment indicating location, item number and description, quantity, unit

price, and total amount due for the period covered by the Request for Periodic Payment. The Design-Builder will attach copies of quantity measurement notes or field book entries stamped and signed by a Louisiana-licensed Professional Engineer or surveyor assigned in the Design-Builder's Construction Quality Management Plan (CQMP). The Design-Builder's Project Manager and the CQCM must sign and date the summary table.

The Design-Builder shall measure quantities for any unit price Work as per DB Section 109-2.6.

### DB 109-5.3 Payment for Stockpiled or Stored Material

### **DB 109-5.3.1 General**

Payment for stockpiled or stored Material will be considered only for Materials anticipated to be stored for periods in excess of 90 Calendar Days. When approved, advance payments may be made for fabricated or natural Materials that are to be incorporated in the Project when stockpiled Materials are stored on the Project or in a dedicated stockpile at an approved site outside the limits of the Project within the State of Louisiana. Payments will be limited to durable Materials described herein and will represent a significant portion of the project cost. Perishable articles and small warehouse items are not included. These Materials must meet the requirements of the Contract. Payment for stockpiled or stored Materials will not constitute acceptance. The Design-Builder shall protect the Material from damage while in storage.

Payment for Materials stored outside the State of Louisiana will be considered, subject to approval of the Department's Project Manager. This will generally be limited to adjacent states, except in cases where it will be in the best interest of the LA DOTD to pay for these Materials.

Payment may be made for the invoice price for the Materials, which must not exceed 85% of the PC which includes the Materials. For fabricated Materials purchased from commercial sources and delivered to approved storage, partial payment may be the invoice price plus freight and taxes. The Design-Builder shall allocate costs for Materials as part of the activities with which the Material is associated.

Partial payment for stockpiled materials must be requested by the Design-Builder in writing and the following documents must be furnished:

- A) A copy of the invoices from the supplier or manufacturer verifying the cost and quantity of the Material; and
- B) If storage is on private property, a copy of the lease or agreement granting the LA DOTD right of entry to property.

Within 30 Calendar Days after payment by the LA DOTD, the Design-Builder shall submit a certified copy of invoices from the suppliers for each item for which payment has been made. All such invoices submitted must state the amount received by the supplier as payment in full for the Materials. If this certification of payment is not presented within the 30 Calendar Day period, the advanced payment will be deducted from future periodic payments.

Title and ownership of Materials for which advancements have been made by the LA DOTD must not vest in the LA DOTD until such Materials are incorporated in the Work and the Work accepted by the LA DOTD. The making of advancements by the LA DOTD will not release the Design-Builder from the responsibility for any portion thereof.

#### **DB 109-5.3.2 Fabricated or Manufactured Materials**

Fabricated or manufactured Materials may include, but are not limited to, the following:

- A) Structural steel;
- B) Fabricated structural steel items:
- C) Steel piling;
- D) Reinforcing steel;
- E) Electrical Equipment;
- F) Mechanical Equipment;
- G) Precast concrete items;
- H) Structural timber;
- I) Timber piling;
- J) Fencing and guard rail Materials;
- K) Fabricated sign structures; and
- L) Sign panels.

### DB 109-5.3.3 Other Material

These Materials will normally be large quantities of natural or manufactured aggregate. The Design-Builder's request for payment of stockpiled natural Material must give a detailed description of the Material, its intended use, and location of the site.

### DB 109-5.4 Equipment Used to Construct the Project

The LA DOTD will not pay for direct costs of Equipment used to construct the Project. The Design-Builder shall allocate costs for Equipment, whether new, used, or rented, as part of the activities with which the Equipment is associated.

#### DB 109-5.5 Bond Premiums

The amount payable to the Design-Builder for bond premiums must be a dollar-for-dollar pass through of the Design-Builder's costs (not to exceed the amount shown on Form PC1 for such premiums).

### **DB 109-5.6 Permits**

The amount payable to the Design-Builder for permits must be a dollar-for-dollar pass-through of the Design-Builder's costs (not to exceed amount shown on Form PC1 for permits). The Design-Builder shall provide backup documentation supporting each cost in this category to the LA DOTD prior to any payment.

### **DB 109-5.7** Accelerated Payment

The Design-Builder will be entitled to payment at a rate in excess of that shown on the PPS-C if a PCP is completed prior to the date shown on the Schedule of PCPs (Form PCP), provided all PCPs preceding the aforementioned PCP on the Schedule of PCPs (Form PCP) for that PC have also been completed. Periodic payment will be based on the percentages shown on the PPS-C for the date when the completed PCP was planned to be met.

*See also* DB Sections 109-1.4.3 and 109-1.4.4 for resulting adjustments to the Schedule of PCPs (Form PCP) and PPS-C.

# DB 109-6 REVIEW AND PROCESSING OF REQUESTS FOR PERIODIC PAYMENT

Upon receipt of a Request for Periodic Payment, the Department's Project Manager will proceed in accordance with this DB Section 109-6. At the same time, the Department's Project Manager will countersign the certificate of PCPs achieved (Form RPP) for PCPs met.

Any adjustments by the Department's Project Manager to a Request for Periodic Payment will be reasonable and in accordance with the Contract Documents.

Upon resolution of any problems with any draft certificate of PCPs that resulted in an adjustment in the amount of a prior Request for Periodic Payment, or upon satisfaction of any conditions that were the basis for such an adjustment, the Design-Builder may include the amount of the adjustment in the next Request for Periodic Payment.

# **DB 109-6.1** Payment Limitations and Partial Suspension of Payments

There will be no advance payments or payments for mobilization except as specified in DB Section 109-1.1.2 and 109-1.3(F)(1).

The LA DOTD will not pay for construction Work, including Work being paid on a force account basis, unless the following conditions are met:

A) The Design-Builder's Design Plans and Project specifications that have been released for construction as per DB Section 111-12.5 are on site for the Work being constructed;

- B) The Design-Builder's Design Plans and Project specifications have been checked and reviewed in accordance with DB Section 111-12 and design documentation maintained in accordance with DB Section 111-18;
- C) Construction Work has been inspected and sampling and testing conducted in accordance with DB Section 112-2;
- D) Items covered by Non-Conformance Reports (NCR) issued by the LA DOTD, the Design QC Manager, or Construction QC Manager are corrected and/or resolved to the satisfaction of the LA DOTD; and
- E) Construction documentation is completed and records and reports submitted and/or retained in accordance with DB Section 112-9.

If the Design-Builder does not meet the PCP by the date indicated on the Schedule of PCPs (Form PCP), all payment on that PC in which the PCP appears will be suspended at the level of the previous month's payment until the date the PCP is met, at which time the payment will be brought up to the appropriate level through the next Request for Periodic Payment.

As a condition precedent to consideration by the Department's Project Manager of any periodic payment for Work described in PC 1 for the preceding month, the monthly progress report completed in accordance with DB Section 108-2.3 must accompany each such application.

As a condition precedent to consideration by the Department's Project Manager of any periodic payment for Work described in PC 1 for the preceding month, all certified payrolls of the Design-Builder and all Construction Subcontractors must be up to date and submitted to the LA DOTD.

The LA DOTD may suspend payment for PC 1, 3, and/or 4 Work for any period if the Design-Builder's performance of PC 1, 3, and/or 4 continuing activities during the period resulted in any of the following:

- 1) Serious disruptions to necessary Maintenance of Traffic and access through the site;
- 2) Serious disruptions to the LA DOTD's access to the site or use of facilities provided for the LA DOTD's use;
- 3) Unacceptable safety performance as evidenced by the Design-Builder's accident record;
- 4) Non-compliance with environmental requirements that leads to citations, fines, and/or other penalties by environmental authorities;
- 5) Serious disruptions to procedures and documentation required by the Quality Plan and/or specified in the Contract;
- 6) Continued reports of blocked vehicular and/or pedestrian access to properties; or

7) Continued report of failure to comply with the requirements of Part 3 – Design Requirements and Performance Specifications, Traffic Control Plan Performance Specification.

The Department's Project Manager may determine that the three month PCPs for PC 1, 3, and/or 4 continuing activities have not been met and may suspend payment for PC 1, 3, and/or 4 Work at the end of the three month period covered by the PCP if there is a continuing history of non-compliance and failure to correct deficiencies noted in the Department's Project Manager's monthly assessment of the Design-Builder's performance for PC 1, 3, and/or 4 continuing activities listed in DB Sections 109-2.

No payment will be made under PCs or Change Orders being paid on a force account basis for design or construction Work necessitated to correct deficiencies noted on an NCR. The Design-Builder shall clearly delineate in its records and on the force account report (*see* DB Section 109-8.1.3) personnel and Equipment used on any corrective force account Work on such deficiencies.

If the Design-Builder fails to actively prosecute Work within a PC, the Department's Project Manager may suspend payment in that PC at the previous month's level or, as agreed between the Design-Builder and the Department's Project Manager, adjust the payment to a level commensurate with actual progress made.

## DB 109-6.2 Certification for Periodic Payment

Within seven Calendar Days of receipt of a request in accordance with DB Section 109-5, the Department's Project Manager will issue to the LA DOTD, with a copy to the Design-Builder, a periodic payment certificate showing the amount of any periodic payment the Department's Project Manager considers payable by the LA DOTD to the Design-Builder. Such periodic payment certificate must be the sum of the following:

- A) The amounts shown to be due by reference to the Contract Periodic Payment Schedule; and
- B) The amounts determined by the Department's Project Manager to be due in respect of the following:
  - 1) Additional cost incurred and payable in accordance with the Contract;
  - 2) Work executed pursuant to a force account Change Order; and
  - 3) Any other amount or allowance to which the Design-Builder is entitled under the Contract, unless account has been or will be taken of such amount or allowance by way of a revision of a PCV under DB Section 109-1.4.2;

less:

a) Any retention monies as provided for in DB Section 109-7;

- b) Any amounts certified for payment on certificates previously issued; and
- c) Any amounts recoverable from the Design-Builder in accordance with the Contract, including any amount withheld for PC 1 because the Design-Builder failed to provide the monthly progress report in the form and detail required in the Contract or failed to provide a revised Baseline Progress Schedule that the Department's Project Manager has Approved.

At the same time, the Department's Project Manager will countersign Form RPP to be based on the draft submitted by the Design-Builder pursuant to DB Section 109-5, amended as necessary, certifying the PCPs the Department's Project Manager considers the Design-Builder to have met. The Department's Project Manager will have power to omit from any such certificate the value of any Work with which the Department's Project Manager may, for the time being, be dissatisfied. The Department's Project Manager may by any certificate delete, correct, or modify any sum or statement of fact previously certified by him or her.

### **DB 109-6.3** Cap on Periodic Payment

If there is a need, periodic payments may be limited by a cumulative cap set forth on the PPS-C. If a cap on payment is in place on the Project, at no time will the Design-Builder's cumulative total progress payments exceed the cumulative total expenditure shown on the PPS-C except for the Design-Builder's accelerated performance as defined and provided in DB Section 109-5.7. The initial PPS-C set forth in DB Section 109-1.2 hereto is subject to revision from time to time as appropriate to account for any changes in the Lump Sum Contract Price as evidenced by Change Orders.

### DB 109-6.4 Payment by the Louisiana Department of Transportation and Development

Within 30 Calendar Days after receipt by the LA DOTD of an acceptable request for periodic payment (such acceptability as determined by the LA DOTD), the LA DOTD will pay the Design-Builder the amount of the request approved for payment by the Department's Project Manager, less any applicable retention and less any amounts that the LA DOTD is otherwise entitled to withhold. If a cap on payment is in place on the Project, in no event will the LA DOTD have any obligation to pay the Design-Builder any amount which would result in payment for any activity in excess of the value of the activity shown on the PPS-C, except as provided in DB Section 109-5.7.

### DB 109-6.5 Adjustment for Cost of Materials or Fuels

There will be no cost adjustment for any Materials or fuels under this Contract.

### DB 109-7 RETAINAGE

If an election has been made to have retainage withheld from periodic payments due the Design-Builder, the LA DOTD will deduct from the periodic payment an amount equal to five percent of the requested periodic payment.

### DB 109-8 EXTRA WORK, FORCE ACCOUNT WORK, AND RECORD KEEPING

**DB 109-8.1** New Work

### DB 109-8.1.1 Agreed Prices

Agreed prices for new Work or Material may be incorporated in the Change Order as the Department's Project Manager may deem them to be just and fair and beneficial to the state. These prices must be supported by a complete price analysis in the Change Order, or if approved by the Department's Project Manager, by reference to the weighted average bid or proposal prices for similar types and quantity of Work from other recent contracts. The price analysis will be based on an estimated breakdown of charges listed in DB Section 109-8.1.2 unless some other basis is approved by the Secretary. Agreed prices may be lump sum or unit price Work.

### **DB 109-8.1.2 Force Account Charges**

Where there are no applicable unit prices for Extra Work ordered and agreed prices cannot be readily established or substantiated, the Design-Builder shall be paid on a force account basis. When force account is the method of payment, the Design-Builder will be paid the direct cost of the Work as determined and documented in DB Section 109-8.1.2(A) through (F). Jobsite and home office overhead indirect expenses, and profit for all parties will be considered fully compensated by a 15% mark-up on allowable direct cost items described in DB Section 109-8.1.2(A) through (D), and the mark-up on direct cost for any Subcontractors and the Design-Builder described in DB Section 109-8.1.2(E):

### A) Labor

For labor and working foremen in direct charge of operations, the Design-Builder shall receive the wage rates agreed on in writing before beginning Work for each hour that said labor and foremen are engaged in such Work. Jobsite and home office supervisory personnel must not be included as direct labor.

The Design-Builder shall receive the actual costs paid to, or on behalf of, workers for subsistence and travel allowances, health and welfare benefits, pension fund benefits, or other benefits when such amounts are required by collective bargaining agreement or other employment contract applicable to the classes of labor employed on the Work, but limited to a maximum daily rate for subsistence and travel allowances. This maximum must be agreed upon prior to the Design-Builder incurring such charges.

### B) Bond, Insurance, and Tax

For property damage, liability, and Workers' Compensation insurance premiums; unemployment insurance contributions; social security taxes; and additional bond costs on force account Work, the Design-Builder shall receive the actual cost thereof. The Design-Builder shall furnish satisfactory evidence of the rates paid for such additional bond, insurance, and tax.

### C) Materials

For Materials used, the Design-Builder shall receive the actual cost of such Materials delivered to the Work including transportation charges and sales tax, if applicable.

# D) Equipment

For machinery or special Equipment, the Design-Builder shall receive the rental rates agreed on in writing before such Work is begun. For Equipment rented from independent outside sources, the Design-Builder shall be reimbursed the reasonable actual cost as shown on paid rental invoices. For company-owned Equipment, the Design-Builder shall be reimbursed its internal cost recovery Equipment charge rate. The LA DOTD's Engineering Directives and Standards Manual, EDSM III.1.27, entitled Equipment Rental Rates, provides additional guidance concerning allowable Equipment rental rates and their application. If the Design-Builder chooses to use a rental rate guide book instead of its internal cost recovery rates to establish rental rates for company-owned Equipment, adjustments to the allowable type of Equipment and hours per day must be made as described in the EDSM III.1.27. In addition, no 15% mark-up on Equipment direct cost for jobsite and home office overhead expenses and profit will be allowed if the Design-Builder chooses to use rental rate guide book prices instead of its internal cost recovery rates.

### E) Subcontracting

For change order work performed by an approved subcontractor, the subcontractor shall receive the subcontractor's actual and reasonable allowable direct cost of such work as described in 109-8.1.2 (A) through (D), plus a 15 percent mark-up for the subcontractor's indirect jobsite and home office overhead expenses and profit. In addition, the Design-Builder will be paid a 10 percent mark-up on the subcontractor's total direct and indirect costs, and profit for general supervision and sequencing of the change order work.

### F) Non-Allowable Costs

No additional Design-Builder cost reimbursement will be made for general superintendence, small tools or craft-specific tool allowances, or other direct or indirect costs not specifically included in DB Section 109-8.1.2(A) through (E).

#### **DB 109-8.1.3 Statements**

No payment will be made for force account Work until the Design-Builder has furnished the Department's Project Manager with duplicate itemized statements of the cost of such Work detailed as follows:

- A) Name, classification, date, daily hours, total hours, rate, and extension for each laborer and foreman:
- B) Designations, dates, daily hours, total hours, rental rate, and extension for each unit of machinery and Equipment;
- C) Quantities of Materials, prices, and extensions;
- D) Transportation of Materials; and
- E) Cost of property damage, liability, and workers' compensation insurance premiums, unemployment insurance contributions, and social security tax.

The Design-Builder's Project Manager and the Department's Project Manager will compare records of the cost of Work done as ordered on a force account basis. Such comparison must be made daily. Statements must be accompanied by invoices for Materials used and transportation charges. If Materials used on force account Work are not purchased for such Work, but are taken from the Design-Builder's stock, in lieu of invoices, the Design-Builder shall furnish an itemized list of such Materials showing that the quantity claimed was actually used and that the price and transportation costs claimed represent the actual cost to the Design-Builder. Invoices must be accompanied by the Design-Builder's notarized statement that payment in full has been made for the Materials.

### DB 109-9 ELIMINATED ITEMS

Should any Work contained in the Contract be found unnecessary, the Department's Project Manager may, upon written order to the Design-Builder, eliminate such Work from the Contract. Such action will not invalidate the Contract.

When Work is eliminated, the Design-Builder will be reimbursed for activities done toward completion of the Work to be eliminated. No allowance, except as provided herein, will be made for any increased expense, loss of expected reimbursement, or loss of anticipated profits claimed by the Design-Builder resulting directly from such elimination.

The Change Order authorizing reimbursements will show how the reimbursements were derived. Except when otherwise authorized by the Department's Project Manager, such derivation will show breakdowns of costs as detailed in DB Section 109-8.1.2.

### DB 109-10 FINAL ACCEPTANCE

Upon receipt of written notice from the Design-Builder of the projected completion date of all of the requirements for the Project, the Department's Project Manager will inspect or review all portions of the Project to verify that all Work, including surveys, As-Built Plans, and Design Acceptance, have been satisfactorily completed. Prior to receiving notification for Final Acceptance for the entire Project, the Design-Builder must complete any specified training for LA DOTD personnel.

The Design-Builder shall prepare and submit As-Built Plans of the following types in electronic format and one reproducible hard copy set:

- A) Plan and profile sheets;
- B) Signing and striping;
- C) Pavement typical sections;
- D) All Bridge Plans;
- E) Retaining Structure Plans;
- F) Electrical Plans;
- G) Mechanical Plans;
- H) Utility and ITS relocation Plans;
- I) Drainage Structure Plans;
- J) Cross sections in areas with retaining structures and/or cuts and/or fills in excess of ten feet high; and
- K) Plans of consolidated access points.

Upon verification that all items have been completed, the final inspection by the Department's Project Manager will be scheduled and conducted within 14 Calendar Days. If the inspection discloses Work, in whole or in part, as being unsatisfactory, the Department's Project Manager will give the Design-Builder the necessary written instructions within the time limit set by the Department's Project Manager. Upon correction of the Work, the Department's Project Manager will make an additional inspection and notify the Design-Builder accordingly as soon as reasonably possible thereafter.

If there are no outstanding items to be completed or corrected before Final Acceptance of the Project, the Design-Builder shall, following inspection:

- 1) Submit to the Department's Project Manager special guarantees, warranties, maintenance agreements, final certifications, and similar documents required under the Contract;
- 2) Deliver tools, spare parts, instructions, and similar items required to operate and maintain the Work; and

3) Make changeover of locks to all Equipment and facilities and deliver keys and/or combinations to the Department's Project Manager.

When in the opinion of the Department's Project Manager the Design-Builder has fully performed the Work under this Contract, the Department's Project Manager will recommend to the appropriate LA DOTD officials the Final Acceptance of the Work so completed. If the appropriate LA DOTD officials accept the recommendation of the Department's Project Manager, he will thereupon by letter notify the Design-Builder of such Final Acceptance, and copies of such Final Acceptance will be sent to other interested parties.

Upon Final Acceptance of the Work, the LA DOTD will execute a certificate that the Work provided for in the Contract has been completed and accepted under the terms of the Contract. The Certificate of Acceptance will be recorded in the office of the Recorder of Mortgages of any parish in which the Work has been done.

Final Acceptance will be final and conclusive except for defects not readily ascertainable by the LA DOTD; actual or constructive fraud; gross mistakes amounting to fraud; or other errors which the Design-Builder knew or should have known about as well as the LA DOTD's rights under any warranty or guarantee. Final Acceptance may be revoked by the LA DOTD at any time prior to the issuance of the final payment upon the LA DOTD's discovery of such defects, mistakes, fraud, or errors in the Work.

Damage, theft, or vandalism to the items by the public after Final Acceptance will be repaired or replaced by the LA DOTD or by the Design-Builder. When the damage to an item is such that only partial repair or replacement is required and the Work is to be done by the Design-Builder, payment will be made as provided in DB Section 109-8.1. Items damaged due to negligence of the Design-Builder will be repaired or replaced at no cost to the state.

Final Acceptance does not relieve the Design-Builder's obligations pursuant to any guaranty or warranty under the terms of the Contract.

For detailed Project closeout requirements see DB Section 115.

### **DB 109-11** FINAL PAYMENT

The entire balance due to the Design-Builder, including any amounts withheld as retainage, will be paid; however, before the final payment, the Design-Builder shall submit to the LA DOTD a certificate from the Recorder of Mortgages of the parish in which the Work has been done to the effect that there are no claims or liens recorded against the Contract, in accordance with La. C. C. P. 5059 and Louisiana Revised Statutes 1:55. The date of the certificate must not be prior to the expiration of 45 Calendar Days, but must be prior to the expiration of 90 Calendar Days, after the Certificate of Acceptance was recorded in the Recorder of Mortgage's Office.

### Louisiana Department of Transportation and Development

Prior to final payment, all releases or waivers on buildings, wells, utilities, and railroads must be furnished as well as any maintenance bonds, certificates from the Health Department, tracings, brochures, or other items required by the Contract.

Final payment will not release the Design-Builder or Sureties from liability for any fraud in construction; in obtaining periodic payments; in payment for Materials, labor, or other supplies or services for the Work; or for any claims for damages, loss, or injury sustained by any person through the fault, negligence or conduct of the Design-Builder or any employees, agents, Subcontractors, suppliers, or representatives.

# STATE OF LOUISIANA

# I-10 & I-12 COLLEGE DR FLYOVER RAMP DESIGN-BUILD PROJECT

EAST BATON ROUGE PARISH

STATE PROJECT NO. H.013897 FEDERAL PROJECT NO. H013897

# **REQUEST FOR PROPOSALS**

February 11, 2020 CONFORMED COPY

**CONTRACT DOCUMENTS** 

**APPENDIX 109A FORMS** 







## **APPENDIX 109A**

## **FORMS**

### TABLE OF CONTENTS

Form 109-06 Certificate of Title to Materials Stored, or to be Stored, for Incorporation

into Louisiana Department of Transportation and Development Project

Form RPP Request for Periodic Payment and Periodic Certification Summary Sheet

Table of Contents

# **FORM 109-06**

# CERTIFICATION OF TITLE TO MATERIALS STORED, OR TO BE STORED, FOR INCORPORATION INTO LOUISIANA DEPARTMENT OF TRANSPORTATION AND DEVELOPMENT PROJECT

WHEREAS, hereafter referred to as the "Design-Builder," is engaged in the performance of the Contract with the Louisiana Department of Transportation and Development, hereafter referred to as the "LA DOTD," and
WHEREAS, in accord with the Design Plans and Project specifications, the Design-Builder has purchased certain Materials for incorporation into the Contract Work fromhereafter referred to as the "Vendor," and
WHEREAS, these Materials referred to are as follows:
and,

WHEREAS, to comply with the provisions of the Contract Documents regarding payment of stockpiled Materials requiring certification of the Design-Builder's absolute legal title to the Materials described above and warrant of title to the same Materials to the LA DOTD, the Design-Builder, and the Vendor have entered into the following agreement.

NOW, THEREFORE, and in consideration of the forgoing premises, the Design-Builder and the Vendor agree, with the intention of being bound hereby, as follows:

- 1. The Vendor has executed this document for the purpose of acknowledging that: the Vendor has made an outright sale and transfer of title for the above Materials to the Design-Builder free of all restrictions, filings, or liens; the Vendor is the lawful owner of the above Materials and has the right make such transfer of title; and the Vendor will not in the future make any claims whatsoever to such title.
- 2. The Design-Builder certifies and represents that it is the lawful holder of the absolute legal title to the above Materials and has full legal right, power, and authority to sell and transfer such title without restrictions, filings, or liens of any kind on the part of the Vendor and/or any Subcontractor.
- 3. The Design-Builder, Vendor, and/or any Subcontractor and their successors and assigns, will and do by these presents warrant title to the above described Materials to the LA DOTD.

1

4.	the D reflect acknown the all Subcourtransf	esign-Builder, that this fact. Bowledging that: bove Materials to the land	nis Certificy the execution such Subconton the Desawful own	as sold the above described Materials to a Subcontractor of ication of Title is hereby amended at all applicable points to ecution of this certification, any such Subcontractor is contractor has made an outright sale and transfer of title for sign-Builder free of all restrictions, filings, or liens; such one of the above Materials and has the right to make such ontractor will not in the future make any claims whatsoever
		S WHEREOF, the state of	-	hereto have caused this Certification of Title to be executed
ATTI	EST:	DESIGN-BU	ILDER	
ATTI	EST:	SUBCONTR	ACTOR	
<u>Title</u>				
ATTI		VENDOR		
By				

<u>Title</u>

# **FORM RPP Request for Periodic Payment and Periodic Certifications Summary Sheet**

(1) Payment Request No	(4) Date Request Received By Department's PM
(2) Period of:	(5) Contract Price
(3) Date Request Submitted:	

(6)	(7)	(8) Cumulative Amount	(9)	(10)	(11) Actual Cumulative
Price Center Code	Price Center Value	Earned at End of Last Period	Planned Cumulative Payment per PPS-C	Not Used	Amount Earned End of This Period
Section A Total					
Section B Total					
Section C Total					
Section D Total					
Section E Total					
Section F Total					
(12) Total Amount Earned to Date					
(14) Total Amount Earned as of Last Period					
(15) Amount Earned This Period					
(16) Less Retention (5%)					
(17) Net Due This Period					

# **Progress and Quality Certification:**

We hereby certify that all Work performed meets Contract requirements, that the indicated Progress Check Points have been met and that the cumulative amount earned at end of the period covered by this request and certificate are correct to the best of our knowledge.

1

# **Louisiana Department of Transportation and Development**

For the Design-Builder:			
Signed:			
Printed or Typed Name:		Design-Builder's Project Manager or Deputy	QA/QC Manager
Date:			
pased on their professional judgm	ent, determined that the si	the site and the Work under construte conditions appear to be consistent rogressing in accordance with the D	with those
Signed:		_	_
Printed or Typed name:		Design	_
Date:		Manager	_
Department Endorsement:			
	of the cumulative amount of the cumulative amo	earned to date indicated herein and	concur with this
equest and certificate except as in			
For Department:	(Signature)		(Date)

# Request for Periodic Payment and Periodic Completion Certification Section A

- (1) Payment Request No.
- (2) Period of:

(3) Date Request Submitted:

(3) Date Request Submitted:							
(6)	(7)	(8)	(9)	(10)	(11)		
		Cumulative			Actual		
		Amount			Cumulative		
		Earned at	Planned		Amount		
	Price	End	Cumulative	All Scheduled	Earned		
Price	Center	of Last	Payment	PCPs Met	<b>End of This</b>		
Center Code	Value	Period	per PPS-C	Yes or No	Period		
PC1, Preliminary and							
General Requirements							
PC2, Engineering and							
Design							
PC3, Maintenance and							
Protection of Traffic							
PC4, Environmental							
Monitoring and							
Mitigation							
PC5, Hazardous and							
Contaminated							
Materials Remediation							
(12) Total					0		

Project Check Points Met this Period Section A (enter PCP Code)(13)

J		`	

3

# Request for Periodic Payment and Periodic Completion Certificate Section B

- (1) Payment Request No.
- (2) Period of:

(3) Date Request Submitted:

(3) Date Reques	st Submitte	<b>a</b> :	T	T	
(6)	(7)	(8) Cumulative	(9)	(10)	(11)
Price Center Code	Price Center Value	Amount Earned at End of Last Period	Planned Cumulative Payment per PPS-C	All Scheduled PCPs Met Yes or No	Actual Cumulative Amount Earned End of This Period
(12) <b>Total</b>					0

Progress Check Points Met this Period Section B (enter PCP Code)(13)

# **Request for Periodic Payment and Periodic Completion Certificate Section C**

- (1) Payment Request No.
- (2) Period of:

(3) Date Request Submitted:

(3) Date Reques	(3) Date Request Submitted:						
(6)	(7)	(8) Cumulative	(9)	(10)	(11)		
Price Center Code	Price Center Value	Amount Earned at End of Last Period	Planned Cumulative Payment per PPS-C	All Scheduled PCPs Met Yes or No	Actual Cumulative Amount Earned End of This Period		
<b>(12) Total</b>					0		

Progress Check Points Met this Period Section C (enter PCP Code)(13)

5

# **Request for Periodic Payment and Periodic Completion Certificate Section D**

- (1) Payment Request No.
- (2) Period of:

(3) Date Request Submitted:

(3) Date Reques	si Subilille	u.	T		
(6)	(7)	(8) Cumulative	(9)	(10)	(11)
Price Center Code	Price Center Value	Amount Earned at End of Last Period	Planned Cumulative Payment per PPS-C	All Scheduled PCPs Met Yes or No	Actual Cumulative Amount Earned End of This Period
(12) Total		l			0

Progress Check Points Met this Period Section D (enter PCP Code)(13)

ĺ			
ĺ			

### **Instructions**

- A. All amounts shall be in US\$.
- B. Request for Periodic Payment Sheet
  - 1. Enter Payment Request Number (numbered sequentially starting with "1")
  - 2. Enter month and year covered by this payment request
  - 3. Enter date this payment request was submitted to Department's Project Manager
  - 4. Enter date received by Department's Project Manager
  - 5. Enter Lump Sum Contract Price
  - 6. Enter Price Center Code from PPS-C for each Price Center in the Section
  - 7. Enter Price Center Value from PPS-C for each Price Center
  - 8. Enter Amount Earned at End of Previous Period
  - 9. Enter Planned Cumulative Amount Earned from PPS-C for each Price Center. Enter "N/A" for any Price Center being paid on a unit price or force account basis
  - 10. If "Yes" in Column (10), enter amount shown in Column (9); if "No" in Column (10), enter amount shown in Column (8)
  - 11. Total the amounts shown in (11) and enter in (12)
  - 12. Enter total of Column (11)
  - 13. Enter the PCP code of each PCP achieved (met) during the period
  - 14. Enter total of Column (8)
  - 15. Subtract (14) from (12)
  - 16. Multiply (15) by 0.05
  - 17. Subtract (16) from (15)
- C. Periodic Certifications

The Design-Builder's Project Manager, QA/QC Manager, and Design Manager shall sign and date the Certifications.

### D. Department's Endorsement

The Department's Project Manager will sign and date the LA DOTD endorsement for the Periodic Completion Certificate

Louisiana Department of Transportation and Development				
E. See DB Section 109 for documentation required for Unit Priced and Force Account Work.				
F. Add additional worksheets for additional Project sections as required.				

# STATE OF LOUISIANA

# I-10 & I-12 COLLEGE DR FLYOVER RAMP DESIGN-BUILD PROJECT

EAST BATON ROUGE PARISH

STATE PROJECT NO. H.013897 FEDERAL PROJECT NO. H013897

# **REQUEST FOR PROPOSALS**

February 11, 2020 CONFORMED COPY

**CONTRACT DOCUMENTS** 

**DB SECTION 110 – [PLACEHOLDER]** 







# STATE OF LOUISIANA

# I-10 & I-12 COLLEGE DR FLYOVER RAMP DESIGN-BUILD PROJECT

EAST BATON ROUGE PARISH

STATE PROJECT NO. H.013897 FEDERAL PROJECT NO. H013897

# **REQUEST FOR PROPOSALS**

February 11, 2020 CONFORMED COPY

**CONTRACT DOCUMENTS** 

# DB SECTION 111 – DESIGN MANAGEMENT AND DESIGN QUALITY CONTROL







### **DB SECTION 111**

## DESIGN MANAGEMENT AND DESIGN QUALITY CONTROL

#### DB 111-1 GENERAL DESIGN-BUILDER RESPONSIBILITIES

The Work must be performed in accordance with the details as shown on the Design Plans, Project Specifications, and Working Plans (as described in DB Section 111-9) prepared by the Design-Builder, subject to the Louisiana Department of Transportation and Development's (LA DOTD) Consultation and Written Comment and/or Approval and Federal Highway Administration's (FHWA) approval, as appropriate.

It is the Design-Builder's sole responsibility to provide Design Plans, Project Specifications, and Working Plans of such a nature to develop a finished product in accordance with the Contract requirements. The Design-Builder shall verify pertinent dimensions in the field prior to the review of Design Plans, Project Specifications, and Working Plans. Review of the Design-Builder's Design Plans, Project Specifications, and/or Working Plans by the LA DOTD or FHWA does not relieve the Design-Builder of the responsibility for the satisfactory completion of the Work.

Design Plans, Project Specifications, and Working Plans are subject to the LA DOTD's Consultation and Written Comments as per DB Section 111-12 before beginning construction Work covered by the Design Plans, Project Specifications, and Working Plans; and the design intent must not be thereafter amended or altered without the prior approval of the Design-Builder's Designer and subsequent Consultation and Written Comment by the LA DOTD.

The Lump Sum Contract Price includes the cost of furnishing all Design Plans and Working Plans.

The Design-Builder shall perform the following:

- A) Manage the design and design Quality Control;
- B) Coordinate with and obtain necessary approvals from authorities having jurisdiction for temporary road diversions and detours, shutdowns, temporary diversions, utility relocations, temporary sidewalk closures, and pedestrian detours; and
- C) Ensure that the Designer properly checks the designs of the Project and that the Design Quality Manager certifies QC procedures in accordance with the Contract.

The procedures for the checking of design of permanent components also apply to design of major temporary components and construction sequences that affect the permanent components of the Project.

Please refer to Part 2 – Design-Build Section 101, Section 101-3, for the definitions of QC and Ouality Assurance (OA).

### DB 111-2 DESIGN-BUILDER'S DESIGN ORGANIZATION AND OBLIGATIONS

### DB 111-2.1 Designer

The Design-Builder shall retain a suitably qualified and experienced Designer to undertake the design of the permanent components and the major temporary components of the Project. The Design-Builder shall require the Designer to be located in the Project office and maintain all necessary representation throughout the duration of the Contract to ensure the Designer can meet all its obligations under the Contract and to ensure that the design intent is met by construction.

### DB 111-2.2 Location of Design-Builder's Designer

The Designer may perform production design Work in the Project vicinity or elsewhere. However, the key design personnel must be in the Project vicinity for the duration of the design. What constitutes the "Project vicinity" will be determined in the sole discretion of the Department's Project Manager.

### **DB 111-2.3** Completeness of Design

The Designer must determine the following:

- A) Effects of all loading requirements;
- B) Dimensions of all elements;
- C) Structural redundancies, where they exist;
- D) Sub-soil interaction to support the loads from above;
- E) Effects of seismicity;
- F) Effects of fatigue;
- G) Durability and maintainability requirements, including a maintenance manual;
- H) Details of required Quality Control procedures, monitoring, and controls; and
- I) Effects of hydrology, design flows, and scour depths.

Working Drawings will be reviewed by the LA DOTD for conformance to Contract requirements. However, design will be considered complete upon the LA DOTD's Design Acceptance following submittal and review of the As-Built Plans.

### DB 111-2.4 Design Manager

The Design-Builder's Designate and assign a Design Manager to manage all Work performed by the Design-Builder's Designer. The Design Manager must be in the Project vicinity as required for the design Work and must be in the Project vicinity as required thereafter to manage design support during construction, design changes, and completion of As-Built Plans. What constitutes the "Project vicinity" will be determined in the sole discretion of the Department's Project Manager.

The Design Manager and/or staff working under the direct supervision of the Design Manager must conduct an assessment and evaluation of design such that the Design Manager can certify to the Design-Builder and to the LA DOTD that the design satisfies the Contract requirements, including the following requirements:

- A) Accuracy;
- B) Adequacy;
- C) Conformance to standards of practice;
- D) Compliance with codes, standards, and permits;
- E) Cost effectiveness;
- F) Quality; and
- G) Fitness for purpose and/or function as specified and/or implied in the Contract.

The Design Manager must include such written certification for all Work being subjected to a Design Review as per DB Section 111-11.

The Design Manager's activities must include, at a minimum, assessment and evaluation of the following:

- 1) Design reports;
- 2) Design Reviews;
- 3) Review of shop drawings;
- 4) Evaluation and mitigation of Non-Conformance Reports;
- 5) Analytical approach;
- 6) Drawing details for conformity to Contract requirements;
- 7) Project Specifications for conformity to Contract requirements;
- 8) Design Plans and Working Drawings;
- 9) Major temporary components' effect on permanent components;
- 10) Field design changes;
- 11) Design approvals for Materials and procedures; and
- 12) As-Built Plans for conformity with final design and Contract requirements.

# **DB 111-2.5** Responsible Engineer

The Designer must designate and assign a responsible engineer for each Design-Builder-designated Design Unit. The responsible engineer(s) must sign and seal design reports, Design Plans, Working Drawings, and Project Specifications for the assigned Design Unit(s). Responsible engineers must be Louisiana-licensed Professional Engineers.

Responsible engineers must be in the Project vicinity as necessary to coordinate the Work on assigned Design Units. The responsible engineer must be physically located in the Project vicinity for, and must attend all Design Reviews for, assigned Design Unit(s). What constitutes the "Project vicinity" will be determined in the sole discretion of the Department's Project Manager.

### DB 111-2.6 Design Quality Manager

The Design-Builder shall assign a Design Quality Manager, which is one of the Design-Builder's key personnel. The Design Quality Manager must report to the Quality Manager and must be a person who is independent from the production of the design.

The Design Quality Manager must be responsible for the QC of all Work conducted by the Designer. The Design Quality Manager must be in the Project vicinity as required throughout the design process and must be physically present in the Project vicinity to manage design QC related to design support during construction, design changes, and completion of As-Built Plans. What constitutes the "Project vicinity" will be determined in the sole discretion of the Department's Project Manager.

The Design Quality Manager must assess and evaluate the Design-Builder's design QC activities in order to be able to certify to the Design-Builder and to the LA DOTD that the design QC activities comply with the Contract requirements, including the Quality Plan.

The Design-Builder shall ensure that its Design Quality Manager carries out all duties expressed and implied in the Contract.

The Design Quality Manager must have QC responsibilities related to the following:

- A) Design of permanent and major temporary components;
- B) Changes in design of permanent components; and
- C) As-Built Plans.

The Design Quality Manager must also perform the following activities:

- 1) Identify and report non-conformities/non-compliance;
- 2) Track, monitor, and report on status of outstanding design-related Non-Conformance Reports;
- 3) Supply monthly reports (see DB Section 111-17.3.1); and
- 4) Submit specified certificates (permanent components and major temporary components).

These responsibilities are further specified in DB Section 111-11.

DB Section 111

### DB 111-2.7 Check by the Designer

The requirement that the Design-Builder engage and use a Design Quality Manager does not relieve the Designer from carrying out all the checks and reviews that a professional and prudent designer would normally carry out on the type of Work that is actually being designed.

### **DB 111-3 DESIGN UNITS**

The Design-Builder shall package all design and drawings for the Work into separate Design Units. Each Design Unit must comprise similar and coherent significant parts of the Project that can be checked and reviewed as a self-contained package with due consideration for accommodating interfaces with other Project components.

Within 30 Calendar Days of Notice to Proceed (NTP), the Design-Builder shall provide a written report updating and identifying each Design Unit. The written report must include the following:

- A) Design Unit descriptions, including the scope of design Work within each Design Unit, limits, and interface points;
- B) Planned review stages and dates, including specific information to be reviewed, planned review dates (measured from the NTP date), and percent complete represented by each review. *See* Appendix 111A Forms, Form DUS;
- C) The identity of the responsible engineer; and
- D) Locations where design Work will be performed.

The Design-Builder shall submit any revisions to the information provided in response to this DB Section 111-3 in writing to the LA DOTD concurrent with the monthly progress report.

# DB 111-4 RELATIONSHIP OF EARLY CONSTRUCTION STARTS TO DESIGN DEVELOPMENT AND REVIEW

It is the intent of the LA DOTD to allow construction to begin on a Design Unit prior to completion of final design. Construction on any Design Unit may begin at any time after the applicable readiness for construction Design Review. Construction may progress in increments determined by the Design-Builder, at the Design-Builder's risk, provided each increment of construction is covered by plans and specifications that have been reviewed and meet the requirements for readiness for construction noted in DB Section 111-11.3.

# DB 111-5 SCHEDULE FOR DESIGN CHECKS, REVIEWS, AND SUBMISSION OF CHECKED DESIGN

The Design-Builder, through its Design Quality Manager, is responsible for scheduling and conducting Design Reviews to meet design and/or construction needs of the Baseline Progress Schedule. It is recognized and anticipated that the Design Review process and frequency, duration,

and intensity of Design Reviews may vary with the complexity of the individual Design Units and the associated construction activities. The duration of Design Reviews must be discussed and mutually agreed between the LA DOTD and Design-Builder during the design workshop (*see* DB Section 111-15) and verified and modified, as needed, by mutual agreement during the course of the Project. The Design-Builder shall give written notice of scheduled Design Reviews to the Department's Project Manager at least one week prior to any review.

The Design-Builder shall include the agreed Design Review schedule for all Design Units (including their components and elements) as part of the Baseline Progress Schedule. The Design Review schedule must be reviewed monthly until design Work is complete. The Design-Builder shall not schedule more than two concurrent Design Reviews without the LA DOTD's written concurrence.

Except for As-Built Plans, "submissions" must be in the form of sufficient copies to accommodate participants in the Design Review(s) of Design Plans and Project Specifications and supporting data and reports assembled for review in the Designer's office. For final Design Reviews, "submissions" must be in the form of two hard copies and one electronic copy of Design Plans and Project Specifications and supporting data.

The Design-Builder shall make specified submissions of checked designs in accordance with DB Section 111-11. Submissions must be completed for each Design Unit, but may be combined for multiple Design Units at any one time upon the LA DOTD's written concurrence. The Design-Builder shall submit each Design Unit for Consultation and Written Comment (*see* DB Section 105-10) in accordance with the Baseline Progress Schedule.

For each Design Unit designated by the Design-Builder, the Design-Builder shall include design checks and Design Reviews as indicated in Table 111-11 and such additional reviews as may arise as indicated in DB Section 111-11.2.4. The Design-Builder shall allow the time for the LA DOTD's participation and input to any Design Review conducted by the Design Quality Manager as agreed as per this DB Section 111-5. The Design-Builder shall incorporate this schedule into the Baseline Progress Schedule and report progress and updates in the monthly updates. The Design-Builder shall keep the LA DOTD up-to-date on exact timing of reviews and readiness for construction Design Reviews through the weekly progress meetings.

### DB 111-6 DESIGN REVIEW PLAN

The Design-Builder shall prepare and submit a written Design Review Plan within 30 Calendar Days of NTP for Consultation and Written Comment by the LA DOTD. The Design Review Plan must describe the level of design that the Designer will accomplish for each of the planned stages of design development and provide a description and/or checklist for each Design Unit clearly identifying the design product that will be reviewed. The Design Review Plan must include proposed review times for each Design Review, including the review times for the LA DOTD and Project Stakeholders.

### DB 111-7 STAGES OF DESIGN DEVELOPMENT

The Design-Builder shall make a single comprehensive design check and Design Review for each Design Unit at the stages of design development specified herein.

The following are the six stages of design development:

- A) Definitive Design;
- B) Readiness for construction;
- C) Interim design;
- D) Final design;
- E) Working Drawings; and
- F) As-Built Plans.

The intent of each stage of design development and Design Review is the following:

- 1) Verify that the design complies with the Contract requirements;
- 2) Allow components of Design Units to be released for construction; and/or
- 3) In the case of reviews of Working Drawings, to allow construction to continue.

Design Reviews or design checks must be completed as specified in DB Section 111-11 for each Design Unit (and for each component or element within a Design Unit) at each stage of design development.

The Design-Builder shall time the Design Review and submissions (where specified) to be consistent with the Baseline Progress Schedule.

### DB 111-8 DESIGN REVIEWS

The Design-Builder shall invite the LA DOTD and FHWA to participate in Definitive Design, readiness for construction, interim, and final Design Reviews. The LA DOTD may invite other Project Stakeholders to participate. The Design-Builder shall resolve the LA DOTD's and FHWA's comments to the satisfaction of the LA DOTD prior to the Design Review process being considered complete. Any FHWA or other Stakeholder comments will be forwarded to the Design-Builder by the LA DOTD and must be addressed and/or resolved by the Design-Builder.

### **DB 111-8.1 Definitive Design Review**

The Design Review of Definitive Design must be the first Design Review after Award and is intended to verify that the design concepts proposed by the Design-Builder meet Contract requirements. The Definitive Design Review may also serve as a readiness for construction review

(DB Section 111-8.2 and DB Section 111-11.3). The Definitive Design Review must verify the following:

- A) The design concepts governing future design development are defined consistently with Contract requirements;
- B) The final Basic Project Configuration;
- C) The design concepts are substantiated and justified by adequate site investigation and analysis;
- D) Final Right-of-Way requirements;
- E) The specific standards applicable to the proposed concepts are identified and appropriate;
- F) The proposed design concepts are constructible;
- G) The availability of required Materials/Equipment; and
- H) The design meets Project quality requirements and required design QC procedures have been followed.

If the Definitive Design is amended subsequent to the Definitive Design Review, the Design-Builder shall re-check and re-certify the design at an additional Definitive Design Review. The Design-Builder shall not be entitled to an increase in the Lump Sum Contract Price or a time extension for the re-check and re-certification except when the amended design results from a Change Order requested by the LA DOTD.

See also DB Section 111-12 regarding design deviations and exceptions.

### **DB 111-8.2** Readiness for Construction Review

The Design-Builder and the LA DOTD will use the Design Review(s) of readiness for construction design to verify that the concepts and parameters established and represented by Definitive Design are being followed and that Contract requirements continue to be met. The Design-Builder shall specifically highlight, check, and bring to the attention of the LA DOTD any changes to information presented at Definitive Design. The Design-Builder shall present the information for readiness for construction review to the LA DOTD for Consultation and Written Comment by the LA DOTD.

The Design-Builder shall not construct any permanent components or major temporary components until the design checks, Design Reviews, and Design QC Manager's certifications have been completed for the relevant Design Unit and the LA DOTD's provided Consultation and Written Comment (*see* DB Section 105-10) and Stakeholder comments (if any) of the readiness for construction design have been resolved to the satisfaction of the LA DOTD. The Design-Builder shall not commence any construction until any design-related NCRs have been addressed and resolved to the satisfaction of the LA DOTD.

If the readiness for construction design includes design information for Work that can be released for continuation of construction, the results of the readiness for construction Design Review, upon satisfaction of the LA DOTD's Consultation and Written Comment, may be used to satisfy a portion of the requirements of DB Section 111-11.3.

### **DB 111-8.3** Interim Design Reviews

If the Design-Builder does not initiate construction on a designated Design Unit prior to 100% completion of the design, thereby accomplishing a readiness for construction Design Review, the Design-Builder shall plan and conduct at least one interim Design Review between the Definitive Design Review and completion of design for that Design Unit. The Design-Builder shall schedule such interim reviews at a time when design is at the 60% to 80% stage of completion.

The Design-Builder and the LA DOTD will use the interim Design Review(s) to verify that the concepts and parameters established and represented by Definitive Design are being followed and that Contract requirements continue to be met. The Design-Builder shall specifically highlight, check, and bring to the attention of the LA DOTD any changes to information presented at Definitive Design. The Design-Builder shall submit the interim design for Consultation and Written Comment by the LA DOTD. The Design-Builder shall not move to the final Design Review until it has resolved the LA DOTD's Consultation and Written Comment on the interim design to the satisfaction of the LA DOTD.

### **DB 111-8.4** Final Design Review

The Design-Builder shall schedule and conduct a final Design Review when the Design Plans and Project Specifications for a Design Unit are 100% complete. The Design-Builder shall specifically highlight, check, and bring to the attention of the LA DOTD any changes to information presented at previous Design Reviews. The Design-Builder shall submit final design for Consultation and Written Comment by the LA DOTD and Stakeholder comment. The Design-Builder shall not move to construction until it has resolved the LA DOTD's Consultation and Written Comment and Stakeholder comments (if any) on the final design to the satisfaction of the LA DOTD.

The final Design Review, upon satisfaction of the LA DOTD's Consultation and Written Comment, may be used to satisfy a portion of the requirements of DB Section 111-11.3.

### DB 111-9 WORKING PLANS

Working Plans comprise the development and production of Working Drawings. The Design-Builder shall check, review, and certify Working Drawings in accordance with DB Sections 111-11.1 and 111-13 prior to their being issued for construction.

The Design-Builder shall invite the LA DOTD and FHWA to participate in the review of Working Plans. The LA DOTD may invite other Stakeholders to participate in reviews of Working Plans.

Working Plans include, but are not limited to, the following:

- A) Working Drawings;
- B) Materials and product data from Manufacturers; and
- C) Calculations.

### DB 111-10 AS-BUILT DESIGN

The Design-Builder shall submit the As-Built Plans for each Design Unit in accordance with DB Sections 109-10, 111-11 and 115-2.2.

See DB Section 111-11.2.2 for additional requirements relating to As-Built Plans and information.

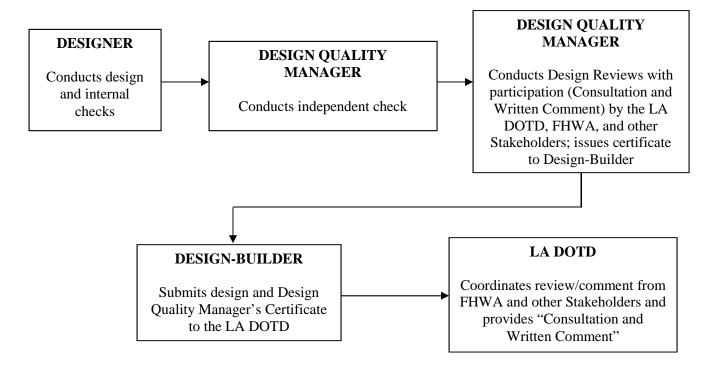
### DB 111-11 DESIGN CHECKS, CERTIFICATIONS, AND REVIEWS

The Designer's organization must check all design documents (drawings, plans, specifications, calculations, and reports) produced by the Design-Builder's organization. The Design Quality Manager must certify that these documents have been checked as per Contract requirements and the Quality Plan. The Design Quality Manager's written certification must provide the certification specified in DB Section 111-11.3(B).

The Design-Builder and the LA DOTD will follow the process shown in Figure 111-11A for Design Reviews conducted by the Design Quality Manager (applies to all Design Reviews except As-Built Plan Design Reviews).

### **FIGURE 111-11A**

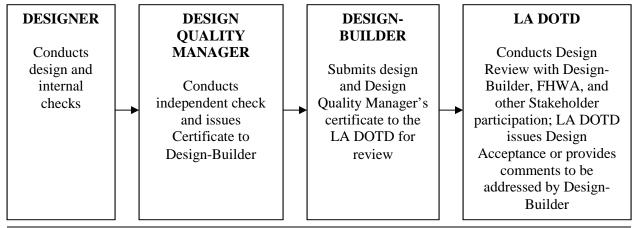
### DESIGN REVIEW FLOW CHART (DESIGN QUALITY MANAGER CONDUCTS DESIGN REVIEW)



The Design-Builder and the LA DOTD will follow the process shown in Figure 111-11B for As-Built Plan Design Reviews.

### **FIGURE 111-11B**

# AS-BUILT PLAN DESIGN REVIEW FLOW CHART (LA DOTD CONDUCTS DESIGN REVIEWS)



I-10 & I-12 College Dr Flyover Ramp DB Project

RFP - Contract Documents

The Design-Builder shall conduct and complete the design checks, certifications, and reviews for each Design Unit by the entity specified in Table 111-11. The LA DOTD will provide Consultation and Written Comment and Stakeholder comments (if any) of the design prior to the Design-Builder releasing designs for construction. These comments must be resolved to the satisfaction of the LA DOTD prior to releasing the design(s) for construction. The LA DOTD may also issue design NCRs which must be addressed and resolved to the satisfaction of the LA DOTD prior to releasing the design(s) for construction.

The Design-Builder shall conduct its Design Review or submit its design for review in accordance with Table 111-11, supported by a written certification issued by the Design Quality Manager, at the stages of design development shown in Table 111-11 for each Design Unit in accordance with the Design Review schedule in the Baseline Progress Schedule.

# TABLE 111-11 DESIGN CHECKS, CERTIFICATIONS, AND REVIEWS FOR PERMANENT AND TEMPORARY COMPONENTS

STAGE OF DESIGN DEVELOPMENT	DESIGN CHECK AND CERTIFICATION TO DESIGN-BUILDER	DESIGN REVIEW
Definitive Design	Designer and Design Quality Manager	Design Quality Manager
Interim design	Designer and Design Quality Manager	Design Quality Manager
Readiness for construction design	Designer and Design Quality Manager	Design Quality Manager
Final design	Designer and Design Quality Manager	Design Quality Manager
Working Plans and related documents	Designer and Design Quality Manager	Design Quality Manager
As-Built Plans	Designer and Design Quality Manager	LA DOTD
Major temporary components	Designer and Design Quality Manager	Design Quality Manager
Temporary components	Designer and Design Quality Manager	Not applicable

### DB 111-11.1 Design-Builder's Independent Checks

The Design-Builder shall carry out independent checks of permanent components, major temporary components, and effects of temporary components on the permanent components by senior engineers not involved in the production of the design being reviewed who have equal or greater qualifications and experience as the responsible engineer for the design being checked.

Independent design checks must comprise design assessment and analytical checks as specified in DB Sections 111-11.1 and 111-11.2. These independent design checks shall be completed before the Design Review(s), and will not be concurrent with the Design Review(s).

### DB 111-11.2 Design Assessment

Design assessment must be the review of general compliance with the requirements of the Contract, taking into consideration the proposed method of construction, and must cover the following areas:

- A) Loads;
- B) Codes and standards;
- C) Methods of analysis;
- D) Computer software and its validation;
- E) Interface requirements;
- F) Maintenance requirements;
- G) Materials and Materials properties;
- H) Durability requirements;
- I) Fatigue performance;
- J) Hydrology; and
- K) Design flows.

### DB 111-11.3 Analytical Check

The independent design check must include an independent analytical check using separate calculations (and without reference to the Designer's calculations) to establish the structural adequacy and integrity of critical structural members. This analytical check must include, but is not limited to, the following:

13

- A) The structural geometry and modeling;
- B) Materials properties;
- C) Member properties;
- D) Loading intensities; and
- E) Structural boundary conditions.

### DB 111-11.4 Design Reviews

The Design-Builder's time and cost impacts of revisions arising from LA DOTD's and Stakeholders' participation in Design Reviews and/or caused by Design-Builder's non-compliance with Contract requirements, including the LA DOTD's and Stakeholders' time for reviewing revisions, must be borne by the Design-Builder.

### DB 111-11.4.1Design Reviews Conducted by the Design Quality Manager

After the independent checks have been completed, the Design-Builder shall notify and invite the LA DOTD and FHWA to participate in all Design Reviews conducted by the Design Quality Manager. The LA DOTD may also invite other Project Stakeholders and affected utility owners to participate. The LA DOTD will provide Consultation and Written Comment (based on the LA DOTD and Stakeholder participation) regarding these Design Reviews.

For Design Reviews conducted by the Design Quality Manager (*see* Table 111-11), the Design Quality Manager must provide a Design Review report for each Design Unit at the conclusion of each Design Review. The Design Review reports will identify any actions arising from the review, and will include the completed Form DR (Appendix 111A) showing final disposition and resolution of review comments. The Design Review report must note items requiring corrective action on the design NCR, Form NCR-D (Appendix 111A - Forms). The Design-Builder's Design QC Manager must send the design NCR to the Designer and a copy to the LA DOTD.

The Design-Builder shall conduct Design Reviews in the offices of the Designer and/or Design-Builder in the Project vicinity. What constitutes the "Project vicinity" will be determined in the sole discretion of the Department's Project Manager.

The responsible engineer and any specialists with significant input to the design or review must be present. The Design-Builder shall provide to the LA DOTD all drawings, copies of calculations, reports, or other items pertinent to the Design Review.

### DB 111-11.4.2As-Built Review

As-Built Plans and Project Specifications must incorporate complete information that defines the Work as constructed to meet the Contract requirements.

The Design-Builder shall submit As-Built Plans complete for each Design Unit to the LA DOTD for review and Design Acceptance in accordance with DB Section 111-11. The LA DOTD review will be one of the processes to verify if the Project has been designed and constructed in accordance with Contract requirements and to see if As-Built Plans comply with Contract requirements.

The Design-Builder shall make all corrections noted in the review of As-Built Plans and resubmit the corrected As-Built Plans to the LA DOTD for review and Design Acceptance.

Design Acceptance by the LA DOTD will not occur until the As-Built Plans are submitted, reviewed, and corrected to the satisfaction of the LA DOTD.

### DB 111-11.4.3Design Review of Major Temporary Components

The Design Quality Manager must conduct a Design Review of major temporary components that represent complex structures and that potentially can affect the safety, quality, and durability of the permanent components. The review must include the effect of the major temporary components on the permanent components.

#### DB 111-11.4.4Additional Reviews

The LA DOTD (with FHWA and other Stakeholder participation) may conduct additional "overthe shoulder" reviews as considered necessary, in the sole determination of the LA DOTD, to ensure a continued and uniform consistency in the quality and effective incorporation of revisions to designs. The Design-Builder may also conduct reviews necessary to facilitate early release of designs for construction.

### **DB 111-11.5** Readiness for Construction

The Design-Builder may start construction of any element of the permanent components only after all the following items have occurred:

- A) The Designer has conducted its design QC checks throughout the design process in compliance with the Quality Plan and certifies in writing that the design is complete to the appropriate level or stage of review, checked, and ready to be released for construction;
- B) The Design Quality Manager has signed the title sheet for the drawings, certifying to the following (the title sheet can be formatted to include the items of certification):
  - Design checks have been completed; 1)
  - 2) Work conforms to Contract requirements;
  - Any deviations or design exceptions have been approved in writing by the 3) LA DOTD (DB Section 111-12);
  - 4) Design Quality Control activities are following the Quality Plan; and
  - All outstanding issues or comments from Design Reviews have been 5) resolved to the satisfaction of the LA DOTD;
- C) The responsible engineer has signed all drawings prepared under his/her direction. For those drawings and documents included in the submittal that are prepared by a manufacturer or supplier or other Persons not under the responsible engineer's direct supervision, the responsible engineer will affix a stamp that indicates the design shown on the sheet or document conforms to the overall design and Contract requirements:
- D) The Design Manager has signed the title sheet to the drawings certifying to the items contained in DB Section 111-2.5(B)(1) through (5). (The title sheet can be formatted to include the items of certification);

- E) The Design-Builder has verified the following:
  - 1) Working Plans, Project Specifications, and related documents for the portion of the Project to be constructed are complete and checked in accordance with this DB Section 111-11;
  - 2) The design and drawings for Maintenance of Traffic (MOT) and temporary erosion control and environmental measures applicable to the Work are complete; and
  - 3) Adequate stakes, lines, and/or monuments necessary to control the Work have been established on the site; and
- F) The LA DOTD has provided Consultation and Written Comment regarding the design and applicable MOT, temporary erosion control measures, and environmental requirements.

The LA DOTD's Consultation and Written Comment will not constitute approval or Design Acceptance of the design or subsequent construction. All Consultation and Written Comment and Stakeholder comments (if any) must be resolved by the Design-Builder to the satisfaction of the LA DOTD prior to any design being released for construction.

Any design NCRs issued by the Design Quality Manager or the LA DOTD must be addressed and resolved by the Design-Builder to the satisfaction of the LA DOTD prior to any design being released for construction.

The Design-Builder may proceed with construction on the Project at the Design-Builder's risk to the extent Work is covered by relevant design documents that have been processed as shown in Figure 111-11A. Prior to construction proceeding further, the Design-Builder shall complete the next stage of design and Design Review and/or submission.

### **DB 111-11.6** Comment Resolution

The LA DOTD's and Stakeholders' comments from Design Reviews will be recorded on Form DR (Appendix 111A) and transmitted to the Design-Builder. The Design-Builder shall record its proposed disposition and response to each comment and meet with the LA DOTD to resolve outstanding comments and dispositions to the LA DOTD's satisfaction. Final disposition and resolution will be documented on Form DR.

If the Design Review reveals non-conformance with Contract requirements, the LA DOTD will prepare Form NCR-D (Appendix 111A) and submit it to the Design-Builder for action. The Design-Builder shall complete Form NCR-D when the non-conformance is corrected and return Form NCR-D to the LA DOTD.

All Design Reviews must include a comment and NCR resolution process where unresolved comments and NCRs are discussed and a written action plan and schedule for resolution of unresolved comments and NCRs is developed. The Design Quality Manager will lead the process.

### DB 111-12 DESIGN EXCEPTIONS

All deviations (design exceptions) from the Contract requirements are subject to FHWA approval. The LA DOTD will coordinate review of any design exceptions with FHWA. All deviations from the Contract requirements must be submitted to the LA DOTD for review and Approval. All requests for deviations and exceptions must be submitted with a justification report detailing the reasons to retain a non-standard or substandard feature or for providing an improvement that does not bring the feature up to standard. Requests for design deviations and exceptions must be submitted not later than the Definitive Design Review and approved by the LA DOTD in writing before the affected Design Units will be released for construction (DB Section 111-11.3). If the LA DOTD does not approve a design exception, it is the Design-Builder's sole responsibility to provide design in accordance with this Contract. The LA DOTD will not consider providing the Design-Builder additional time or compensation under this Contract due to the rejection of a design exception request.

### DB 111-13 DESIGN CHANGES BEFORE CONSTRUCTION

Design changes may occur prior to construction or may occur after final design and may be initiated by the Design-Builder, through its Designer, or the LA DOTD.

For all design changes requiring calculations, the Designer and the Design Quality Manager must conduct a documented check of all calculations. All design changes requiring alteration of design documents released for construction must undergo all review procedures included for original design documents in the Quality Plan and DB Section 111-11.

The Design-Builder shall deal with any changes to design initiated by the Design-Builder and already checked by the Designer and certified by the Design Quality Manager as an entirely new design. The Design-Builder shall not be entitled to any increase in the Lump Sum Contract Price or extension of time pursuant to DB Section 108-6 in such circumstances.

### DB 111-14 DESIGN SUPPORT DURING CONSTRUCTION

The Designer and Design Quality Manager must verify during construction that the conditions actually encountered are consistent with the design and related Design Plans, Working Plans, and Project Specifications. The Designer must prepare necessary adjustments in the Design Plans, Working Plans, and Project Specifications and the Design-Builder shall obtain required LA DOTD Consultation and Written Comment. The Design-Builder shall be responsible for obtaining Stakeholder permits or approvals. The Designer and Design Quality Manager must check any such changes in accordance with the Quality Plan. The Design Quality Manager must certify the change in writing as meeting the Contract requirements. The Design-Builder shall incorporate the adjustments in the As-Built Plans. The Design-Builder shall retain copies of its Design Quality Manager's written certifications and submit the certifications to the LA DOTD.

### DB 111-15 DESIGN WORKSHOP

Within 45 Working Days of NTP, the Design-Builder shall arrange a design workshop to familiarize the Designer's personnel and the LA DOTD's and FHWA's (and other Stakeholders', if invited by the LA DOTD) review personnel with the design concepts, issues, status, and review procedures. The agenda must include developing agreements regarding time allowed for design reviews (*see* DB Section 111-5). The LA DOTD and Design-Builder will jointly develop the agenda of the workshop and how it will be organized (i.e., by Design Unit and engineering discipline). The intent of the workshop is to make the subsequent Design Reviews more effective and efficient for all parties.

All agreements, schedules, and understandings reached during the design workshop must be documented in writing and signed off by the Design-Builder's Project Manager and Department's Project Manager.

### **DB 111-16 QUANTITY ESTIMATES**

To facilitate determining sampling and testing requirements, the Design-Builder shall provide quantity estimates for the Work on its Plans. The quantity estimates must be in units that facilitate sampling and testing (i.e., the units must be consistent with the units used to determine frequency of sampling and testing). For example, if "X" numbers of compaction tests are specified to be taken for every "Y" cubic yards of embankment, the quantity estimate would need to be in cubic yards of embankment.

See also DB Section 111-18.4.

### **DB 111-17 DESIGN DOCUMENTATION**

### **DB 111-17.1 Progress Tracking**

The Design-Builder shall include engineering and design progress and changes in its Baseline Progress Schedule (including Work on any design change) in the monthly updates.

### **DB 111-17.2 Design Quality Records**

The Design Quality Manager must prepare and submit monitoring reports to the LA DOTD of all design issues and review comments resulting from the scheduled and additional checks and reviews, including "over-the-shoulder" reviews.

The Design-Builder shall also maintain an auditable record of all of its Quality Plan procedures. An independent auditor must be able to determine by reviewing documentation if all procedures included in the Quality Plan have been followed.

The Design-Builder shall submit reports of checks and reviews within seven Calendar Days of the completion of the review.

The Design-Builder shall develop, implement, and maintain a log of design NCRs and/or notices indicating dates issued, reasons, status, or resolution and date of resolution.

The Design-Builder shall prepare and maintain daily records of design activities on forms acceptable to the LA DOTD.

### **DB 111-17.3** Design Quality Manager Reports

# DB 111-17.3.1Monthly Report to the Louisiana Department of Transportation and Development

The Design Quality Manager must submit a monthly report directly to the LA DOTD by the third working day of the following month that includes the following:

- A) A summary of reviews conducted;
- B) Identification of nonconforming Work and current status and/or disposition (based on design non-conformance log, DB Section 111-17.2); and
- C) A listing of submission(s) from the Design-Builder and status.

### DB 111-17.3.2Final Design Report

Upon completion of the final design for each Design Unit, including all its components and elements, the Design Quality Manager must notify the Design-Builder, with a copy to the LA DOTD, of any outstanding monitoring report issues or unresolved review comments.

### DB 111-18 DESIGN PLANS, WORKING PLANS, AND PROJECT SPECIFICATIONS

The Lump Sum Contract Price will include the cost of furnishing all Design Plans, Project Specifications, Working Plans, and As-Built Plans.

The Contract Documents establish the minimum standards of quality and define requirements that the design and construction must satisfy.

During the design process, the Design-Builder shall develop Project Specifications and Design Plans based on the Contract Documents that are applicable to the specific Materials, products, Equipment, procedures, and methods that the Design-Builder intends to use.

During the Design Reviews, the Design Plans and Project Specifications will be evaluated by the LA DOTD to determine if they meet the Contract requirements.

#### **DB 111-18.1 Plans**

The Work must be performed in accordance with the details as shown on the Design Plans prepared by the Designer and those Working Plans prepared by the Design-Builder. The Design-Builder shall provide Working Plans of such a nature as to develop a finished product in accordance with

Design Plans, Project Specifications, and Contract requirements. The Design-Builder shall verify pertinent dimensions in the field prior to conducting a Working Plan review. Participation in the review of the Design-Builder's Design Plans and/or Working Plans by the LA DOTD and FHWA (or other Stakeholders, if invited by the LA DOTD) will not relieve the Design-Builder of the responsibility for the satisfactory completion of the Work.

Working Plans must be reviewed and approved in writing by the Designer before beginning the construction Work and will not thereafter be amended or altered without prior written approval of the Designer and the LA DOTD's Consultation and Written Comment. Prior to moving forward with any construction, the LA DOTD's Consultation and Written Comment and Stakeholder comments (if any) must be resolved to the satisfaction of the LA DOTD.

All readiness for construction design, final design, and As-Built Plans must be signed and stamped/sealed by the appropriate responsible engineer and must include on the title sheet for the plans certification signatures of the Design Manager and the Design Quality Manager (the title sheet can be formatted to cite the appropriate certification requirements of DB Section 111-11.3).

### DB 111-18.2 Design and As-Built Plans Format and Organization

The Design-Builder shall organize and format Design and As-Built Plans in a logical and orderly fashion, and in accordance with generally accepted practices in the State of Louisiana. The As-Built Plans must be submitted in hard copy for signature by the Chief Engineer as per Louisiana Revised Statutes Sections 36:508 and 48:92. The final As-Built Plan set will be in a single organized set of plans for the entire Project.

### DB 111-18.3 CADD Standards

The Design-Builder is responsible for developing all design files and CADD plans. CADD formatting for Design and As-Built Plans must be consistent and logical for all plans created by the Design-Builder and must comply with the most recent version of the LA DOTD's "Electronic Standards for Plans" found at:

http://wwwsp.dotd.la.gov/Inside\_LaDOTD/Divisions/Engineering/Electronic\_Plans\_Delivery/Pages/default.aspx

The Design-Builder shall install updates to appropriate software as instructed by the Department's Project Manager.

As-Built Plans must be delivered in electronic format, and labeled with media-compatible indelible ink on separate lines as follows:

State Project No. H.013897 Federal Aid Project No. H013897

As-Built Plan Submittal Electronic Deliverables [Design-Builder's name]

The Department's Project Manager may require delivery of the As-Built Plans by other methods, including, but not limited to, upload to the LA DOTD's ProjectWise repository.

### **DB 111-18.4 Project Specifications**

The Design-Builder shall prepare Project Specifications based on Contract requirements. The Design-Builder may perform the following activities:

- A) Use the Louisiana Department of Transportation and Development's Standard Specifications for Roads and Bridges and Supplemental Specifications (latest editions) modified as needed by the Design-Builder; and/or
- B) Prepare new specifications to cover the Work.

Project Specifications, including the LA DOTD's Standard Specifications for Roads and Bridges, current edition (as supplemented), if used, will be reviewed by the Design-Builder and the LA DOTD during Design Reviews to verify that the Project Specifications provide a level of quality that meets or exceeds the Contract requirements and are suitable and appropriate to control the Work. The Design-Builder shall be responsible for demonstrating that the Project Specifications meet or exceed the standard of quality established by the LA DOTD's Standard Specifications for Roads and Bridges, current edition, as supplemented. Any deviation that results in a lesser standard of quality will require LA DOTD Approval and may require the execution of a deductive Change Order. The LA DOTD will determine, at its sole discretion, if the Project Specifications meet the Contract requirements.

Project Specifications must define the type and frequency of QC and Quality Acceptance sampling and testing to be conducted for the Work covered by a Project Specification. The Design-Builder shall use DB Section 112 and the Construction Quality Assurance Program (CQAP) to determine the type and frequency of QC and Quality Acceptance sampling and testing.

### STATE OF LOUISIANA

### I-10 & I-12 COLLEGE DR FLYOVER RAMP DESIGN-BUILD PROJECT

EAST BATON ROUGE PARISH

STATE PROJECT NO. H.013897 FEDERAL PROJECT NO. H013897

### **REQUEST FOR PROPOSALS**

February 11, 2020 CONFORMED COPY

**CONTRACT DOCUMENTS** 

**APPENDIX 111A FORMS** 







### **APPENDIX 111A**

### **FORMS**

### TABLE OF CONTENTS

Form DR Design Review Comments
Form DUS Design Unit Schedule

Form NCR-D Design Non-Conformance Report

### **FORM DR**

### **DESIGN REVIEW COMMENTS**

•									
Desigr	unit:			Discipli	ne:				
Туре	of Review (Che	eck One)	☐ Definitive	Readiness for C	Construction	Final	Other		
Docun	nent Being Che	ecked/Subm	nittal:						
	on Number / D								
Reviev	wer / Checker:					Date	<b>:</b>		
No	Ref		Comme	ent	Initial	Res	sponse	Final	Verifi-
- 1.0					Disposition		P	Disposition	cation
Disnos	itions: A = Wi	ll incorpora	te· R = Will evalua	te: C = Delete comm	ent· D = Will inc	cornorate in next si	uhmittal	l	

I-10 & I-12 College Dr Flyover Ramp DB Project

RFP – Contract Documents Part 2 – DB Sections 100s Appendix 111A – Forms

Project QA File: \_\_\_\_\_

Form DR

### **FORM DUS**

### **DESIGN UNIT SCHEDULE**

Design Unit Designation/ Code	<b>Design Unit Description</b>	Planned Review Stages <sup>1</sup>	Information/Components to be Reviewed	Planned Review Dates (Month After NTP)	Percent Complete Represented by Review
		Definitive			
		Final			100%
		Definitive			
		T. 1			1000/
		Final			100%
		Definitive			
		Final			100%

I-10 & I-12 College Dr Flyover Ramp DB Project RFP – Contract Documents

Part 2 – DB Sections 100s Appendix 111A – Forms

Form DUS

<sup>&</sup>lt;sup>1</sup> Provide information as necessary to reflect additional interim and/or readiness for construction reviews planned between Definitive Design and Final Design Reviews.

### **FORM NCR-D**

### **DESIGN NON-CONFORMANCE REPORT**

From:	Date:
(Name and initials of $\Gamma$	Design Quality Manager or Department's Project Manager or Designee)
To:	
	Builder and responsible engineer)
Project Name/Number: Project No. H.013897/Fed	I-10 & I-12 College Dr Flyover Ramp Design-Build Project – State leral Project No. H013897
Design Unit ID:	
Copy: <b>Department's Pr</b>	oject Manager
Transmittal/File No	Applicable Contract Requirement:(Part and Section Number)
_	referenced Design Unit is not in conformance with the noted Contract as stated below (Attach additional sheets as necessary):
RESOLUTION:	Date:
From:	
From:(Names and initials	
From:(Names and initials  To: Department's Desi	of Design-Builder's Project Manager and Responsible Engineer) ign Compliance Engineer and Project Manager on-conformance has been corrected and/or resolved as indicated below
From:(Names and initials  To: Department's Design for the above noted design for the above note	of Design-Builder's Project Manager and Responsible Engineer) ign Compliance Engineer and Project Manager on-conformance has been corrected and/or resolved as indicated below s necessary):
From:  (Names and initials  To: Department's Design noted design noted additional sheets as	of Design-Builder's Project Manager and Responsible Engineer) ign Compliance Engineer and Project Manager on-conformance has been corrected and/or resolved as indicated below s necessary):
From:  (Names and initials  To: Department's Design noted design noted additional sheets as  Acknowledgement of Recommendation	of Design-Builder's Project Manager and Responsible Engineer)  ign Compliance Engineer and Project Manager  on-conformance has been corrected and/or resolved as indicated below s necessary):  eipt: Date:

### STATE OF LOUISIANA

### I-10 & I-12 COLLEGE DR FLYOVER RAMP DESIGN-BUILD PROJECT

EAST BATON ROUGE PARISH

STATE PROJECT NO. H.013897 FEDERAL PROJECT NO. H013897

### REQUEST FOR PROPOSALS

February 11, 2020 CONFORMED COPY

### **CONTRACT DOCUMENTS**

### DB SECTION 112 – DESIGN-BUILDER CONSTRUCTION QUALITY CONTROL AND QUALITY ASSURANCE







### **DB SECTION 112**

### REQUIREMENTS AND CONDITIONS

### DB 112-1 GENERAL

The Louisiana Department of Transportation and Development (LA DOTD) has developed the Construction Quality Assurance Program for the LA DOTD Design-Build Program (CQAP) that will govern and guide the construction Quality Control (QC) and Quality Assurance aspects of this Project. This Design-Build (DB) Section 112 and the CQAP Sections 2 and 3 require that the Design-Builder develop a Construction Quality Management Plan (CQMP).

The LA DOTD or its representative will, in accordance with the CQAP and DB Section 112 and 113 conduct construction inspection for quality acceptance, materials verification sampling and testing, and owner verification and provide for an independent assurance testing and inspection process through the appropriate LA DOTD district Laboratory.

As per the CQAP and this DB Section 112, and prior to the commencement of any construction activities, the Design-Builder shall develop, implement, and update as necessary a CQMP for all phases of the construction. The Design-Builder, through its CQMP and Construction Quality Control Firm (CQCF), shall have the primary responsibility for the QC of the Work, including all Work and products of Subcontractors, fabricators, suppliers, and vendors both onsite and off-site. The Design-Builder shall engage an independent engineering testing laboratory and an independent engineering firm (CQCF) to facilitate this Work. The engineering testing laboratory will be part of the CQCF. The CQCF and engineering testing laboratory cannot be affiliated with or owned by the Design Builder.

In the CQMP, the Design-Builder's CQCF will provide Quality Control sampling and testing. Construction inspection for quality acceptance will be performed by LA DOTD or its representative (OVF). QC tests will be mathematically validated and/or verified through the LA DOTD's Owner Verification Testing and Inspection Plan (OVTIP), in accordance with the CQAP. QC tests that validate will be used for quality acceptance.

The CQMP must ensure that procurement, shipping, handling, fabrication, installation, cleaning, inspection, construction, testing, storage, examination, repair, maintenance, personnel qualifications, procedures for auditing, documentation, and required modifications of all Materials, Equipment, and elements of the Work will comply with the requirements of the Contract Documents and that all Materials incorporated in the Work and all Equipment and all elements of the Work will perform satisfactorily for the purpose intended.

### **DB 112-1.1 Definitions**

See DB Section 101-3 and the CQAP for definitions.

## DB 112-2 CONSTRUCTION QUALITY CONTROL SAMPLING AND TESTING OF MATERIALS

#### **DB 112-2.1** General

All Materials are subject to inspection, sampling, and testing by LA DOTD at any time before Final Acceptance of the Work.

References in the Contract to a Louisiana test method or test designation of the American Association of State Highway and Transportation Officials (AASHTO), the American Society for Testing and Material (ASTM), or any other recognized national organization means the latest revision of that test method or specification for the Work in effect on the Proposal due date.

Materials will be sampled and tested by the CQCF's QC staff in accordance with the approved CQMP. All QC tests and QC inspection reports, conducted by the Design-Builder's CQCF QC staff, will assure that the Design-Builder's process and Materials source are producing an acceptable product. All Design-Builder's CQCF's internal documents but must be made available to the LA DOTD for review if requested. These QC tests on processes usually occur when an operation is begun and when changes occur in the source of Materials or method of production.

The LA DOTD's designated representative may observe any sampling testing performed by the CQCF's QC staff. If the LA DOTD's designated representative observes a deviation from the specified sampling or testing procedures, the LA DOTD's designated representative will verbally describe within 24 hours the observed deviation to the CQCM.

### DB 112-2.2 Construction Quality Control Testing, Sampling, and Inspection

All construction processes, procedures, and workmanship must be inspected by the Design-Builder's CQCF's QC staff. The CQCF's QC staff must perform the observations, measurements, and documentation specified in CQAP and the CQMP.

The CQCF's QC staff shall perform sampling and testing of Materials to be used on the Project to ensure that only materials meeting the specifications are supplied for the Work. QC testing and inspection shall ensure quality has been incorporated into all elements of Work. QC tests that validate will be used for Quality Acceptance. LA DOTD or the OVF will perform construction inspection for Quality Acceptance for the project. Personnel responsible for performing the QC inspection and testing shall be knowledgeable and receive training to perform their QC duties.

### DB 112-3 DESIGN-BUILDER QUALITY CONTROL

The Design-Builder's QC portion of the CQMP shall include internal procedures to be used by the Design-Builder and CQCF to ensure that the Work conforms to the Contract Documents. The Design-Builder's CQCF shall perform QC sampling and testing, and QC inspection during all phases of the Work at a minimum frequency consistent with the CQMP as approved by the

Department's Project Manager and the individual Project Specifications on which LA DOTD has provided Consultation and Written Comment.

The Design-Builder will engage an engineering firm (CQCF) and independent engineering testing laboratory to performed Quality Control inspection, sampling, and testing. The CQMP will be developed to include Quality Control inspections, sampling, and testing. The CQMP development and the approval of the CQMP will be based upon the CQAP and this DB Section 112. LA DOTD or its representative (OVF) will perform all construction inspection for quality acceptance. The CQCF and independent engineering testing laboratory cannot be affiliated with or owned by the Design-Builder.

The Design-Builder shall provide personnel and Equipment capable of providing a product that conforms to specified requirements and shall provide personnel and Equipment capable of verifying and documenting this conformance. Continual production of non-conforming Work will not be allowed.

## DB 112-4 DESIGN-BUILDER'S CONSTRUCTION QUALITY CONTROL ORGANIZATION

**DB 112-4.1** The CQMP must provide information regarding the CQCF QC organization.

### **DB 112-4.2** Construction Quality Control Manager

The CQCF shall assign an on-site CQCM. This individual will be considered one of the Project's key personnel, and be responsible for the management of the QC aspect of the CQMP.

The CQCM shall be an employee or subconsultant of the CQCF and must also be a Louisiana-licensed Professional Engineer and reports directly to the Quality Manager (DB Section 113).

The CQCM, or his/her designees, must be delegated the authority to make needed improvements to the quality of Work, including the suspension of the Work if required.

The CQCM must be responsible for coordinating the schedules of the CQCF QC staff with the Design-Builder's construction activities so as not to delay the Design-Builder's operations due to CQCF QC inspection, sampling, and testing activities.

### **DB 112-4.3** Staffing Levels

The actual size of the field/site staff will reflect the complexity, needs, shifts, and composition of QC activities consistent with Work in progress.

The CQMP must identify administrative and clerical support for the maintenance and management of records and documents pertinent to QC activities.

The QC staffing schedule must be updated as necessary throughout the Contract duration to reflect accurate forecasting of QC staffing requirements.

DB Section 112

# DB 112-5 DESIGN-BUILDER SCHEDULING AND NOTICE TO THE LOUISIANA DEPARTMENT OF TRANSPORTATION AND DEVELOPMENT

The Design-Builder shall notify the LA DOTD and CQCF in writing by Friday noon of each week of planned construction activities, including fabrication and all anticipated Materials quantities for sampling and testing, for the following three weeks to allow the LA DOTD to schedule its resources. The Design-Builder shall also deliver this information at the weekly progress meeting where related discussion will occur.

### DB 112-6 QUALITY CONTROL DOCUMENTATION

The CQCM shall maintain construction workmanship and Materials quality records of all inspections and tests performed. With the exception of Materials certifications, all documents generated by the Design-Builder while conducting its internal QC activities are property of the Design-Builder, however, these documents must be made available to the LA DOTD for review if requested.

### DB 112-7 COMPETENCE

If a concern arises as to the competence of any certified individual of the Quality Control staff, this concern must be documented in writing to the Design-Builder's Project Manager and the Department's Project Manager. The concern will be investigated as deemed necessary by the Department's Project Manager. If this investigation substantiates the concern, corrective action or decertification will be implemented in accordance with procedures established by the LA DOTD. *See also* DB Section 108.

## DB 112-8 CONSTRUCTION QUALITY CONTROL INSPECTION AND ACCEPTANCE

All Quality Control construction processes, procedures, and workmanship must be inspected by the CQCF's Quality Control staff. The construction Quality Control staff must perform the observations, measurements, and documentation specified in the CQAP and the CQMP in addition to verifying that Work is performed in accordance with the readiness for construction plans, shop drawings, and Working Drawings.

Construction quality control inspections will be conducted and documented as provided for in the CQMP for this Project and the CQAP. Construction QC inspections will be independently performed by the Design-Builder's CQCF QC staff. The Design-Builder, the CQCF and the LA DOTD's designated representative can each stop Work should the documented results of the inspection deem it necessary in accordance with the CQCF's Minimum Sampling and Testing

Manual, as identified in Appendix G of the CQAP. The LA DOTD's designated representative will perform construction inspection for Quality Acceptance.

### DB 112-9 MATERIALS SAMPLING AND TESTING FOR ACCEPTANCE

### DB 112-9.1 Design Builder's Quality Acceptance

Through the CQCF, the Design-Builder is responsible for Quality Control sampling and testing of the Materials incorporated into the Work. Quality Control samples and tests that are mathematically validated by the LA DOTD's Verification Sampling and Testing will be used for Materials acceptance.

The Quality Control staff must perform Q C sampling and testing of Materials used on the Project. Construction Quality Control staff must be certified, including, among other prudent and necessary certifications, LA DOTD certifications, for the level appropriate for the Work being sampled/tested. The Design-Builder's CQCF must maintain a list of construction Quality Control staff that indicates what test certifications each person currently holds as per Appendix C of the CQAP. Testers and samplers will be allowed 90 working days from execution of the Contract to obtain the certifications.

The Quality Control staff will test only those Materials for which they are certified to sample and test.

The minimum frequency of Quality Control sampling and testing must be consistent with the CQCF's Minimum Sampling and Testing Manual (Appendix G of the CQAP).

### **DB 112-9.2** Laboratories

Laboratory Quality Control testing must be conducted by testing laboratories, independent of other Project Laboratory testing as defined by the CQAP, that comply with the requirements for LA DOTD certification for applicable tests. Laboratories must be accredited under the AASHTO Accreditation Program (AAP). The Laboratory must also participate in the AASHTO Material Reference Laboratory (AMRL), the Concrete Cement Reference Laboratory (CCRL), the Construction Materials Engineering Council (CMEC) for Hot Mix Asphalt (HMA), the National Precast Concrete Association (NPCA) for precasters, or the Prestressed Concrete Institute (PCI), as appropriate, for the Work to be constructed. Louisiana Department of Transportation and Development certification must be obtained for all AASHTO and ASTM test methods to be performed by the testing laboratory. Certification must also be obtained for AASHTO and ASTM test methods that are modified or referenced by Louisiana test methods. Unless otherwise accepted by LA DOTD, the Laboratory shall be located on site or within 30 miles of the Project.

Satellites (field laboratories) of these laboratories may be used where appropriate for the tests being conducted. The field laboratory should be on site or within a mile of the site. The Equipment

in the satellite laboratories must be certified at the start of Work and annually thereafter. Certification must be by an independent party.

The laboratory must have written policies and procedures to assure portable and satellite laboratories performing testing activities on the Project are capable of providing testing services in compliance with applicable test methods. The policy and procedures must address inspection and calibration of testing Equipment as well as a correlation testing program between the accredited laboratory and portable or satellite facilities.

The LA DOTD reserves the right to check testing Equipment for compliance with specified standards and to check testing procedures and techniques.

The LA DOTD also reserves the right to access the testing facilities of the testing laboratories with no additional cost to the LA DOTD to witness the testing and verify compliance of the testing procedures, testing techniques, and test results.

The LA DOTD's rights to check Equipment, procedures, and techniques and to access testing facilities will also apply to Project Stakeholders when the Design-Builder is performing Work on their facilities.

The independent laboratory will be part of the CQCF and not affiliated or owned by the Design-Builder.

# DB 112-10 VALIDATION AND VERIFICATION OF MATERIALS SAMPLING AND TESTING

The LADOTD, or its representative, is solely responsible for all validation and Verification Sampling and Testing of Materials incorporated into the Project. The LA DOTD's role in Quality Assurance and Quality Acceptance is described within the CQAP and DB Section 115.

### DB 112-11 QUALITY ACCEPTANCE DOCUMENTATION

The CQCF shall maintain Quality Control daily inspection and testing reports electronically and in a format and with all content acceptable to the LA DOTD as further detailed in the CQAP (Section 2). The CQCF daily QC inspection reports will be available for review by the LA DOTD. QC testing reports will be submitted to the LA DOTD or OVF once testing results are obtained.

### **DB 112-12 MATERIALS CERTIFICATIONS**

WHEN THE DESIGN-BUILDER SUPPLIES MATERIALS FROM PROVIDERS SHOWN ON THE LA DOTD'S APPROVED MATERIALS LIST, THE DESIGN-BUILDER SHALL OBTAIN AND RETAIN A MATERIALS CERTIFICATION (CERTIFICATE OF DELIVERY,

# CERTIFICATE OF ANALYSIS, OR CERTIFICATE OF COMPLIANCE, AS REQUIRED) FROM THE PROVIDER COVERING THE MATERIALS AND/OR THE SOURCE.

Documentary evidence that Materials and Equipment conform to Contract requirements must be available at the Project site no less than 24 hours prior to installation or use of such Materials and Equipment. This documentary evidence must be retained at the Project site and must be sufficient to identify the specific requirements, such as, Contract Documents, codes, standards, or specifications, met by the purchased Materials and Equipment. Additionally, a copy of all documentary evidence that Materials and Equipment conform to Contract requirements must be provided to the LA DOTD, or its designated representative, at the same time the Design-Builder receives such documentary evidence. Any Materials used based upon a Certification of Analysis are subject to Verification Testing by the LA DOTD.

The effectiveness of QC by the Design-Builder's own forces and Subcontractors must be assessed by the Design-Builder and the CQCF at intervals consistent with the importance, complexity, and quantity of the product or services as provided in the CQAP.

The LA DOTD reserves the right to inspect and review these documents at any time.

### STATE OF LOUISIANA

### I-10 & I-12 COLLEGE DR FLYOVER RAMP DESIGN-BUILD PROJECT

EAST BATON ROUGE PARISH

STATE PROJECT NO. H.013897 FEDERAL PROJECT NO. H013897

### **REQUEST FOR PROPOSALS**

February 11, 2020 CONFORMED COPY

**CONTRACT DOCUMENTS** 

# DB SECTION 113 – DESIGN-BUILDER'S QUALITY PLAN







### **DB SECTION 113**

### **DESIGN-BUILDER'S QUALITY PLAN**

### DB 113-1 GENERAL REQUIREMENTS

Prior to commencement of any design or construction activities, the Design-Builder shall submit a Quality Plan, updated as necessary, to the Louisiana Department of Transportation and Development (LA DOTD) for approval.

The Quality Plan must address the topics contained in this DB Section 113 in the order listed therein and must meet the specified requirements of this DB Section 113, DB Sections 111 and 112, and the LA DOTD's Construction Quality Assurance Program (CQAP).

The Quality Plan must set up a "quality system team" which will be distinct and separate from the design and construction production organization. The quality system team shall report directly to the Design-Builder's management through its Quality Manager. The Quality Plan shall describe the quality system to be implemented at all levels of the Design-Builder's organization, to include Subcontractors (design and construction) at all levels, including labor only.

Please refer to Part 2 – Design-Build Section 101, Section 101-3, for the definitions of Quality Control (QC) and Quality Acceptance.

### **DB 113-1.1** Quality Plan Submittal

The Design-Builder shall submit its Quality Plan within 60 Calendar Days of Notice to Proceed.

### DB 113-1.2 Quality Plan Reviews and Updates

The Design-Builder shall conduct management reviews of its quality system as specified in this DB Section 113.

As Work progresses, the Design-Builder shall update the Quality Plan to reflect current conditions. The Design-Builder and/or the Department's Project Manager may identify the need for revisions to the Quality Plan. The Design-Builder shall submit any revisions or updates to the Quality Plan to the Department's Project Manager for approval within 30 Calendar Days of the identification of the need for a revision.

In addition, the Design-Builder shall submit its Quality Plan for review by the Department's Project Manager annually within 12 months of Notice to Proceed (NTP) or receipt of the last approval from the Department's Project Manager even if no revisions have occurred during that 12-month period. The Design-Builder shall submit a conformed copy of the updated Quality Plan with revisions highlighted.

### **DB 113-1.3** Environmental Mitigation

In developing its Quality Plan, the Design-Builder shall establish appropriate controls in its management, design, construction/installation, and documentation procedures to ensure that environmental mitigation requirements are met and documented.

### **DB 113-1.4** Organizational Requirements

The Design-Builder shall designate a Quality Manager who shall be classified as one of the key personnel and be responsible for overseeing the overall quality program and the preparation, implementation, and update of the Quality Plan for the Design-Builder, including management, design, and construction. The Quality Manager shall not report to the Design-Builder's Project Manager, but shall be directly responsible to and report to the Joint Venture (JV) board, senior management, or similar level of the Design-Builder's organization not directly responsible for design or construction.

The Quality Manager shall be present and available for consultation with the Department's Project Manager and other LA DOTD staff on an on-call basis throughout the duration of the Project. The Quality Manager shall attend the weekly progress meetings at a minimum and such other meetings as the Department's Project Manager may request, including individual meetings between the Quality Manager and LA DOTD staff.

The Quality Manager shall be the primary point of contact to the LA DOTD for all issues relating to the Quality Plan (preparation, review, implementation, and updates).

The Design Quality Manager and the Construction Quality Control Manager (CQCM) and their respective staffs shall report directly to the Quality Manager.

See DB Section 111 for responsibilities and qualification requirements of design QC staff. See DB Section 112 for responsibilities and qualification requirements of construction QC staff.

#### **DB 113-1.5** Abbreviations

C/A Corrective Action

HSPPD Handling/Storage/Packaging/Preservation/Delivery

P/A Preventive Action

### DB 113-2 QUALITY SYSTEM REQUIREMENTS

### **DB 113-2.1** Management Responsibility

### **DB 113-2.1.1 Quality Policy**

The Design-Builder's executive management shall define and document its policy for quality, including objectives for quality and its commitment to quality. (In the context of this DB Section

113, "executive management" shall mean those persons to whom the Design-Builder's Project Manager reports and who have overall responsibility for the Design-Builder's performance.) The quality policy shall be relevant to the Design-Builder's organizational goals and the expectations and needs of the LA DOTD. The Design-Builder shall ensure that this policy is understood, implemented, and maintained at all levels of the organization.

The Design-Builder shall have a published statement of its commitment to quality and the organization's quality objectives signed by its responsible executive(s). It shall explain the commitment in terms of the services provided to the LA DOTD and the responsibilities assumed by the Design-Builder to discharge its contracted accountabilities, relative to the LA DOTD's overall responsibility to Stakeholders and the public-at-large for assuring quality in the constructed facility. The statement shall be made known to and understood by all staff and be included in the Quality Plan.

Executive management's commitment to quality will be demonstrated by the quality policy being signed by the responsible executive(s) and management's direct involvement in verifying the implementation and understanding of the quality policy.

All employees shall be made aware of the Design-Builder's quality policy. The indoctrination on the quality policy may be formal and can be accomplished by various means depending on the size of the Project, the structure of the Design-Builder's management staff, and the number of employees.

### DB 113-2.1.2 Organization

### A) Responsibility and Authority

Executive management shall have the responsibility to plan and determine the overall direction of the Design-Builder and its relationship to the quality efforts. Executive management shall ensure the quality policy is documented and understood by all employees and management shall further ensure the implementation of the quality policy by everyone in the organization.

The quality system shall be an integral part of the overall management system and as such shall be supported and implemented from the top down. On a Design-Build (DB) project, most employees are involved in managing, performing, or verifying work that affects quality. It shall not be the sole domain of the design checkers, QC inspectors, or QC personnel. All workers, including design and construction production personnel (including those of Subcontractors), shall be aware of the quality system requirements that govern their individual Work.

A description of the organizational arrangements (such as a chart) shall be available and maintained. All key roles and persons and lines of communication and authority between the Design-Builder and the LA DOTD and their representative(s) and with other organizations involved shall be identified.

The responsibility, authority, and interrelation of personnel who manage, perform, and verify Work affecting quality shall be defined and documented, particularly for personnel who need the organizational freedom and authority to do any of the following:

- 1) Initiate action to prevent the occurrence of any nonconformities relating to the product, process, and quality system;
- 2) Identify and record any problems relating to the product, process, and quality system;
- 3) Initiate, recommend, or provide solutions through designated channels. It shall be everyone's responsibility to report any and all quality and safety problems;
- 4) Verify the implementation of solutions. Verifying the implementation of the solutions to quality problems shall be performed in a timely manner. The verification shall also investigate if the solution to the identified problem created another quality problem; and
- 5) Control further processing, delivery, or installation of nonconforming product until the deficiency or unsatisfactory condition has been corrected. Controls shall be established, including stopping work, if necessary, once a significant quality problem is identified until the cause of the problem can be identified and the required corrective action can be implemented.

### B) Resources

The Design-Builder shall identify resource requirements and provide adequate resources, including the assignment of trained personnel for management, performance of Work, verification activities, and internal quality audits.

The Design-Builder shall have a system for assuring that projects are adequately staffed and that resources are provided adequate training to perform such activities as design reviews (DB Section 113-2.4), verification activities, receiving, inprocess and final inspections (DB Section 113-2.10), and internal quality audits (DB Section 113-2.17).

The Quality Plan shall identify the source of staffing (management, professional, technical, and labor) and shall deal with the integration of resources into the specific Contract requirements.

Other resources shall also be addressed, such as, computers, craft tools, equipment, and facilities.

### C) Quality Manager

The Design-Builder's executive management shall appoint a Quality Manager who, irrespective of other responsibilities, shall have a defined authority for the following activities:

- 1) Ensuring that a quality system is established, implemented, and maintained; and
- 2) Reporting on the performance of the quality system to the Design-Builder's management for review and as a basis for improvement of the quality system.

The Quality Manager shall have direct access to executive management to report on the performance of the quality system and shall not work under the Design-Builder's Project Manager or anyone else responsible for design or construction production.

### DB 113-2.1.3 Management Review

The Design-Builder's executive management shall review the quality system at defined intervals sufficient to ensure its continuing suitability and effectiveness in satisfying the requirements of this standard, the Design-Builder's stated quality policy and objectives (*see* DB Section 113-2.1.1), and preventative actions. Management reviews shall be held at least at three-month intervals.

Records of such reviews shall be maintained (*see* DB Section 113-2.16). Minutes shall be taken of the review meetings and these minutes shall be maintained as quality records. Copies of minutes shall be provided to the Department's Project Manager on request.

### DB 113-2.2 Quality System

#### **DB 113-2.2.1** General

The Design-Builder shall establish, document, and maintain a quality system as a means of ensuring that product conforms to specified requirements. The Design-Builder shall prepare a Quality Plan covering the requirements of this DB Section 113. The Quality Plan shall include or make reference to the quality system procedures and outline the structure of the documentation used in the quality system.

The Quality Plan shall cover temporary and permanent components; the Design-Builder; all Principal Participants; and all Subcontractors, suppliers, and vendors (design, construction, and materials) at all tiers.

Specific to construction inspection, materials sampling and testing, and process controls, the Quality Plan will include a Construction Quality Management Plan (CQMP) that meets the requirements of the CQAP and DB Section 112. The CQMP will be a component of the Quality

Plan, but should be written to allow it to be a stand-alone document that meets the requirements of the COAP.

The Quality Plan shall either contain or reference the procedures and documentation structure outline critical to quality.

The Quality Plan shall also establish or reference the procedures that make up the quality system. Should the Quality Plan only reference the procedures, it shall also detail the levels of the documented system, its contents, and the interrelationship of the document types.

There shall be a "road map" within the Quality Plan that is lined up to the applicable element that describes the quality system. This roadmap may be a cross-reference, narrative, chart, index, or some similar method.

The Quality Plan shall detail the role of the Design-Builder, each Principal Participant, the Designer, the Design-Builder's Project Manager, the Quality Manager, the CQCM, the Design Quality Manager, and other team members having a significant quality role.

The Quality Plan shall define policies, goals, and objectives of the organization and organizational interfaces.

#### **DB 113-2.2.2 Quality-System Procedures**

- A) The Design-Builder shall prepare documented procedures consistent with the requirements of this DB Section 113 and the Design-Builder's stated quality policy.
- B) The Design-Builder shall document standard Work methods in procedures (*see* DB Section 113-2.2.2) and enforce the implementation of these "Best Practices." However, it is inevitable that situations will arise which require a departure from the norm. These conditions shall be anticipated in the procedures and shall allow for control of these activities.
- C) The Quality Plan shall define the liaison and interface between the quality organization and the design and construction arms of the Design-Builder.
- D) The quality procedures shall, as a primary objective, be written with the intent of gaining employee understanding of the system.
- E) It is the Design-Builder's responsibility to describe to the LA DOTD the rationale for the procedures selected and, if the procedures do not address every provision of this DB Section 113, to explain why the standard is not applicable in a particular situation. The following common pitfalls should be avoided:
  - 1) Too much emphasis placed on creating multiple tiered documents when a simple Quality Plan will suffice;
  - 2) Procedures which are too restrictive;
  - 3) Procedures which are inconsistent;

- 4) Inordinate emphasis on documentation requirements; and
- 5) Over commitment to procedures which provide little or no information to assist employees.
- F) The following list of procedures (1 through 22) shall serve as the starting point for defining the Design-Builder's quality management system.
  - 1) A procedure for preparation, control, and distribution of the Quality Plan;
  - 2) Scope;
  - 3) Key personnel;
  - 4) Organizational/technical interfaces;
  - 5) Design input requirements;
  - 6) Design output requirements (deliverables);
  - 7) Design reviews;
  - 8) Louisiana Department of Transportation and Development participation;
  - 9) Levels of responsibility and authority for the following personnel:
    - a) On-site staff;
    - b) Other local office staff;
    - c) Executive management; and
    - d) The Quality Manager;
  - 10) A procedure to control, verify, and validate the design;
  - A procedure to control, verify, and validate that construction is performed in accordance with the Contract requirements; the Design-Builder's Project Specifications; and the Design-Builder's Plans, including design assumptions and intent;
  - 12) A procedure for document issue, approval, and revision;
  - 13) A procedure for verification, storage, and maintenance of LA DOTD-supplied Materials or Equipment;
  - A procedure for the identification of (and, where required by Contract, the traceability of) deliverable items, such as, Design Plans, Project Specifications, working plans, and As-Built Plans;
  - 15) A procedure for verification and control of computer programs used in design;
  - 16) Procedures for inspecting, testing, and calibrating Equipment;

- 17) Procedures for handling nonconformances;
- 18) Procedures for corrective/preventive actions;
- 19) Procedures for handling, storing, packaging, and delivering Contract deliverables;
- 20) Training processes;
- 21) Procedures for internal quality audits; and
- 22) A procedure for management review, including the following:
  - a) The Design-Builder shall identify its standard procedures applicable to the Project. The Design-Builder shall develop Project-specific procedures for all elements of the Project that are important to quality for the Project, but are not addressed adequately by its standard procedures. Both types of procedures shall be included in the Project's Quality Plan.
  - b) The Design-Builder shall effectively implement the quality system and its documented procedures. Implementation shall be demonstrated by internal quality audit reports, trending of nonconformances, records of root cause analysis, records of corrective and preventive actions, and/or records of how the LA DOTD's complaints were handled.
  - c) For the purposes of this DB Section 113, the range and detail of the procedures that form part of the quality system depend on the complexity of the Work, the methods used, and the skills and training needed by personnel involved in carrying out the activity. The procedures shall accurately reflect the Work that is to be accomplished and shall benefit the organization/Project.
  - d) Documented procedures may make reference to specifications that define how an activity is performed. Procedures shall describe the process steps of "what" needs to be done and Work instructions shall prescribe "how" it is to be done.

#### **DB 113-2.2.3 Quality Planning**

A Project specific Quality Plan is required. There shall be evidence of quality planning that ensures specific Contract/Project requirements have been identified and incorporated into the documented quality system. The LA DOTD's requirements represent the minimum requirements. The Design-Builder shall develop a fully comprehensive plan.

The Design-Builder shall define and document how the requirements for quality will be met. Quality planning shall be consistent with all other requirements of a Design-Builder's quality

system and shall be documented in a format to suit the Design-Builder's methods of operation. The Design-Builder shall give consideration to the following activities, as appropriate, in meeting the specified requirements for the Project:

- A) Preparing the Quality Plan;
- B) If the Design-Builder already has a quality management system, blending the unique Project requirements into the quality system by completing the following for this Project:
  - 1) Stating the Project objectives to be obtained;
  - 2) Identifying responsibilities, authorities, and interfaces (both internal and external);
  - 3) Identifying specific procedures, methods, and instructions to be used (standard and Project specific);
  - 4) Identifying inspections, tests, audits, and surveillances to be used;
  - 5) Controlling modifications and change; and
  - 6) Incorporating Project requirements into the standard documents;
- C) Identifying and acquiring any controls, processes, Equipment (including inspection and test Equipment), fixtures, resources, and skills that may be needed to achieve the required quality;
- D) Ensuring the compatibility of the design, production process, installation, service, inspection and test procedures, and applicable documentation. The Design-Builder shall have significant interface obligations and shall describe in its Quality Plan how these obligations shall be met;
- E) Updating, as necessary, QC, inspection, and testing techniques, including the development of new instrumentation;
- F) Identifying suitable verification at appropriate stages;
- G) Clarifying standards of acceptability for all features and requirements, including those which contain a subjective element; and
- H) Identifying and preparing quality records. Quality records are comprised of such documents as audit inspection reports, approved designs, specifications, Plans, calculations, purchase orders, Design Review records, vendor evaluation reports, cumulative progress reports, and audit reports.

#### **DB 113-2.3** Change Order Review

#### **DB 113-2.3.1** General

The Design-Builder shall establish and maintain documented procedures for Change Order review and for the coordination of these activities.

The methodology of the review shall be adequately defined and documented in the procedure(s). The objective is to ensure that all Contract commitments are reviewed and agreed to prior to issue or "execution."

This DB Section 113-2.3 applies to the Contract between the Design-Builder and the LA DOTD.

#### **DB 113-2.3.2** Review

The change review is a process which should begin with the request for change and continues during the Change Order preparation. The review process could be different based on the dollar value and legal framework (i.e., specific to the perceived risk of not doing so).

Change review shall take place for each request for change.

Before submission of a proposal or the acceptance of a Change Order, the proposal shall be reviewed by the Design-Builder to ensure the following:

- A) The requirements are adequately defined and documented. Where no written statement of requirement is available for an order received by verbal means, the Design-Builder shall ensure that the order requirements are agreed to before their acceptance. The identification and documentation of the LA DOTD's requirements is required;
- B) The standard also acknowledges that a written statement of requirements may not always be received from the LA DOTD. Where verbal orders are received from an authorized representative of the LA DOTD, the Design-Builder shall ensure requirements are defined, reviewed, and confirmed in writing. In any case, the Design-Builder shall be responsible to ensure the change requirements are understood and have been agreed to by both parties before acceptance;
- C) Any differences between the Contract or accepted order requirements and those in the proposal are resolved. Differences between a proposal and the requested change shall be reconciled and reviewed for impact and action, clearly and mutually agreed; and
- D) The Design-Builder has the capability to meet the Contract or accepted order requirements. The Design-Builder shall have the capability to fulfill the Project Contract requirements before acceptance of the change order or Amendment. This capability can reside in-house, with Subcontractors, or with subconsultants.

#### **DB 113-2.3.3 Records**

Change Order reviews correspondence, meeting minutes, signed documents, and records of negotiation shall be maintained as Project records. Records of negotiations shall also be attached to a Change Order.

Channels for communication and interfaces with the LA DOTD's organization in these Contract matters shall be established and maintained.

#### DB 113-2.4 Design Control

#### **DB 113-2.4.1** General

The Design-Builder shall establish and maintain documented procedures to control and verify the design of the product in order to ensure that the specified requirements are met.

Design control must be applied to computer programs, spreadsheets, design tables, and other products that provide analytical results which are used to develop or check designs.

The Quality Plan shall detail the roles of the following Design-Builder personnel:

- A) Designer;
- B) Design Manager;
- C) Design Quality Control Manager; and
- D) Responsible Engineer(s).

#### DB 113-2.4.2 Design and Development Planning

The Design-Builder shall prepare plans for each design and development activity. The plans shall describe or reference these activities and define responsibility for their implementation. The design and development activities shall be assigned to qualified personnel equipped with adequate resources. The plans shall be updated as the design evolves.

The Project design control procedures shall define the technical interfaces among the different groups which provide input to the design process or receive output. The necessary information shall be documented, transmitted, and regularly reviewed. If not defined in these procedures, a separate description shall be required.

#### DB 113-2.4.3 Design Input

Design input requirements relating to the product, including applicable statutory and regulatory requirements, shall be identified, documented, and reviewed by the Design-Builder for adequacy. Incomplete, ambiguous, or conflicting requirements shall be resolved with those responsible for imposing these requirements.

The Design-Builder shall determine what information is needed and the available sources for information, review all pertinent available data, assure that there is sufficient information to carry out its assignment, and resolve with the LA DOTD and other appropriate authorities any actual or apparent conflicts or inconsistencies in the information so gathered. The information, sources, and decisions shall be documented and treated as a quality record (DB Section 113-2.16).

#### DB 113-2.4.4 Design Output

The Design-Builder shall document design output and express output in terms that can be verified against design-input requirements and validated (*see* DB Section 113-2.4.7).

Design outputs are usually captured in documents such as Plans, reports, and specifications. The control of these outputs is an integral part of the Design-Builder's document control process.

Output documentation shall be reviewed for compliance with design requirements.

Design output shall comply with the following:

- A) Meet the design input requirements;
- B) Contain or make reference to acceptance criteria; and
- C) Identify those characteristics of the design that are crucial to the safe and proper functioning of the product (e.g., requirements for operating, storing, handling, maintaining, and disposing).

Design output documents shall be reviewed before release.

#### DB 113-2.4.5 Design Review

At appropriate stages of design, documented reviews of the design results shall be planned and conducted. Participants at each Design Review shall include representatives of all functions concerned with the design stage being reviewed, as well as other specialist personnel as required. Records of such reviews shall be maintained (*see* DB Section 113-2.16).

This element reinforces the principle of qualified staff to perform verification functions. The purpose here is to ensure an unbiased look at the Work output being produced, to verify with a "fresh set of eyes" that the LA DOTD's contractual requirements and needs are being met fully. Reviews shall include consideration of the Project's usability, reliability, maintainability, availability, and operability along with safety, cost, and aesthetics. In reviews it is prudent to address environmental impacts, community impacts, and similar concerns. Note that Design Reviews shall be recorded and retained as quality records. Any computer software used to perform alternative calculations or verify clearances through use of scale models or CADD techniques shall be validated before use for the application made and the validation documented in accordance with DB Section 113-2.16.

In addition to conducting Design Reviews, design verification may include the following activities:

- A) Performing alternative calculations;
- B) Comparing the new design with a similar proven design, if available;
- C) Undertaking tests and demonstrations; and
- D) Reviewing the design-stage documents before release.

#### DB 113-2.4.6 Design Verification

Design verification is the process of ensuring specified requirements have been met.

At each stage of design development the Design-Builder shall verify that the design stage output meets the design stage input requirements. The design verification measures shall be recorded (*see* DB Section 113-2.16).

The Design-Builder shall establish and the Quality Plan shall include procedures for verifying and documenting that the design output meets the design input requirements. Verification shall include independent checks, tests, and/or reviews.

Verification shall be performed under the direction of the Design Quality Manager.

Designs provided by subconsultants shall be independently verified and documented under the direction of the Design Quality Manager prior to their incorporation into the Work of others.

#### **DB 113-2.4.7 Design Validation**

The Design-Builder shall perform design validation to ensure that the Project conforms to defined user needs and/or requirements.

Design validation is the process of ensuring "requirements for a specific intended use are fulfilled." In other words, design validation is conformity with the user's needs rather than only specified requirements. In most cases, the Design-Builder cannot determine if the LA DOTD's "needs" have been fulfilled until the Project is complete and operational.

Design validation seeks to ensure that the final product conforms to the LA DOTD's needs. Design validation follows successful design verification. Validation may only be applicable for electronic, electrical, and/or mechanical components of a Project. Validation is normally performed under defined operating conditions. Validation is normally performed on the final product, but may be necessary in earlier stages prior to Project completion.

Multiple validations may be performed if there are different intended uses.

#### DB 113-2.4.8 Design Changes

After a design is complete and the Work is ready to be executed, is being executed, or is complete, all subsequent design changes and modifications shall be identified, documented, reviewed, and approved by authorized personnel before their implementation.

The Design-Builder shall establish and include in the Quality Plan procedures how design changes are initiated, reviewed, approved, implemented, and recorded in order to maintain configuration control. Changes may originate at the request of the LA DOTD, internal and external design organizations, and site or field personnel.

The persons authorized to approve design changes shall be identified in the procedures. The mechanism for changes in the design can be detailed as part of the procedure for the original Work or addressed in a specific design change procedure(s). It is important that any proposed changes should be reviewed and approved by the Responsible Engineer that produced the original Work. The degree and nature of control on design changes shall be at least equivalent to that under which the original Work was accomplished. Changes shall be responsive to the design input and shall be verified and approved. An administrative system shall be in place to ensure that approved changes are documented and provided to holders of the original material in a timely manner. Also, there shall be a documented process that ensures that superseded information is removed from use when the updated document or record is received.

A master list of currently effective documents shall be maintained to reflect design changes approved. A listing of the design changes shall be communicated to the construction site on a timely basis consistent with the progress of construction activities. Under no circumstances shall Work be performed without current knowledge of the approved design changes to be incorporated into the Work product.

#### DB 113-2.5 Document and Data Control

#### **DB 113-2.5.1** General

The Design-Builder shall establish and maintain documented procedures to control all documents and data that relate to the requirements of this DB Section 113-2.5 including, to the extent applicable, documents of external origin such as standards and the LA DOTD's plans.

The Design-Builder shall be responsible for the establishment and implementation of documented procedures for ensuring all documents essential to the quality of the delivered product or service are properly controlled. This shall include, but is not limited to, contracts, Plans, specifications, master drawing lists or equivalent documents, critical procedures and Work instructions, quality system manuals, Project quality plans, and data (e.g., computer data bases and computer files).

Procedures should recognize that there is a finite life to electronic storage media. Consideration should be made for those "documents" which only exist in the electronic media.

#### DB 113-2.5.2 Document and Data Approval and Issue

The Design-Builder shall be responsible to see that the documents and data are reviewed and approved for adequacy by authorized personnel prior to issue. A master list or equivalent document control procedure identifying the current revision status of documents shall be established and be readily available to preclude the use of invalid and/or obsolete documents.

The Design-Builder shall be responsible for establishing, documenting, maintaining, and implementing a procedure which clearly defines the process for document review, resolution of comments, and approval authority.

Quality management system documentation shall also be controlled to ensure its proper authorization and distribution.

No construction Work activities shall be accomplished using unreleased, unauthorized, or outdated design documents.

This control shall ensure the following:

- A) The pertinent issues of appropriate documents are available at all locations where operations essential to the effective functioning of the quality system are performed; and
- B) Invalid and/or obsolete documents are promptly removed from all points of issue or use or otherwise assured against unintended use in the following ways:
  - 1) Superseded, revised, and voided documents shall be removed from all Work areas and the employees whose Work is governed by those documents shall be informed of the changes to ensure compliance to the new or revised requirements;
  - 2) A master document list or equivalent shall be maintained to identify the status and current revision of all controlled documents. The master list or equivalent shall be controlled and be available to all holders of controlled documents; and
  - Any obsolete documents retained for legal and/or knowledge-preservation purposes are suitably identified. Superseded, revised, and voided documents can be maintained for legal and/or historic information. However, the documented procedure must describe the method of identifying and storing these documents in a manner that ensures they are not inadvertently used by an unknowing individual. There shall also be a record retention plan for the Design-Builder.

#### **DB 113-2.5.3 Document and Data Changes**

The Design-Builder shall identify and include in the Quality Plan the process for the initiation, review, and approval of all document changes prior to issuance of those changes.

Changes to documents and data shall be reviewed and approved by the same functions/organizations that performed the original review and approval unless specifically designated otherwise. If this is not possible then the designated approval authority shall have adequate background and experience upon which to base the decision. The designated functions/organizations shall have access to pertinent background information upon which to base their review and approval.

Where practical, the nature of the change shall be identified in the document or the appropriate attachments.

#### **DB 113-2.6** Procurement and Purchasing

#### **DB 113-2.6.1** General

The Design-Builder shall establish and maintain documented procedures to ensure that purchased services and products conform to specified requirements.

The Design-Builder shall be responsible for establishing, documenting, and maintaining procedures for the evaluation and selection of suppliers, vendors, and Subcontractors. The procedures shall detail the requirements for all important activities, such as, preparation of purchase orders; contracts for services; bid lists; and vendor quality requirements, including, preaward audits, in-process inspections, and product acceptance.

#### DB 113-2.6.2 Evaluation of Subcontractors, Suppliers, and Vendors

The Design-Builder shall perform the following functions:

- A) Evaluate and select Subcontractors on the basis of their ability to meet subcontract requirements, including the quality system and any specific QC requirements;
- B) Control the evaluation and selection of suppliers, vendors, and Subcontractors. Procedures, rather than just a statement of policy in the Quality Plan, shall be used;
- C) Describe the evaluation and selection process for suppliers, vendors, and Subcontractors of all tiers and describe the priority of quality in the evaluation and selection criteria in the Quality Plan;
- D) Define the type and extent of control exercised by the Design-Builder over Subcontractors. This shall be dependent upon the type of services or products; the impact of subcontracted Work on the quality of the final product; and, where applicable, on the quality audit reports and/or quality records of the previously demonstrated capability and performance of Subcontractors; and
- E) Establish and maintain quality records of acceptable Subcontractors (*see* DB Section 113-2.16). Records shall be maintained to document the selection, control exercised over, performance, delivery, and quality of all Subcontractors.

The methods the Design-Builder elects to use to control the delivery of the subcontracted service or product may include, but are not limited to the following:

- 1) Design Reviews;
- 2) Shop inspections;
- 3) Receiving inspections;
- 4) Witnessed inspection hold points;
- 5) Issuance of a certificate of compliance or analysis;
- 6) Testing and approval of a prototype or sample;

- 7) Provision and approval of a Quality Plan prior to contract award; and
- 8) Quality system audits.

The procedures shall detail how Subcontractors (including consultants) will be reported to the LA DOTD (DB Section 108-2.3.4).

#### DB 113-2.6.3 Procurement and Purchasing Data

Procurement and purchasing documents shall contain data clearly describing the service or product ordered, including where applicable:

- A) The type, class, grade, or other precise identification;
- B) The title or other positive identification and applicable issues of specifications; Plans; process requirements; inspection instructions; and other relevant technical data, including, requirements for approval or qualification of products, procedures, processes, Equipment, and personnel; and
- C) The title, number, and issue of the quality system standard to be applied.

The Design-Builder shall review and approve procurement/purchasing documents for adequacy of the specified requirements prior to release.

The documented procedure shall identify how and by whom procurement and purchasing documents are reviewed, how comments are resolved, and who in the organization has the authorization for final approval of the document.

#### DB 113-2.6.4 Verification of Purchased Service or Product

A) Design-Builder Verification at Subcontractor's Premises

Where the Design-Builder proposes to verify a purchased product or service at the Subcontractor's premises, the Design-Builder shall specify verification arrangements and the method of product release in the procurement/purchasing documents.

The procurement/purchasing document shall include any requirement for the organization performing verification at its Subcontractor's facilities. The method of verification and release of the product or service shall be specified in advance. This may also mean the purchase order or specifications carry specific instructions on how the process verification will be performed to assure the final product will meet all of the procurement/purchasing requirements.

B) The Louisiana Department of Transportation and Development Verification of Subcontracted Product or Service

Where specified in the Contract, the Design-Builder or the LA DOTD's representative shall be afforded the right to verify at the Subcontractor's premises

and the Design-Builder's premises that the subcontracted product or service conforms to specified requirements. Such verification shall not be used by the Design-Builder as evidence of effective control of quality by the Subcontractor.

When specified in the Contract Documents, the LA DOTD shall have the right of access to the Design-Builder and/or Subcontractor facility to inspect, audit, or otherwise verify the specified procurement/purchasing requirements are being fulfilled. The right of access may be extended to authorized personnel and contracted third parties. The Design-Builder is obligated to perform verification actions regardless of what the LA DOTD does. The LA DOTD's verification may not be substituted for the Design-Builder's actions.

Verification by the LA DOTD shall not absolve the Design-Builder of the responsibility to provide acceptable product or service nor shall it preclude subsequent rejection by the LA DOTD.

The Subcontractors shall be responsible for fulfilling all of the specified procurement requirements regardless if the LA DOTD, Design-Builder, or agent thereof performed any tests or inspections. The Design-Builder shall provide the LA DOTD an acceptable product or service regardless of the extent of the LA DOTD's verification. Even if the LA DOTD has performed verification actions at the Design-Builder's facilities, the product may still be rejected if it is not acceptable.

#### DB 113-2.7 Control of Louisiana Department of Transportation and Development-Supplied Items

The Design-Builder shall establish and maintain documented procedures for the control of verification, storage, and maintenance of any LA DOTD-supplied items provided for incorporation into the supplies or for related activities. Any such item that is lost, damaged, or is otherwise unsuitable for use shall be recorded and reported to the LA DOTD (*see* DB Section 113-2.16).

One of the most significant products provided to the Design-Builder by the LA DOTD is design information in the form of Plans and specifications as well as proprietary information, and these items shall be protected with the same vigilance as any hardware items supplied. Any apparent deficiency or ambiguity shall be identified to the LA DOTD for its necessary action.

The technical characterizations of the site, such as, the boring log or soil report data supplied by the LA DOTD for consideration in designing the structural system for the product are examples of the LA DOTD-supplied products for the structural consultant.

When such items are encountered documented procedures shall exist which detail the receipt/acceptance, storage, and maintenance (preservation) of these items.

When items are considered inadequate for the task required documented procedures shall detail the process used to report such deficiencies to the LA DOTD.

#### DB 113-2.8 Product Identification and Traceability

Where appropriate, the Design-Builder shall establish and maintain documented procedures for identifying the product by suitable means from receipt and during all stages of production, delivery, and installation.

This means that the Design-Builder shall establish and maintain documented procedures whereby items of Work for which records are to be kept shall be identifiable. Examples of this on a construction site include the numbering of concrete pours in a structure or the establishment of a grid matrix for identifying columns.

The Design-Builder shall include the document title, the unique number, the LA DOTD's name, the Design-Builder's name, the preparer's name, and the date and revision number on all Project deliverables.

The filing and retrieval of operating manuals, certificates of compliance and/or analysis, heat numbers, inspection status, and nonconforming product shall be traceable to the items. Records shall be kept that identify the installed location of the Equipment.

Where and to the extent that traceability is a specified requirement, the Design-Builder shall establish and maintain documented procedures for unique identification of individual product or batches. This identification shall be recorded (*see* DB Section 113-2.5).

The intent of this DB Section 113-2.8 is to ensure the Design-Builder can effectively identify the root cause of a problem and implement effective corrective and preventive actions to resolve and prevent future occurrences of the problem.

#### DB 113-2.9 Process Control

The Design-Builder shall plan and control the Work and prepare a documented process plan defining how Work is to be carried out. Documentation may be in the form of a narrative, flow chart, or control points.

The Design-Builder shall identify and plan the production, installation, and servicing processes which directly affect quality and shall ensure that these processes are carried out under controlled conditions. Controlled conditions shall include the following:

A) Documentation of procedures defining the manner of production, installation, and servicing where the absence of such procedures could adversely affect quality. This requirement deals with the planning and control of all Work processes other than design control processes that are critical to the adequacy of the delivered Project;

- B) Establishment and documentation of the method(s) for scheduling, monitoring, and reporting on the status of each significant aspect of the design or other Project tasks. The methods shall be consistent with the size and complexity of the effort. Such schedules shall identify required inputs from others and submittals to the LA DOTD and to relevant government authorities;
- C) An assessment by the Design-Builder of this requirement. The key phrase of this requirement is "where the absence of such procedures could adversely affect quality";
- D) Use of suitable production, installation, and servicing Equipment and a suitable working environment;
- E) Compliance with reference standards/codes, quality plans, and/or documented procedures. Referenced standards shall be available to the people at the location where the Work is to be performed to ensure compliance to the specified requirements;
- F) Monitoring and control of suitable process parameters and product characteristics;
- G) The approval of processes and Equipment, as appropriate. Procedures shall identify who has the responsibility, authority, and expertise for the approval of various processes to ensure their adequacy;
- H) Criteria for workmanship which shall be stipulated in the clearest practical manner (e.g., written standards, representatives samples, or illustrations); and
- I) Suitable maintenance of Equipment to ensure continuing process capability.

#### **DB 113-2.10** Inspection and Testing

#### **DB 113-2.10.1 General**

The Design-Builder shall establish and maintain documented procedures for inspection and testing activities in order to verify that the specified requirements for the Project are met. The required inspection and testing and the records to be established shall be detailed in the Quality Plan or documented procedures, and shall be consistent with DB Section 112 and the CQAP.

This section shall address inspection/testing methodology, methods of control, documentation, acceptance, and distribution of results.

Written procedures are required. In general, QC inspections shall be performed to written criteria with specified levels of acceptability based on clearly defined accept/reject criteria. Reports shall be signed and dated by QC inspection personnel and results clearly indicated.

The Design-Builder shall establish, document, and maintain procedures for inspection and testing activities.

Quality Control inspection and testing shall be performed in accordance with written procedures developed by the Design-Builder or the proper issue of test procedures issued by industry, government, and/or code bodies available to test personnel.

Verification of compliance with specifications and/or requirements by means of inspection and testing is required at the following times:

- A) On receipt of Materials;
- B) At intermediate stages; and
- C) When Work is completed.

The criteria for compliance are defined in the Contract, as are appropriate sampling and testing requirements.

Checkpoints and hold points (Work that must be inspected and approved by the assigned QC inspector before Work can proceed) shall be clearly established and identified on the Project execution schedule or other suitable means. Quality Control inspection procedures, logistics, and reporting of results shall be clearly defined, developed, and implemented.

#### **DB 113-2.10.2 Incoming Product Inspection and Testing**

The Design-Builder shall ensure that incoming product is not used or processed (except in the circumstances described in DB Section 113-2.10.3) until it has been inspected or otherwise verified as conforming to specified requirements. Verification of the specified requirements shall be in accordance with the Quality Plan and/or documented procedures.

The Quality Plan shall include incoming product inspection that shall include, but not be limited to, the following:

- A) Documentation review;
- B) Physical inspection of Materials and/or Equipment;
- C) Identification of items as per the purchase order and shipping list, tag number, or marking;
- D) Verification of quantity and size;
- E) Dimensional checks, when applicable;
- F) Verification of protective coatings, if applicable; and
- G) Examination of item(s) for condition and shipping damage.

The Design-Builder shall maintain an adequate checking and approving procedure to ensure that all its Work, including, the monitoring, testing, and approving of such Work at the head office and on-site, meets the LA DOTD's requirements and the Contract.

In determining the amount and nature of receiving inspection, the Design-Builder shall consider the amount of control exercised at the Subcontractor's premises and the recorded evidence of conformance provided.

#### **DB 113-2.10.3 In-Process Inspection and Testing**

The Design-Builder shall provide the following functions:

- A) Inspect and test the product as required by the Quality Plan, CQMP and/or documented procedures; and
- B) Hold the product until the required inspection and tests have been completed or necessary reports have been received and verified.

#### **DB 113-2.10.4 Final Inspection and Testing**

The Design-Builder shall jointly conduct all final inspection and testing with the LA DOTD in accordance with the Contract requirements and the Quality Plan, CQAP and/or documented procedures to complete the evidence of conformance of the finished Project to the specified requirements.

The Design-Builder shall have documented procedures to ensure that the final observation and testing where applicable have been completed.

Records of final inspection and tests are required to verify compliance to specified requirements has been achieved (*see* DB Section 113-2.16).

The Quality Plan, CQAP and/or documented procedures for final inspection and testing shall require that all specified inspections and tests, including those specified either on receipt of product or in-process, have been carried out and that the results meet specified requirements.

#### **DB 113-2.10.5 Inspection and Test Records**

The Design-Builder shall establish and maintain records which provide evidence that the product has been inspected and/or tested. These records shall show clearly whether the product has passed or failed the inspections and/or tests according to defined acceptance criteria. Where the product fails to pass any inspection and/or test, the procedures for control of nonconforming product shall apply (*see* DB Section 113-2.13).

Inspection and test records for inspections and tests performed by the Design-Builder, the LA DOTD, and/or a third party shall show whether the product has passed or failed according to defined acceptance criteria. A product that fails inspection becomes a nonconforming product. Also, the records shall identify the inspection authority responsible.

#### DB 113-2.11 Control of Inspection, Measuring, and Test Equipment

#### **DB 113-2.11.1 General**

The Design-Builder shall establish and maintain documented procedures consistent with the CQAP to control, calibrate, and maintain inspection, measuring, and test Equipment (including test software) used by the Design-Builder to demonstrate the conformance of product to the specified requirements. Inspection, measuring, and test Equipment shall be used in a manner which ensures that the measurement uncertainty is known and is consistent with the required measurement capability.

Where test software or comparative references, such as test hardware, are used as suitable forms of inspection they shall be checked to prove that they are capable of verifying the acceptability of product prior to release for use during production, installation, or servicing and shall be rechecked at prescribed intervals. The Design-Builder shall establish the extent and frequency of such checks and shall maintain records as evidence of control (*see* DB Section 113-2.16).

Where the availability of technical data pertaining to the measuring Equipment is a specified requirement such data shall be made available when required by the LA DOTD for verification that the measuring Equipment is functionally adequate.

Effective test procedures shall contain comprehensive listings of required Equipment, tools, and apparatus to successfully and conclusively perform the test. Matters of "repeatability" and "reproduceability" shall also be addressed, together with precision of measured results and calibration thresholds of measuring devices.

Comprehensive operations, maintenance, setup, and dimensional arrangements for the measuring, testing devices, and Equipment shall also be included in order to allow for their practical layout and installation at the measuring location. The Design-Builder shall establish, document, and maintain procedures for the control of inspection, measuring, and test equipment. It shall be the Design-Builder's responsibility through its Quality Manager to assess the Subcontractors (*see* DB Section 113-2.6.2) to ensure the required procedures exist and are implemented.

The Design-Builder shall be responsible for ensuring applicable requirements of this DB Section 113 are addressed.

The Quality Plan shall address the following:

- A) Definition of the responsibility and authority for the inspection, measuring, and test Equipment;
- B) Procedures for selecting measurements, determining accuracy and precision required, and obtaining Equipment which meets those requirements;
- C) Disposition of nonconforming Equipment;
- D) Procedures for identification, maintenance, and storage of measuring Equipment;

- E) Record keeping;
- F) Calibration frequency;
- G) Calibration status including indicators;
- H) Disposition of items checked with Equipment found to be out of calibration; and
- I) Traceability of primary and secondary calibration standards.

#### **DB 113-2.11.2 Control Procedure**

The Design-Builder shall provide the following function:

- A) Determine the measurements to be made and the accuracy required, and select the appropriate inspection, measuring, and test Equipment that is capable of the necessary accuracy and precision;
- B) Identify all inspection, measuring, and test Equipment that can affect product quality and calibrate and adjust them at prescribed intervals or prior to use against certified Equipment having a known valid relationship to internationally or nationally recognized standards. Where no such standards exist, the Design-Builder shall document the basis used for calibration;
- C) Develop a master calibration listing indicating the inspection and test Equipment that is used. The log shall include at a minimum the identification number, item description, and required frequency of calibration and accuracy requirements. It is not intended that calibration is required for non precision tools and instruments, such as, measuring tapes, concrete slump cones, rulers, and weld radius gauges;
- D) Define the process employed for the calibration of inspection, measuring, and test Equipment, including, details of equipment type, unique identification, location, frequency of checks, check method, acceptance criteria, and the action to be taken when results are unsatisfactory;
- E) Identify inspection, measuring, and test Equipment with a suitable indicator or approved identification record to show the calibration status;
- F) Maintain calibration records for inspection, measuring, and test Equipment (*see* DB Section 113-2.16);
- G) Assess and document the validity of previous inspection and test results when inspection, measuring, or test Equipment is found to be out of calibration;
- H) Ensure that the environmental conditions are suitable for the calibrations, inspections, measurements, and tests being carried out;
- I) Ensure that the handling, preservation, and storage of inspection, measuring, and test Equipment is such that the accuracy and fitness for use are maintained; and
- J) Safeguard inspection, measuring, and test facilities, including both test hardware and test software, from adjustments which would invalidate the calibration setting.

#### **DB 113-2.12** Inspection and Test Status

The inspection and test status of product shall be identified by suitable means which indicate the conformance or nonconformance of product with regard to the inspection and test performed. The identification of inspection and test status shall be maintained as defined in the Quality Plan and/or documented procedures throughout production, installation, and servicing of the product to ensure that only product that has passed the required inspections and tests is dispatched, used, or installed.

The Design-Builder shall establish, document, implement, and maintain an effective system for identifying and implementing the inspection and test status of Project products and services. The system shall utilize a method to identify conforming, nonconforming, indeterminate, downgraded, scrap, and rejected Material.

Lack of nonconformance identification shall not be an indication of acceptance.

#### **DB 113-2.13 Control of Nonconforming Product**

#### **DB 113-2.13.1 General**

The Design-Builder shall establish and maintain documented procedures to ensure that product that does not conform to specified requirements is prevented from unintended use or installation. This control shall provide for identification, documentation, evaluation, segregation (when practical), and disposition of nonconforming product and for notification to the functions concerned.

There shall be documented procedures to assess nonconformance in the Design-Builder's Work and in the work provided by others, including the LA DOTD. The procedures shall safeguard against use of inaccurate or otherwise inappropriate information or data.

The procedures shall identify the individual(s) responsible for verifying the nonconformance, documenting it, processing the documentation in accordance with the procedures, and determining the effective corrective action/preventive action (*see* DB Section 113-2.14) to resolve the nonconformance.

Procedures shall also cover nonconformances which arise during construction. The procedures shall address the situation where it is discovered that Work does not conform to the requirements after the Work item has previously been subjected to the established checking and approval process. The procedures shall also address Work that is discovered or suspected to contain errors or omissions after delivery to the LA DOTD.

Work shall be immediately brought under control to limit the impact it could have on associated Work where it may have been used as input. Procedures shall include methods to inform those to whom the nonconforming Material had been provided as valid information and to retrieve and isolate from use known copies of the Material until a determination can be made about how to proceed. Nonconformances might be manifested as incorrect plans, errors in calculation

(numerical or procedural), survey data that might be based on an incorrect benchmark or route, or even a correct design based on superseded specifications.

#### DB 113-2.13.2 Review and Disposition of Nonconforming Product

The Design-Builder shall define the responsibility for review and authority for the disposition of nonconforming product.

A nonconformance shall be defined as any condition in Equipment, Materials, or processes which does not comply with required Plans, specifications, codes, standards, documentation, records, procedures, or Contract requirements which cause the acceptability of Equipment, Materials, or processes to be unacceptable or indeterminate.

Nonconforming product shall be reviewed in accordance with documented procedures. The review may result in the following:

- A) Rework to meet the specified requirements;
- B) Acceptance with or without repair by consent of the Louisiana Department of Transportation and Development;
- C) Regard for alternative applications; or
- D) Rejection or scrapping.

The procedures shall also address the disposition of nonconforming items and the steps necessary to verify that the nonconformances have been adequately addressed and that the item then be characterized as conforming.

Where required by the Contract, the proposed use or repair of product which does not conform to specified requirements shall be reported for consent by the LA DOTD. The description of the nonconformity that has been accepted and repairs shall be recorded to denote the actual condition (see DB Section 113-2.16).

The Design-Builder shall keep and maintain records of nonconforming findings (*see* DB Section 113-2.16). Also, each nonconformance record shall contain all deliberations, retesting, resolution activities, findings, and decisions.

Repaired and/or reworked product shall be re-inspected in accordance with the Quality Plan and/or documented procedures.

Repair shall require the involvement of the LA DOTD, the Designer, and/or an authorized third party to review the condition and determine that although it does not meet the specified requirements, the overall impact is such that the resulting condition is acceptable.

#### **DB 113-2.14** Corrective and Preventive Action

#### **DB 113-2.14.1 General**

The Design-Builder shall establish and maintain documented procedures for implementing corrective and preventive action.

This DB Section 113-2.14 encompasses two aspects of dealing with nonconformities. The first is implementation and effectiveness of previously implemented corrective actions.

The second is preventive action, which plays a major role in this requirement. Most procedures addressing corrective action need to include preventive action. The investigation of nonconformances needs to look into three possible causes. They are the product, the process, and the quality system.

These nonconformances may be identified by either internal or external audits or during regular inspections or Design Reviews. The appropriate authority to implement, verify, and review the effectiveness of both preventive and corrective actions shall be identified. Written procedures shall be prepared and implemented to determine the root causes of nonconformances and to revise existing procedures and Work instructions or to establish new ones to prevent the identified situations that cause or allow nonconformances to develop.

Any corrective or preventive action taken to eliminate the causes of actual or potential nonconformities shall be to a degree appropriate to the magnitude of problems and commensurate with the risks encountered.

The Design-Builder shall implement and record any changes to the documented procedures resulting from corrective and preventive action.

#### DB 113-2.14.2 Corrective Action

The Design-Builder shall maintain and document a procedure for dealing with complaints ensuring the recording, investigating, and determining of the appropriate corrective action, if any, that shall be taken.

The procedures for corrective action shall include the following:

- A) The effective handling of complaints and reports of product nonconformities;
- B) Investigation of the cause of nonconformities relating to the product, process, and quality system and recording the results of the investigation (*see* DB Section 113-2.16):
- C) Determination of the corrective action needed to eliminate the cause of nonconformities:

- D) Application of controls to ensure that corrective action is taken and that it is effective; and
- E) The tracking of complaints and identified nonconformance and the actions taken to resolve them as an indicator of the effectiveness of the quality system.

Determination and implementation of an effective corrective action requires knowing the root cause of the problem and planning the most effective method of resolving the problem.

Follow-up action shall investigate to see if the corrective action resolved the identified problem and also to ensure the corrective action did not have an undesirable effect on another element of the quality system.

#### DB 113-2.14.3 Preventive Action

The Design-Builder shall establish, document, and maintain procedures for implementing preventive actions.

The procedures for preventive action shall include the following:

- A) The use of appropriate sources of information, such as processes and Work operations, which affect product quality, concessions, audit results, quality records, service reports, and the complaints to detect, analyze, and eliminate potential causes of nonconformities;
- B) Determination of the steps needed to deal with any problems requiring preventive action;
- C) Initiation of preventive action and application of controls to ensure that it is effective; and
- D) Confirmation that relevant information on actions taken is submitted for management review (*see* DB Section 113-2.1.3).

#### DB 113-2.15 Handling, Storage, Packaging, Preservation, and Delivery

#### **DB 113-2.15.1 General**

The Design-Builder shall establish and maintain documented procedures for handling, storage, packaging, preservation, and delivery of product.

The procedures which shall be developed apply to all parties involved on a Project beginning with the Design-Builder writing the specifications all the way through to the personnel responsible for the start up and turnover of the facility to the LA DOTD. The specific application of the requirements is determined by the function performed: Design-Builder, manufacturer, distributor, vendor, warehousing, Equipment operator, and installer.

The engineer writing the specifications shall be responsible for identifying any special handling, storage, packaging, preservation, and delivery requirements and assuring the requirements are identified in the appropriate Project documents. Procurement shall be responsible for assuring the vendor, distributor, and/or Subcontractors are aware of the requirements and are also aware of their responsibilities to identify all requirements to their Subcontractors.

Procedures shall be developed and implemented for designating which items require special handling, storage, or maintenance. Development of the handling, storage, packaging, preservation, and delivery procedures and Work instructions are affected by the other elements of this DB Section 113 and therefore should be reviewed for applicability and requirement inclusion.

#### **DB 113-2.15.2 Handling**

The Design-Builder shall provide methods of handling products that prevent damage or deterioration.

Handling is any physical or electronic movement. Project Materials are usually handled numerous times from producer to installation and start up. Procedures appropriate to the circumstances shall be developed and implemented to assure handling is done in a manner that prevents damage or deterioration of the material/equipment. There shall be assurances that handling requirements are documented and understood.

The procedures shall cover special handling by people and/or machines.

Special handling clothing and precautions shall be identified for all hazardous materials with assurances that only qualified and trained personnel handle the hazardous material. The handling procedures shall include instructions for decontamination and notification of authorities and responsible parties in the event of an accident.

#### **DB 113-2.15.3 Storage**

The Design-Builder shall use designated storage areas or stock rooms to prevent damage or deterioration of product pending use or delivery. Appropriate methods for authorizing receipt to and dispatch from such areas shall be stipulated.

In order to detect deterioration the condition of product in stock shall be assessed at appropriate intervals.

Items requiring protection shall be identified and protected as necessary to prevent loss, damage, deterioration, or loss of identification.

Special storage requirements shall be clearly defined for Materials and Equipment which are received on the Project, including, plans, records, and operating manuals. A master list shall be maintained indicating applicable purchase orders, including, quantity, product identification,

documentation and records required, receiving inspection requirements, and items requiring special storage or maintenance.

Materials shall be segregated to prevent cross contamination or environmental contamination.

Material with limited shelf life shall be identified and procedures developed and implemented to identify means of assuring usage of Material prior to its expiration date. The procedures shall also identify the disposal of Materials that may be toxic or hazardous or might otherwise have an adverse effect on the environment or on unsuspecting humans.

#### **DB 113-2.15.4 Packaging**

The Design-Builder shall control packing, packaging, and marking processes (including materials used) to the extent necessary to ensure conformance to specified requirements.

Engineering or procurement documents shall specify applicable packaging requirements to ensure no damage, contamination, or deterioration occurs in the course of packaging and transporting the Material and Equipment. Procedures/Work instructions shall clearly define all special packing and packaging and marking process requirements (i.e., export crating, moisture barrier, regulatory requirements, climate control, identification, and all Contract requirements).

Labeling of hazardous materials, special handling instructions, and notification of authorities and the Design-Builder shall be clearly and plainly identified on the packaging.

#### **DB 113-2.15.5 Preservation**

The Design-Builder shall apply appropriate methods for preservation and segregation of product when the product is under the Design-Builder's control.

Procedures shall include special unpacking instructions, controlled conditions necessary to prevent or deter deterioration of Materials or Equipment, prevention of corrosion and/or contamination, and required servicing.

#### **DB 113-2.15.6 Delivery**

The Design-Builder shall arrange for the protection of the quality of product after final inspection and testing. Where contractually specified, this protection shall be extended to include delivery to the destination.

When delivery of Equipment and/or Materials to the job site is the responsibility of the Design-Builder, it shall develop procedures or reference appropriate standards to protect the items during delivery.

#### **DB 113-2.16** Control of Quality Records

The Design-Builder shall establish and maintain documented procedures for identification, collection, indexing, access, filing, storage, maintenance, and disposition of quality records.

Quality records shall be maintained to demonstrate conformance to specified requirements and the effective operation of the quality system. Pertinent quality records from the Subcontractor shall be an element of these data.

Records shall be kept of documents which serve as evidence that quality is achieved in Work on the Project. Records shall be adequately identified, filed, and stored. Retention periods and the storage medium of such records shall be established in accordance with Contract requirements.

All quality records shall be legible and shall be stored and retained in such a way that they are readily retrievable in facilities that provide a suitable environment to prevent damage or deterioration and to prevent loss. Quality records shall be made available for evaluation by the LA DOTD as per Contract requirements.

The Design-Builder shall develop and implement procedures to store, retrieve, and dispose of the documents required by the quality management system, including, but not limited to, correspondence, certifications, design calculations, Plans, reports of Design Reviews, and audit reports. In storage, whether active Project files or long term archives, documents that are designated as records shall be originals or reproducible copies and shall be legible, accurate, identified, and indexed so they can be associated with specific Projects. Documents shall be retrievable in a timely manner. Storage criteria shall be set to specify allowable storage media and ensure physical protection from damage or loss, which could involve duplicate storage facilities for some types of records.

Management shall identify records necessary to provide objective evidence of Contract review, procedure compliance, Design Review (when applicable), training, and completion and acceptance of inspection and testing or to provide traceability of Equipment or items requiring documentation.

A list of Project-required records shall be developed, retained, and/or turned over to the LA DOTD prior to completing the Work.

#### **DB 113-2.17 Internal Quality Audits**

The Design-Builder shall establish and maintain documented procedures for planning and implementing internal quality audits to verify whether quality activities and related results comply with planned arrangements and to determine the effectiveness of the quality system.

Internal quality audits shall be conducted in accordance with sound auditing principles. The frequency of the audits shall be appropriate to the importance and complexity of a Project or corporate operation but shall at least be on a quarterly basis. Audits shall be initiated early enough

in the life of a Project to assure effective QC during all phases. The audits shall include Project management as well as technical Work activities.

Internal quality audits shall be carried out by personnel independent of those having direct responsibility for the activity being audited.

The internal quality audit program shall provide verification that the quality system is operating and being implemented as planned. Audits should be conducted on a planned and scheduled basis consistent with the importance of the activities being performed.

The results of the audits shall be recorded (*see* DB Section 113-2.16) and brought to the attention of the personnel having responsibility in the area audited. The management personnel responsible for the area shall take timely corrective action on deficiencies found during the audit.

Follow-up audit activities shall verify and record the implementation and effectiveness of the corrective action taken (*see* DB Section 113-2.16).

The results of internal quality audits shall be reviewed in management review meetings. In accomplishing management review the results of internal audits and their attendant corrective action status shall be reviewed for adequacy and effectiveness.

Auditor qualifications shall be established and documented by the Design-Builder. Staff assigned auditing tasks shall be qualified accordingly with qualification records maintained as quality records. Auditing need not be a full time assignment but staff assigned auditing tasks shall have no direct responsibilities for the function or Work they audit.

Audits shall be carefully planned and executed to avoid or minimize disruption of the audited activity. Results shall be provided promptly to personnel responsible for the audited activity and their management. Corrective action shall be developed to identify the root causes and to institute measures to prevent the types of deficiencies identified in the audit. Corrective actions shall be monitored through review of documents, surveillance, or follow-up audits. These actions should be conducted in a timely manner to determine the effectiveness of corrective action that is implemented. Records of corrective actions should be kept together with the respective audit records.

Records of internal audits shall be maintained by the Design-Builder.

#### **DB 113-2.18** Training

The Design-Builder shall establish and maintain documented procedures for identifying training needs and provide for the training of all personnel performing activities affecting quality. Personnel performing specific assigned tasks shall be qualified on the basis of appropriate education, training, and/or experience, as required. Appropriate records of training shall be maintained (*see* DB Section 113-2.16).

The Design-Builder shall establish documented procedures and records to ensure that the skills and professional judgment of its personnel are developed appropriately for their intended roles through training and/or the recorded accumulation of experience, with systematic reviews of their competence at determined levels, and before any deployment of new roles.

Training shall focus on improving competency and skill for those performing activities that materially impact quality.

Procedures established shall include the following:

- A) Position descriptions defining the requirements of the various positions required in conducting activities affecting quality;
- B) Personnel records documenting each person's experience and current education and training accomplished, both formal and informal, relative to current or projected position assignments;
- C) Documented evaluation of that experience and training, including a determination of what training is required to become fully qualified for the activities to which the person is intended to be assigned;
- D) A documented plan to accomplish the training deficiency;
- E) Records documenting accomplishment of that training; and
- F) Education, experience, and licensure used as a basis for qualifications of individuals, which should be verified.

All qualification and training records are quality records and shall be maintained accordingly (DB Section 113-2.16).

Project personnel shall be trained in all the special Project procedures applicable to their Work.

Craft journeymen with special skills need not be trained but their competency shall be verified and a record maintained of the verification.

#### **DB 113-2.19 Servicing**

Where servicing is a specified requirement, the Design-Builder shall establish and maintain documented procedures for performing, verifying, and reporting that the servicing meets the specified requirements.

The requirement of this DB Section 113-2.19 is applicable only where it is specified in a Contract.

Should such a requirement exist the Design-Builder shall document procedures which detail the methodologies to be used while performing the service, how compliance to these operations and the LA DOTD's requirements are verified, and the agreed upon method of reporting compliance of service operations to Contract requirements.

With respect to the design perspective this requirement deals with the service rendered to the LA DOTD during the defects liability period, if any.

#### **DB 113-2.20 Statistical Techniques**

#### DB 113-2.20.1Identification of Need

The Design-Builder shall identify the need for statistical techniques required for establishing, controlling, and verifying process capability and product characteristics consistent with the CQAP.

The Design-Builder shall review its operations for activities which may benefit from the use of statistical techniques as a means of establishing a level of control, the maintenance of an existing level of performance, and the verification of performance. The needs assessment could include determining an activity impact on cost, time management/utilization, and quality of deliverables. It could also identify areas where the application of statistics would provide an indication of variation, activities efficiencies, and deviation control.

#### **DB 113-2.20.2Procedures**

The Design-Builder shall establish and maintain documented procedures to implement and control the application of the statistical techniques identified pursuant to DB Section 113-2.20.1.

Should the need for statistical programs be established the Design-Builder shall document procedures detailing the methods to be applied.

### STATE OF LOUISIANA

### I-10 & I-12 COLLEGE DR FLYOVER RAMP DESIGN-BUILD PROJECT

EAST BATON ROUGE PARISH

STATE PROJECT NO. H.013897 FEDERAL PROJECT NO. H013897

### **REQUEST FOR PROPOSALS**

February 11, 2020 CONFORMED COPY

**CONTRACT DOCUMENTS** 

**DB SECTION 114 – FEDERAL REQUIREMENTS** 







#### **DB SECTION 114**

#### FEDERAL REQUIREMENTS

#### DB 114-1 REQUIREMENTS FOR FEDERAL AID PARTICIPATION PROJECTS

The Design-Builder shall comply and require its Subcontractors to comply with all federal requirements applicable to transportation projects that receive federal credit or funds, including those set forth in DB Appendix 114A – Federal Requirements Appendix. In the event of any conflict between any applicable federal requirements and the other requirements of the Contract Documents, the federal requirements shall prevail, take precedence, and be in force over and against any such conflicting provisions.

## DB 114-2 DISADVANTAGED BUSINESS ENTERPRISE PARTICIPATION IN FEDERAL-AID CONSTRUCTION CONTRACTS

This project is a Disadvantaged Business Enterprise (DBE) goal project. In accordance with the Required Contract Provisions for DBE Participation in Federal Aid Design-Build Contracts contained in Appendix 114A, the DBE goal for approved subcontracting work on this Project is 7% of the total Lump Sum Contract Price. The Design-Builder shall submit LA\_DOTD Form OMF-1A (DB) (Request to Sublet) and have it approved by the LA DOTD before any subcontract work is done on the Project. Only those businesses certified by the LA DOTD as DBEs may be utilized in fulfillment of the DBE goal requirement. Such businesses are those certified by the Louisiana Unified Certification Program on the basis of ownership and control by persons found to be socially and economically disadvantaged in accordance with Section 8(a) of the Small Business Act, as amended, and Title 49, Code of Federal Regulations, Part 26 (49 CFR 26).

#### DB 114-3 NON-DISCRIMINATION; EQUAL OPPORTUNITY

The Design-Builder shall not, and shall cause the Subcontractors to not, discriminate on the basis of race, color, national origin, or sex in the performance of the Work under the Contract Documents. The Design-Builder shall carry out, and shall cause the Subcontractors to carry out, applicable requirements of 49 CFR Part 26. Failure by the Design-Builder to carry out these requirements is a material breach of this Contract, which may result in the termination of this Contract or such other remedy as LA DOTD deems appropriate (subject to the Design-Builder's rights to notice and opportunity to cure set forth in this Contract).

The Design-Builder shall include this DB Section 114-3 in every subcontract (including purchase orders and in every subcontract of any Affiliate for the Work), and shall require that they be included in all subcontracts at lower tiers, so that such provisions will be binding upon each Subcontractor.

The Design-Builder confirms for itself and all Subcontractors that Design-Builder and each Subcontractor has an equal employment opportunity policy ensuring Equal Employment Opportunity (EEO) without regard to race, color, national origin, sex, age, religion, or handicap, and that Design-Builder and each Subcontractor maintains no employee facilities segregated on the basis of race, color, religion, or national origin. The Design-Builder shall comply with all applicable laws relating to EEO and nondiscrimination and shall require its Subcontractors to comply with such provisions, including those set forth in the Required Contract Provisions for Federal-Aid Construction Contracts and the LA DOTD's Supplemental Specifications for Female and Minority Participation in construction which are both included in Appendix 114A.

#### DB 114-4 PREVAILING WAGES

The Design-Builder shall pay or cause to be paid to all applicable workers employed by it or its Subcontractors to perform the Work not less than the prevailing rates of wages, as provided in the statutes and regulations applicable to public work contracts, including the Davis-Bacon Act, and as provided in Appendix 114A. The Design-Builder shall comply and cause its Subcontractors to comply with all laws pertaining to prevailing wages.

It is the Design-Builder's sole responsibility to determine the wage rates required to be paid. In the event rates of wages and benefits change while this Contract is in effect, the Design-Builder shall bear the cost of such changes and shall have no claim against the LA DOTD on account of such changes. Without limiting the foregoing, no claim will be allowed which is based upon the Design-Builder's lack of knowledge or a misunderstanding of any such requirements or the Design-Builder's failure to include in the Lump Sum Contract Price adequate increases in such wages over the duration of this Contract.

The Design-Builder shall comply and cause its Subcontractors to comply with all laws regarding notice and posting of intent to pay prevailing wages, of prevailing wage requirements, and of prevailing wage rates.

#### DB 114-5 BUY AMERICA PROVISIONS

Pursuant to the "Buy America Provisions" of the Surface Transportation Assistance Act (STAA) of 1982 as promulgated by current FHWA regulation 23 CFR 635.410 and the Intermodal Surface Transportation Efficiency Act of 1991 (ISTEA) amendment to (STAA), all steel and iron materials permanently installed on this project shall be manufactured, including application of a coating, in the United States, unless a waiver of these provisions is granted. Coating includes all processes which protect or enhance the value of the material to which the coating is applied. The request for waiver must be presented in writing to the LA DOTD by the Design-Builder. Such waiver may be granted if it is determined that:

A) The application of Buy America Provisions would be inconsistent with the public interest or

B) Such materials are not produced in the United States in sufficient and reasonably available quantities and of a satisfactory quality.

Minimal use of foreign steel and iron materials will be allowed without waiver provided the cost of these materials does not exceed 0.1 percent of the Lump Sum Contract Price or \$2,500, whichever is greater; however, the Design-Builder shall make written request to the LA DOTD's Construction Engineering Administrator for permission to use such foreign materials and shall furnish a listing of the materials, their monetary value, and their origin and place of production.

The burden of proof for the origin and place of production and any request for waiver is the responsibility of the Design-Builder.

Prior to the use of steel and iron materials in the project, the Design-Builder shall furnish Mill Test Reports to the LA DOTD's Project Manager for such steel and iron materials, accompanied by a certification stating that the Mill Test Reports represent the steel and iron materials to be furnished and that such materials were produced and fabricated in the United States.

Pig iron and processed, pelletized, and reduced iron ore are exempt from the Buy America Provisions.

#### DB 114-6 PARTICIPATION IN JOB TRAINING

If the Design-Builder desires to participate in job training, as provided by the LA DOTD's Supplemental Specifications for On-the-Job Training which is included in Appendix 114A, the Design-Builder shall submit a written request to the Department's Project Manager with a copy to the Compliance Program Section.

According to the design formula, the number of potential trainees has been established as one. For the purposes of reimbursement, this number of trainees has been translated into an estimated one thousand trainee hours. The pay item for Trainee Reimbursement will be established in the Contract in accordance with the Supplemental Specifications for On-The-Job Training in Appendix 114A and the above hours.

Should the design formula not indicate that the Contract could support training, the Design-Builder may still train upon the approval of the LA DOTD.

#### DB 114-7 FEDERAL-AID PARTICIPATION

When the United States government participates in the cost of the Work covered by the Contract, the Work shall be under the supervision of the State through the LA DOTD, but subject to inspection and approval of the proper official of the United States government, in accordance with applicable federal statutes, and rules and regulations pursuant thereto. Such inspection shall not make the federal government a party to the Contract and will not interfere with the rights of either party thereunder.

### STATE OF LOUISIANA

### I-10 & I-12 COLLEGE DR FLYOVER RAMP DESIGN-BUILD PROJECT

EAST BATON ROUGE PARISH

STATE PROJECT NO. H.013897 FEDERAL PROJECT NO. H013897

### **REQUEST FOR PROPOSALS**

February 11, 2020 CONFORMED COPY

**CONTRACT DOCUMENTS** 

### APPENDIX 114A FEDERAL REQUIREMENTS APPENDIX







### DB SECTION 114 APPENDIX 114A

# FEDERAL REQUIREMENTS APPENDIX TABLE OF CONTENTS

- Attachment A Louisiana Department of Transportation and Development Required Contract Provisions for Federal-Aid Construction Contracts
- Attachment B Disadvantaged Business Enterprise in Federal-Aid Construction for Design-Build Contracts
- Attachment C Supplemental Specifications for Specific Equal Employment Opportunity Responsibilities
- Attachment D Supplemental Specifications for Female and Minority Participation in Construction
- Attachment E Wage Determination
- Attachment F Supplemental Specifications for On-the-Job-Training

#### **ATTACHMENT A**

# LOUISIANA DEPARTMENT OF TRANSPORTATION AND DEVELOPMENT

#### REQUIRED PROVISIONS FOR FEDERAL-AID CONSTRUCTION PROJECTS

GENERAL. — The Work herein proposed will be financed in whole or in part with federal funds, and therefore all of the statutes, rules, and regulations promulgated by the federal government and applicable to work financed in whole or in part with federal funds will apply to such Work. The "Required Contract Provisions, Federal-Aid Construction Contracts, Form FHWA 1273," are included in this Attachment A – Louisiana Department of Transportation and Development Required Provisions for Federal-Aid Construction Projects." When utilized in the "Required Contract Provisions, Federal-Aid Construction Contracts, Form FHWA 1273," the following terms will have the following meanings:

- A) "SHA contracting officer," "SHA resident engineer," or "authorized representative of the SHA" shall be construed to mean LA DOTD or its authorized representative, including the Department's Project Manager;
- B) "Contractor," "prime contractor," "bidder," or "prospective primary participant" shall be construed to mean the Design-Builder or its authorized representative, including any of its Key Personnel;
- C) "Contract" or "prime contract" shall be construed to mean the Design-Build (DB) Agreement between Design-Builder and LA DOTD for the Project, including all of the Contract Documents referenced therein;
- D) "Subcontractor," "supplier," "vendor," "prospective lower tier participant," or "lower tier subcontractor" shall be construed to mean any Subcontractor or Supplier; and
- E) "Department," "agency," or "department or agency entering into this transaction" shall be construed to mean the LA DOTD, except where a different department or agency is specified.

NON-COLLUSION PROVISION. — The provisions in this section are applicable to all contracts except contracts for Federal Aid Secondary Projects. Title 23, United States Code, Section 112, requires as a condition precedent to approval by the Federal Highway Administrator of the Contract for this Work that each Proposer file a sworn statement executed by, or on behalf of, the person, firm, association, or corporation to whom such Contract is to be awarded, certifying that such person, firm, association, or corporation has not, either directly or indirectly, entered into any agreement, participated in any collusion, or otherwise taken any action in restraint of free competitive bidding in connection with the submitted Proposal. A form to make the non-collusion

affidavit statement required by 23 U.S.C. 112 is included in the Request for Proposals (RFP). (*See* Instructions to Proposers, Appendix C – Proposal Forms, Form of Proposal.)

#### CONVICT PRODUCED MATERIALS

- A) Federal Highway Administration federal-aid projects are subject to 23 Code of Federal Regulations (CFR) 635.417, entitled "Convict produced materials."
- B) Materials produced after July 1, 1991, by convict labor may only be incorporated in a federal-aid highway construction project if such materials have been: (i) produced by convicts who are on parole, supervised release, or probation from a prison; or (ii) produced in a prison project in which convicts, during the 12 month period ending July 1, 1987, produced materials for use in federal-aid highway construction projects, and the cumulative annual production amount of such materials for use in federal-aid highway construction does not exceed the amount of such materials produced in such project for use in federal-aid highway construction during the 12 month period ending July 1, 1987.

#### ACCESS TO RECORDS

- A) As required by 49 CFR 18.36(i)(10), the Design-Builder and its Subcontractors shall allow FHWA and the Comptroller General of the United States, or their duly authorized representatives, access to all books, documents, papers, and records of the Design-Builder and Subcontractors which are directly pertinent to any grantee or subgrantee contract, for the purpose of making audit, examination, excerpts, and transcriptions thereof.
- B) The Design-Builder agrees to include this section in each subcontract at each tier, without modification except as appropriate to identify the Subcontractor that will be subject to its provisions.

FHWA-1273 -- Revised May 1, 2012

# REQUIRED CONTRACT PROVISIONS FEDERAL-AID CONSTRUCTION CONTRACTS

- I. General
- II. Nondiscrimination
- III. Nonsegregated Facilities
- IV. Davis-Bacon and Related Act Provisions
- V. Contract Work Hours and Safety Standards Act Provisions
- VI. Subletting or Assigning the Contract
- VII. Safety: Accident Prevention
- VIII. False Statements Concerning Highway Projects
- IX. Implementation of Clean Air Act and Federal Water Pollution Control Act
- X. Compliance with Governmentwide Suspension and Debarment Requirements
- XI. Certification Regarding Use of Contract Funds for Lobbying

#### **ATTACHMENTS**

A. Employment and Materials Preference for Appalachian Development Highway System or Appalachian Local Access Road Contracts (included in Appalachian contracts only)

#### I. GENERAL

1. Form FHWA-1273 must be physically incorporated in each construction contract funded under Title 23 (excluding emergency contracts solely intended for debris removal). The contractor (or subcontractor) must insert this form in each subcontract and further require its inclusion in all lower tier subcontracts (excluding purchase orders, rental agreements and other agreements for supplies or services).

The applicable requirements of Form FHWA-1273 are incorporated by reference for work done under any purchase order, rental agreement or agreement for other services. The prime contractor shall be responsible for compliance by any subcontractor, lower-tier subcontractor or service provider.

Form FHWA-1273 must be included in all Federal-aid design-build contracts, in all subcontracts and in lower tier subcontracts (excluding subcontracts for design services, purchase orders, rental agreements and other agreements for supplies or services). The design-builder shall be responsible for compliance by any

subcontractor, lower-tier subcontractor or service provider.

Contracting agencies may reference Form FHWA-1273 in bid proposal or request for proposal documents, however, the Form FHWA-1273 must be physically incorporated (not referenced) in all contracts, subcontracts and lower-tier subcontracts (excluding purchase orders, rental agreements and other agreements for supplies or services related to a construction contract).

- 2. Subject to the applicability criteria noted in the following sections, these contract provisions shall apply to all work performed on the contract by the contractor's own organization and with the assistance of workers under the contractor's immediate superintendence and to all work performed on the contract by piecework, station work, or by subcontract.
- 3. A breach of any of the stipulations contained in these Required Contract Provisions may be sufficient grounds for withholding of progress payments, withholding of final payment, termination of the contract, suspension / debarment or any other action determined to be appropriate by the contracting agency and FHWA.
- 4. Selection of Labor: During the performance of this contract, the contractor shall not use convict labor for any purpose within the limits of a construction project on a Federal-aid highway unless it is labor performed by convicts who are on parole, supervised release, or probation. The term Federal-aid highway does not include roadways functionally classified as local roads or rural minor collectors.

#### II. NONDISCRIMINATION

The provisions of this section related to 23 CFR Part 230 are applicable to all Federal-aid construction contracts and to all related construction subcontracts of \$10,000 or more. The provisions of 23 CFR Part 230 are not applicable to material supply, engineering, or architectural service contracts.

In addition, the contractor and all subcontractors must comply with the following policies: Executive Order 11246, 41 CFR 60, 29 CFR 1625-1627, Title 23 USC Section 140, the Rehabilitation Act of 1973, as amended (29 USC 794), Title VI of the Civil Rights Act of 1964, as amended, and related regulations including 49 CFR Parts 21, 26 and 27; and 23 CFR Parts 200, 230, and 633.

The contractor and all subcontractors must comply with: the requirements of the Equal Opportunity Clause in 41 CFR 60-1.4(b) and, for all construction contracts exceeding \$10,000, the Standard Federal Equal Employment Opportunity Construction Contract Specifications in 41 CFR 60-4.3.

Note: The U.S. Department of Labor has exclusive authority to determine compliance with Executive Order 11246 and the policies of the Secretary of Labor including 41 CFR 60, and 29 CFR 1625-1627. The contracting agency and the FHWA have the authority and the responsibility to ensure compliance with Title 23 USC Section 140, the Rehabilitation Act of 1973, as amended (29 USC 794), and Title VI of the Civil Rights Act of 1964, as amended, and related regulations including 49 CFR Parts 21, 26 and 27; and 23 CFR Parts 200, 230, and 633.

The following provision is adopted from 23 CFR 230, Appendix A, with appropriate revisions to conform to the U.S. Department of Labor (US DOL) and FHWA requirements.

- 1. Equal Employment Opportunity: Equal employment opportunity (EEO) requirements not to discriminate and to take affirmative action to assure equal opportunity as set forth under laws, executive orders, rules, regulations (28 CFR 35, 29 CFR 1630, 29 CFR 1625-1627, 41 CFR 60 and 49 CFR 27) and orders of the Secretary of Labor as modified by the provisions prescribed herein, and imposed pursuant to 23 U.S.C. 140 shall constitute the EEO and specific affirmative action standards for the contractor's project activities under this contract. The provisions of the Americans with Disabilities Act of 1990 (42 U.S.C. 12101 et seq.) set forth under 28 CFR 35 and 29 CFR 1630 are incorporated by reference in this contract. In the execution of this contract, the contractor agrees to comply with the following minimum specific requirement activities of EEO:
- a. The contractor will work with the contracting agency and the Federal Government to ensure that it has made every good faith effort to provide equal

opportunity with respect to all of its terms and conditions of employment and in their review of activities under the contract.

b. The contractor will accept as its operating policy the following statement:

"It is the policy of this Company to assure that applicants are employed, and that employees are treated during employment, without regard to their race, religion, sex, color, national origin, age or disability. Such action shall include: employment, upgrading, demotion, or transfer; recruitment or recruitment advertising; layoff or termination; rates of pay or other forms of compensation; and selection for training, including apprenticeship, preapprenticeship, and/or on-the-job training."

- **2. EEO Officer:** The contractor will designate and make known to the contracting officers an EEO Officer who will have the responsibility for and must be capable of effectively administering and promoting an active EEO program and who must be assigned adequate authority and responsibility to do so.
- **3. Dissemination of Policy:** All members of the contractor's staff who are authorized to hire, supervise, promote, and discharge employees, or who recommend such action, or who are substantially involved in such action, will be made fully cognizant of, and will implement, the contractor's EEO policy and contractual responsibilities to provide EEO in each grade and classification of employment. To ensure that the above agreement will be met, the following actions will be taken as a minimum:
- a. Periodic meetings of supervisory and personnel office employees will be conducted before the start of work and then not less often than once every six months, at which time the contractor's EEO policy and its implementation will be reviewed and explained. The meetings will be conducted by the EEO Officer.
- b. All new supervisory or personnel office employees will be given a thorough indoctrination by the EEO Officer, covering all major aspects of the contractor's EEO obligations within thirty days following their reporting for duty with the contractor.
- c. All personnel who are engaged in direct recruitment for the project will be instructed by the EEO Officer in the contractor's procedures for locating and hiring minorities and women.

- d. Notices and posters setting forth the contractor's EEO policy will be placed in areas readily accessible to employees, applicants for employment and potential employees.
- e. The contractor's EEO policy and the procedures to implement such policy will be brought to the attention of employees by means of meetings, employee handbooks, or other appropriate means.
- **4. Recruitment:** When advertising for employees, the contractor will include in all advertisements for employees the notation: "An Equal Opportunity Employer." All such advertisements will be placed in publications having a large circulation among minorities and women in the area from which the project work force would normally be derived.
- a. The contractor will, unless precluded by a valid bargaining agreement, conduct systematic and direct recruitment through public and private employee referral sources likely to yield qualified minorities and women. To meet this requirement, the contractor will identify sources of potential minority group employees, and establish with such identified sources procedures whereby minority and women applicants may be referred to the contractor for employment consideration.
- b. In the event the contractor has a valid bargaining agreement providing for exclusive hiring hall referrals, the contractor is expected to observe the provisions of that agreement to the extent that the system meets the contractor's compliance with EEO contract provisions. Where implementation of such an agreement has the effect of discriminating against minorities or women, or obligates the contractor to do the same, such implementation violates Federal nondiscrimination provisions.
- c. The contractor will encourage its present employees to refer minorities and women as applicants for employment. Information and procedures with regard to referring such applicants will be discussed with employees.
- **5. Personnel Actions:** Wages, working conditions, and employee benefits shall be established and administered, and personnel actions of every type, including hiring, upgrading, promotion, transfer, demotion, layoff, and termination, shall be taken without regard to race, color, religion, sex, national origin, age or disability. The following procedures shall be followed:

- a. The contractor will conduct periodic inspections of project sites to insure that working conditions and employee facilities do not indicate discriminatory treatment of project site personnel.
- b. The contractor will periodically evaluate the spread of wages paid within each classification to determine any evidence of discriminatory wage practices.
- c. The contractor will periodically review selected personnel actions in depth to determine whether there is evidence of discrimination. Where evidence is found, the contractor will promptly take corrective action. If the review indicates that the discrimination may extend beyond the actions reviewed, such corrective action shall include all affected persons.
- d. The contractor will promptly investigate all complaints of alleged discrimination made to the contractor in connection with its obligations under this contract, will attempt to resolve such complaints, and will take appropriate corrective action within a reasonable time. If the investigation indicates that the discrimination may affect persons other than the complainant, such corrective action shall include such other persons. Upon completion of each investigation, the contractor will inform every complainant of all of their avenues of appeal.

### **6. Training and Promotion:**

- a. The contractor will assist in locating, qualifying, and increasing the skills of minorities and women who are applicants for employment or current employees. Such efforts should be aimed at developing full journey level status employees in the type of trade or job classification involved.
- b. Consistent with the contractor's work force requirements and as permissible under Federal and State regulations, the contractor shall make full use of training programs, i.e., apprenticeship, and on-the-job training programs for the geographical area of contract performance. In the event a special provision for training is provided under this contract, this subparagraph will be superseded as indicated in the special provision. The contracting agency may reserve training positions for persons who receive welfare assistance in accordance with 23 U.S.C. 140(a).

- c. The contractor will advise employees and applicants for employment of available training programs and entrance requirements for each.
- d. The contractor will periodically review the training and promotion potential of employees who are minorities and women and will encourage eligible employees to apply for such training and promotion.
- **7. Unions:** If the contractor relies in whole or in part upon unions as a source of employees, the contractor will use good faith efforts to obtain the cooperation of such unions to increase opportunities for minorities and women. Actions by the contractor, either directly or through a contractor's association acting as agent, will include the procedures set forth below:
- a. The contractor will use good faith efforts to develop, in cooperation with the unions, joint training programs aimed toward qualifying more minorities and women for membership in the unions and increasing the skills of minorities and women so that they may qualify for higher paying employment.
- b. The contractor will use good faith efforts to incorporate an EEO clause into each union agreement to the end that such union will be contractually bound to refer applicants without regard to their race, color, religion, sex, national origin, age or disability.
- c. The contractor is to obtain information as to the referral practices and policies of the labor union except that to the extent such information is within the exclusive possession of the labor union and such labor union refuses to furnish such information to the contractor, the contractor shall so certify to the contracting agency and shall set forth what efforts have been made to obtain such information.
- d. In the event the union is unable to provide the contractor with a reasonable flow of referrals within the time limit set forth in the collective bargaining agreement, the contractor will, through independent recruitment efforts, fill the employment vacancies without regard to race, color, religion, sex, national origin, age or disability; making full efforts to obtain qualified and/or qualifiable minorities and women. The failure of a union to provide sufficient referrals (even though it is obligated to provide exclusive referrals under the terms of a collective bargaining agreement) does not relieve the contractor from the requirements of this paragraph. In the event the union referral practice prevents the contractor from meeting the obligations pursuant to Executive Order 11246, as

- amended, and these special provisions, such contractor shall immediately notify the contracting agency.
- 8. Reasonable Accommodation for Applicants / Employees with Disabilities: The contractor must be familiar with the requirements for and comply with the Americans with Disabilities Act and all rules and regulations established there under. Employers must provide reasonable accommodation in all employment activities unless to do so would cause an undue hardship.
- 9. Selection of Subcontractors, Procurement of Materials and Leasing of Equipment: The contractor shall not discriminate on the grounds of race, color, religion, sex, national origin, age or disability in the selection and retention of subcontractors, including procurement of materials and leases of equipment. The contractor shall take all necessary and reasonable steps to ensure nondiscrimination in the administration of this contract.
- a. The contractor shall notify all potential subcontractors and suppliers and lessors of their EEO obligations under this contract.
- b. The contractor will use good faith efforts to ensure subcontractor compliance with their EEO obligations.

### 10. Assurance Required by 49 CFR 26.13(b):

- a. The requirements of 49 CFR Part 26 and the State DOT's U.S. DOT-approved DBE program are incorporated by reference.
- b. The contractor or subcontractor shall not discriminate on the basis of race, color, national origin, or sex in the performance of this contract. The contractor shall carry out applicable requirements of 49 CFR Part 26 in the award and administration of DOT-assisted contracts. Failure by the contractor to carry out these requirements is a material breach of this contract, which may result in the termination of this contract or such other remedy as the contracting agency deems appropriate.
- 11. Records and Reports: The contractor shall keep such records as necessary to document compliance with the EEO requirements. Such records shall be retained for a period of three years following the date of the final payment to the contractor for all contract work and shall be available at reasonable times and

places for inspection by authorized representatives of the contracting agency and the FHWA.

- a. The records kept by the contractor shall document the following:
- (1) The number and work hours of minority and non-minority group members and women employed in each work classification on the project;
  - (2) The progress and efforts being made in cooperation with unions, when applicable, to increase employment opportunities for minorities and women; and
  - (3) The progress and efforts being made in locating, hiring, training, qualifying, and upgrading minorities and women;
- b. The contractors and subcontractors will submit an annual report to the contracting agency each July for the duration of the project, indicating the number of minority, women, and non-minority group employees currently engaged in each work classification required by the contract work. This information is to be reported on Form FHWA-1391. The staffing data should represent the project work force on board in all or any part of the last payroll period preceding the end of July. If on-the-job training is being required by special provision, the contractor will be required to collect and report training data. The employment data should reflect the work force on board during all or any part of the last payroll period preceding the end of July.

#### III. NONSEGREGATED FACILITIES

This provision is applicable to all Federal-aid construction contracts and to all related construction subcontracts of \$10,000 or more.

The contractor must ensure that facilities provided for employees are provided in such a manner that segregation on the basis of race, color, religion, sex, or national origin cannot result. The contractor may neither require such segregated use by written or oral policies nor tolerate such use by employee custom. The contractor's obligation extends further to ensure that its employees are not assigned to perform their services at any location, under the contractor's control, where the facilities are segregated. The term "facilities" includes waiting rooms, work areas, restaurants and other eating areas, time clocks,

restrooms, washrooms, locker rooms, and other storage or dressing areas, parking lots, drinking fountains, recreation or entertainment areas, transportation, and housing provided for employees. The contractor shall provide separate or single-user restrooms and necessary dressing or sleeping areas to assure privacy between sexes.

# IV. DAVIS-BACON AND RELATED ACT PROVISIONS

This section is applicable to all Federal-aid construction projects exceeding \$2,000 and to all related subcontracts and lower-tier subcontracts (regardless of subcontract size). The requirements apply to all projects located within the right-of-way of a roadway that is functionally classified as Federal-aid highway. This excludes roadways functionally classified as local roads or rural minor collectors, which are exempt. Contracting agencies may elect to apply these requirements to other projects.

The following provisions are from the U.S. Department of Labor regulations in 29 CFR 5.5 "Contract provisions and related matters" with minor revisions to conform to the FHWA-1273 format and FHWA program requirements.

#### 1. Minimum wages

a. All laborers and mechanics employed or working upon the site of the work, will be paid unconditionally and not less often than once a week, and without subsequent deduction or rebate on any account (except such payroll deductions as are permitted by regulations issued by the Secretary of Labor under the Copeland Act (29 CFR part 3)), the full amount of wages and bona fide fringe benefits (or cash equivalents thereof) due at time of payment computed at rates not less than those contained in the wage determination of the Secretary of Labor which is attached hereto and made a part hereof, regardless of any contractual relationship which may be alleged to exist between the contractor and such laborers and mechanics.

Contributions made or costs reasonably anticipated for bona fide fringe benefits under section 1(b)(2) of the Davis-Bacon Act on behalf of laborers or mechanics are considered wages paid to such laborers or mechanics, subject to the provisions of paragraph 1.d. of this section; also, regular contributions made or costs incurred for more than a weekly period (but not less often than quarterly) under plans, funds, or programs which cover the particular weekly period, are deemed to be constructively made or incurred

during such weekly period. Such laborers and mechanics shall be paid the appropriate wage rate and fringe benefits on the wage determination for the classification of work actually performed, without regard to skill, except as provided in 29 CFR 5.5(a)(4). Laborers or mechanics performing work in more than one classification may be compensated at the rate specified for each classification for the time actually worked therein: Provided, That the employer's payroll records accurately set forth the time spent in each classification in which work is performed. The wage determination (including any additional classification and wage rates conformed under paragraph 1.b. of this section) and the Davis-Bacon poster (WH-1321) shall be posted at all times by the contractor and its subcontractors at the site of the work in a prominent and accessible place where it can be easily seen by the workers.

- b. (1) The contracting officer shall require that any class of laborers or mechanics, including helpers, which is not listed in the wage determination and which is to be employed under the contract shall be classified in conformance with the wage determination. The contracting officer shall approve an additional classification and wage rate and fringe benefits therefore only when the following criteria have been met:
  - (i) The work to be performed by the classification requested is not performed by a classification in the wage determination; and
  - (ii) The classification is utilized in the area by the construction industry; and
  - (iii) The proposed wage rate, including any bona fide fringe benefits, bears a reasonable relationship to the wage rates contained in the wage determination.
  - (2) If the contractor and the laborers and mechanics to be employed in the classification (if known), or their representatives, and the contracting officer agree on the classification and wage rate (including the amount designated for fringe benefits where appropriate), a report of the action taken shall be sent by the contracting officer to the Administrator of the Wage and Hour Division, Employment Standards Administration, U.S. Department of Labor, Washington, DC 20210. The Administrator, or an authorized representative, will approve, modify, or disapprove every additional classification action within 30 days of receipt and so advise the contracting officer or will notify the contracting

officer within the 30-day period that additional time is necessary.

- (3) In the event the contractor, the laborers or mechanics to be employed in the classification or their representatives, and the contracting officer do not agree on the proposed classification and wage rate (including the amount designated for fringe benefits, where appropriate), the contracting officer shall refer the questions, including the views of all interested parties and the recommendation of the contracting officer, to the Wage and Hour Administrator for determination. The Wage and Hour Administrator, or an authorized representative, will issue a determination within 30 days of receipt and so advise the contracting officer or will notify the contracting officer within the 30-day period that additional time is necessary.
- (4) The wage rate (including fringe benefits where appropriate) determined pursuant to paragraphs 1.b.(2) or 1.b.(3) of this section, shall be paid to all workers performing work in the classification under this contract from the first day on which work is performed in the classification.
- c. Whenever the minimum wage rate prescribed in the contract for a class of laborers or mechanics includes a fringe benefit which is not expressed as an hourly rate, the contractor shall either pay the benefit as stated in the wage determination or shall pay another bona fide fringe benefit or an hourly cash equivalent thereof.
- d. If the contractor does not make payments to a trustee or other third person, the contractor may consider as part of the wages of any laborer or mechanic the amount of any costs reasonably anticipated in providing bona fide fringe benefits under a plan or program, Provided, That the Secretary of Labor has found, upon the written request of the contractor, that the applicable standards of the Davis-Bacon Act have been met. The Secretary of Labor may require the contractor to set aside in a separate account assets for the meeting of obligations under the plan or program.

#### 2. Withholding

The contracting agency shall upon its own action or upon written request of an authorized representative of the Department of Labor, withhold or cause to be withheld from the contractor under this contract, or any other Federal contract with the same prime contractor, or any other federally-assisted contract subject to Davis-Bacon prevailing wage requirements, which is held by the same prime contractor, so much of the accrued payments or advances as may be considered necessary to pay laborers and mechanics, including apprentices, trainees, and helpers, employed by the contractor or any subcontractor the full amount of wages required by the contract. In the event of failure to pay any laborer or mechanic, including any apprentice, trainee, or helper, employed or working on the site of the work, all or part of the wages required by the contract, the contracting agency may, after written notice to the contractor, take such action as may be necessary to cause the suspension of any further payment, advance, or guarantee of funds until such violations have ceased.

#### 3. Payrolls and basic records

- a. Payrolls and basic records relating thereto shall be maintained by the contractor during the course of the work and preserved for a period of three years thereafter for all laborers and mechanics working at the site of the work. Such records shall contain the name, address, and social security number of each such worker, his or her correct classification, hourly rates of wages paid (including rates of contributions or costs anticipated for bona fide fringe benefits or cash equivalents thereof of the types described in section 1(b)(2)(B) of the Davis-Bacon Act), daily and weekly number of hours worked, deductions made and actual wages paid. Whenever the Secretary of Labor has found under 29 CFR 5.5(a)(1)(iv) that the wages of any laborer or mechanic include the amount of any costs reasonably anticipated in providing benefits under a plan or program described in section 1(b)(2)(B) of the Davis-Bacon Act, the contractor shall maintain records which show that the commitment to provide such benefits is enforceable, that the plan or program is financially responsible, and that the plan or program has been communicated in writing to the laborers or mechanics affected, and records which show the costs anticipated or the actual cost incurred in providing such benefits. Contractors employing apprentices or trainees under approved programs shall maintain written evidence of the registration of apprenticeship programs certification of trainee programs, the registration of the apprentices and trainees, and the ratios and wage rates prescribed in the applicable programs.
- b. (1) The contractor shall submit weekly for each week in which any contract work is performed a copy of all payrolls to the contracting agency. The

- payrolls submitted shall set out accurately and completely all of the information required to be maintained under 29 CFR 5.5(a)(3)(i), except that full social security numbers and home addresses shall not be included on weekly transmittals. Instead the payrolls shall only need to include an individually identifying number for each employee (e.g., the last four digits of the employee's social security number). The required weekly payroll information may be submitted in any form desired. Optional Form WH-347 is available for this purpose from the Wage and Web Division site http://www.dol.gov/esa/whd/forms/wh347instr.htm or its successor site. The prime contractor is responsible for the submission of copies of payrolls by all subcontractors. Contractors and subcontractors shall maintain the full social security number and current address of each covered worker, and shall provide them upon request to the contracting agency for transmission to the State DOT, the FHWA or the Wage and Hour Division of the Department of Labor for purposes of an investigation or audit of compliance with prevailing wage requirements. It is not a violation of this section for a prime contractor to require a subcontractor to provide addresses and social security numbers to the prime contractor for its own records, without weekly submission to the contracting agency.
- (2) Each payroll submitted shall be accompanied by a "Statement of Compliance," signed by the contractor or subcontractor or his or her agent who pays or supervises the payment of the persons employed under the contract and shall certify the following:
  - (i) That the payroll for the payroll period contains the information required to be provided under §5.5 (a)(3)(ii) of Regulations, 29 CFR part 5, the appropriate information is being maintained under §5.5 (a)(3)(i) of Regulations, 29 CFR part 5, and that such information is correct and complete;
  - (ii) That each laborer or mechanic (including each helper, apprentice, and trainee) employed on the contract during the payroll period has been paid the full weekly wages earned, without rebate, either directly or indirectly, and that no deductions have been made either directly or indirectly from the full wages earned, other than permissible deductions as set forth in Regulations, 29 CFR part 3.
  - (iii) That each laborer or mechanic has been paid not less than the applicable wage rates and fringe benefits or cash equivalents for the classification of work performed, as specified in the applicable wage determination incorporated into the contract.

- (3) The weekly submission of a properly executed certification set forth on the reverse side of Optional Form WH–347 shall satisfy the requirement for submission of the "Statement of Compliance" required by paragraph 3.b.(2) of this section.
- (4) The falsification of any of the above certifications may subject the contractor or subcontractor to civil or criminal prosecution under section 1001 of title 18 and section 231 of title 31 of the United States Code.
- c. The contractor or subcontractor shall make the records required under paragraph 3.a. of this section available for inspection, copying, or transcription by authorized representatives of the contracting agency, the State DOT, the FHWA, or the Department of Labor, and shall permit such representatives to interview employees during working hours on the job. If the contractor or subcontractor fails to submit the required records or to make them available, the FHWA may, after written notice to the contractor, the contracting agency or the State DOT, take such action as may be necessary to cause the suspension of any further payment, advance, or guarantee of funds. Furthermore, failure to submit the required records upon request or to make such records available may be grounds for debarment action pursuant to 29 CFR 5.12.

## 4. Apprentices and trainees

a. Apprentices (programs of the USDOL).

Apprentices will be permitted to work at less than the predetermined rate for the work they performed when they are employed pursuant to and individually registered in a bona fide apprenticeship program registered with the U.S. Department of Labor, Employment and Training Administration, Office of Apprenticeship Training, Employer and Labor Services, or with a State Apprenticeship Agency recognized by the Office, or if a person is employed in his or her first 90 days of probationary employment as an apprentice in such an apprenticeship program, who is not individually registered in the program, but who has been certified by the Office of Apprenticeship Training, Employer and Labor Services or a State Apprenticeship Agency (where appropriate) to be eligible for probationary employment as an apprentice.

The allowable ratio of apprentices to journeymen on the job site in any craft classification shall not be

greater than the ratio permitted to the contractor as to the entire work force under the registered program. Any worker listed on a payroll at an apprentice wage rate, who is not registered or otherwise employed as stated above, shall be paid not less than the applicable wage rate on the wage determination for the classification of work actually performed. In addition, any apprentice performing work on the job site in excess of the ratio permitted under the registered program shall be paid not less than the applicable wage rate on the wage determination for the work actually performed. Where a contractor is performing construction on a project in a locality other than that in which its program is registered, the ratios and wage rates (expressed in percentages of the journeyman's hourly rate) specified in the contractor's or subcontractor's registered program shall be observed.

Every apprentice must be paid at not less than the rate specified in the registered program for the apprentice's level of progress, expressed as a percentage of the journeymen hourly rate specified in the applicable wage determination. Apprentices shall be paid fringe benefits in accordance with the provisions of the apprenticeship program. If the apprenticeship program does not specify fringe benefits, apprentices must be paid the full amount of fringe benefits listed on the wage determination for the applicable classification. If the Administrator determines that a different practice prevails for the applicable apprentice classification, fringes shall be paid in accordance with that determination.

In the event the Office of Apprenticeship Training, Employer and Labor Services, or a State Apprenticeship Agency recognized by the Office, withdraws approval of an apprenticeship program, the contractor will no longer be permitted to utilize apprentices at less than the applicable predetermined rate for the work performed until an acceptable program is approved.

## b. Trainees (programs of the USDOL).

Except as provided in 29 CFR 5.16, trainees will not be permitted to work at less than the predetermined rate for the work performed unless they are employed pursuant to and individually registered in a program which has received prior approval, evidenced by formal certification by the U.S. Department of Labor, Employment and Training Administration.

The ratio of trainees to journeymen on the job site shall not be greater than permitted under the plan approved by the Employment and Training Administration.

Every trainee must be paid at not less than the rate specified in the approved program for the trainee's level of progress, expressed as a percentage of the journeyman hourly rate specified in the applicable wage determination. Trainees shall be paid fringe benefits in accordance with the provisions of the trainee program. If the trainee program does not mention fringe benefits, trainees shall be paid the full amount of fringe benefits listed on the wage determination unless the Administrator of the Wage and Hour Division determines that there is an apprenticeship program associated with the corresponding journeyman wage rate on the wage determination which provides for less than full fringe benefits for apprentices. Any employee listed on the payroll at a trainee rate who is not registered and participating in a training plan approved by the Employment and Training Administration shall be paid not less than the applicable wage rate on the wage determination for the classification of work actually performed. In addition, any trainee performing work on the job site in excess of the ratio permitted under the registered program shall be paid not less than the applicable wage rate on the wage determination for the work actually performed.

- In the event the Employment and Training Administration withdraws approval of a training program, the contractor will no longer be permitted to utilize trainees at less than the applicable predetermined rate for the work performed until an acceptable program is approved.
- c. Equal employment opportunity. The utilization of apprentices, trainees and journeymen under this part shall be in conformity with the equal employment opportunity requirements of Executive Order 11246, as amended, and 29 CFR part 30.
- d. Apprentices and Trainees (programs of the U.S. DOT).

Apprentices and trainees working under apprenticeship and skill training programs which have been certified by the Secretary of Transportation as promoting EEO in connection with Federal-aid highway construction programs are not subject to the requirements of paragraph 4 of this Section IV. The straight time hourly wage rates for apprentices and trainees under such programs will be established by the particular programs. The ratio of apprentices and trainees to journeymen shall not be greater than permitted by the terms of the particular program.

- **5.** Compliance with Copeland Act requirements. The contractor shall comply with the requirements of 29 CFR part 3, which are incorporated by reference in this contract.
- **6. Subcontracts.** The contractor or subcontractor shall insert Form FHWA-1273 in any subcontracts and also require the subcontractors to include Form FHWA-1273 in any lower tier subcontracts. The prime contractor shall be responsible for the compliance by any subcontractor or lower tier subcontractor with all the contract clauses in 29 CFR 5.5.
- **7. Contract termination: debarment.** A breach of the contract clauses in 29 CFR 5.5 may be grounds for termination of the contract, and for debarment as a contractor and a subcontractor as provided in 29 CFR 5.12.
- **8.** Compliance with Davis-Bacon and Related Act requirements. All rulings and interpretations of the Davis-Bacon and Related Acts contained in 29 CFR parts 1, 3, and 5 are herein incorporated by reference in this contract.
- **9.** Disputes concerning labor standards. Disputes arising out of the labor standards provisions of this contract shall not be subject to the general disputes clause of this contract. Such disputes shall be resolved in accordance with the procedures of the Department of Labor set forth in 29 CFR parts 5, 6, and 7. Disputes within the meaning of this clause include disputes between the contractor (or any of its subcontractors) and the contracting agency, the U.S. Department of Labor, or the employees or their representatives.

### 10. Certification of eligibility.

- a. By entering into this contract, the contractor certifies that neither it (nor he or she) nor any person or firm who has an interest in the contractor's firm is a person or firm ineligible to be awarded Government contracts by virtue of section 3(a) of the Davis-Bacon Act or 29 CFR 5.12(a)(1).
- b. No part of this contract shall be subcontracted to any person or firm ineligible for award of a Government contract by virtue of section 3(a) of the Davis-Bacon Act or 29 CFR 5.12(a)(1).
- c. The penalty for making false statements is prescribed in the U.S. Criminal Code, 18 U.S.C. 1001.

# V. CONTRACT WORK HOURS AND SAFETY STANDARDS ACT

The following clauses apply to any Federal-aid construction contract in an amount in excess of \$100,000 and subject to the overtime provisions of the Contract Work Hours and Safety Standards Act. These clauses shall be inserted in addition to the clauses required by 29 CFR 5.5(a) or 29 CFR 4.6. As used in this paragraph, the terms laborers and mechanics include watchmen and guards.

- 1. Overtime requirements. No contractor or subcontractor contracting for any part of the contract work which may require or involve the employment of laborers or mechanics shall require or permit any such laborer or mechanic in any workweek in which he or she is employed on such work to work in excess of forty hours in such workweek unless such laborer or mechanic receives compensation at a rate not less than one and one-half times the basic rate of pay for all hours worked in excess of forty hours in such workweek.
- 2. Violation; liability for unpaid wages; liquidated damages. In the event of any violation of the clause set forth in paragraph (1.) of this section, the contractor and any subcontractor responsible therefor shall be liable for the unpaid wages. In addition, such contractor and subcontractor shall be liable to the United States (in the case of work done under contract for the District of Columbia or a territory, to such District or to such territory), for liquidated damages. Such liquidated damages shall be computed with respect to each individual laborer or mechanic, including watchmen and guards, employed in violation of the clause set forth in paragraph (1.) of this section, in the sum of \$10 for each calendar day on which such individual was required or permitted to work in excess of the standard workweek of forty hours without payment of the overtime wages required by the clause set forth in paragraph (1.) of this section.
- 3. Withholding for unpaid wages and liquidated damages. The FHWA or the contacting agency shall upon its own action or upon written request of an authorized representative of the Department of Labor withhold or cause to be withheld, from any moneys payable on account of work performed by the contractor or subcontractor under any such contract or any other Federal contract with the same prime contractor, or any other federally-assisted contract subject to the Contract Work Hours and Safety Standards Act, which is held by the same prime

contractor, such sums as may be determined to be necessary to satisfy any liabilities of such contractor or subcontractor for unpaid wages and liquidated damages as provided in the clause set forth in paragraph (2.) of this section.

**4. Subcontracts.** The contractor or subcontractor shall insert in any subcontracts the clauses set forth in paragraph (1.) through (4.) of this section and also a clause requiring the subcontractors to include these clauses in any lower tier subcontracts. The prime contractor shall be responsible for compliance by any subcontractor or lower tier subcontractor with the clauses set forth in paragraphs (1.) through (4.) of this section.

# VI. SUBLETTING OR ASSIGNING THE CONTRACT

This provision is applicable to all Federal-aid construction contracts on the National Highway System.

- 1. The contractor shall perform with its own organization contract work amounting to not less than 30 percent (or a greater percentage if specified elsewhere in the contract) of the total original contract price, excluding any specialty items designated by the contracting agency. Specialty items may be performed by subcontract and the amount of any such specialty items performed may be deducted from the total original contract price before computing the amount of work required to be performed by the contractor's own organization (23 CFR 635.116).
- a. The term "perform work with its own organization" refers to workers employed or leased by the prime contractor, and equipment owned or rented by the prime contractor, with or without operators. Such term does not include employees or equipment of a subcontractor or lower tier subcontractor, agents of the prime contractor, or any other assignees. The term may include payments for the costs of hiring leased employees from an employee leasing firm meeting all relevant Federal and State regulatory requirements. Leased employees may only be included in this term if the prime contractor meets all of the following conditions:
- (1) the prime contractor maintains control over the supervision of the day-to-day activities of the leased employees;

- (2) the prime contractor remains responsible for the quality of the work of the leased employees;
- (3) the prime contractor retains all power to accept or exclude individual employees from work on the project; and
- (4) the prime contractor remains ultimately responsible for the payment of predetermined minimum wages, the submission of payrolls, statements of compliance and all other Federal regulatory requirements.
- b. "Specialty Items" shall be construed to be limited to work that requires highly specialized knowledge, abilities, or equipment not ordinarily available in the type of contracting organizations qualified and expected to bid or propose on the contract as a whole and in general are to be limited to minor components of the overall contract.
- 2. The contract amount upon which the requirements set forth in paragraph (1) of Section VI is computed includes the cost of material and manufactured products which are to be purchased or produced by the contractor under the contract provisions.
- 3. The contractor shall furnish (a) a competent superintendent or supervisor who is employed by the firm, has full authority to direct performance of the work in accordance with the contract requirements, and is in charge of all construction operations (regardless of who performs the work) and (b) such other of its own organizational resources (supervision, management, and engineering services) as the contracting officer determines is necessary to assure the performance of the contract.
- 4. No portion of the contract shall be sublet, assigned or otherwise disposed of except with the written consent of the contracting officer, or authorized representative, and such consent when given shall not be construed to relieve the contractor of any responsibility for the fulfillment of the contract. Written consent will be given only after the contracting agency has assured that each subcontract is evidenced in writing and that it contains all pertinent provisions and requirements of the prime contract.
- 5. The 30% self-performance requirement of paragraph (1) is not applicable to design-build contracts; however, contracting agencies may establish their own self-performance requirements.

#### VII. SAFETY: ACCIDENT PREVENTION

This provision is applicable to all Federal-aid construction contracts and to all related subcontracts.

- 1. In the performance of this contract the contractor shall comply with all applicable Federal, State, and local laws governing safety, health, and sanitation (23 CFR 635). The contractor shall provide all safeguards, safety devices and protective equipment and take any other needed actions as it determines, or as the contracting officer may determine, to be reasonably necessary to protect the life and health of employees on the job and the safety of the public and to protect property in connection with the performance of the work covered by the contract.
- 2. It is a condition of this contract, and shall be made a condition of each subcontract, which the contractor enters into pursuant to this contract, that the contractor and any subcontractor shall not permit any employee, in performance of the contract, to work in surroundings or under conditions which are unsanitary, hazardous or dangerous to his/her health or safety, as determined under construction safety and health standards (29 CFR 1926) promulgated by the Secretary of Labor, in accordance with Section 107 of the Contract Work Hours and Safety Standards Act (40 U.S.C. 3704).
- 3. Pursuant to 29 CFR 1926.3, it is a condition of this contract that the Secretary of Labor or authorized representative thereof, shall have right of entry to any site of contract performance to inspect or investigate the matter of compliance with the construction safety and health standards and to carry out the duties of the Secretary under Section 107 of the Contract Work Hours and Safety Standards Act (40 U.S.C.3704).

# VIII. FALSE STATEMENTS CONCERNING HIGHWAY PROJECTS

This provision is applicable to all Federal-aid construction contracts and to all related subcontracts.

In order to assure high quality and durable construction in conformity with approved plans and specifications and a high degree of reliability on statements and representations made by engineers, contractors, suppliers, and workers on Federal-aid highway projects, it is essential that all persons concerned with the project perform their functions as

carefully, thoroughly, and honestly as possible. Willful falsification, distortion, or misrepresentation with respect to any facts related to the project is a violation of Federal law. To prevent any misunderstanding regarding the seriousness of these and similar acts, Form FHWA-1022 shall be posted on each Federal-aid highway project (23 CFR 635) in one or more places where it is readily available to all persons concerned with the project:

#### 18 U.S.C. 1020 reads as follows:

"Whoever, being an officer, agent, or employee of the United States, or of any State or Territory, or whoever, whether a person, association, firm, or corporation, knowingly makes any false statement, false representation, or false report as to the character, quality, quantity, or cost of the material used or to be used, or the quantity or quality of the work performed or to be performed, or the cost thereof in connection with the submission of plans, maps, specifications, contracts, or costs of construction on any highway or related project submitted for approval to the Secretary of Transportation; or

Whoever knowingly makes any false statement, false representation, false report or false claim with respect to the character, quality, quantity, or cost of any work performed or to be performed, or materials furnished or to be furnished, in connection with the construction of any highway or related project approved by the Secretary of Transportation; or

Whoever knowingly makes any false statement or false representation as to material fact in any statement, certificate, or report submitted pursuant to provisions of the Federal-aid Roads Act approved July 1, 1916, (39 Stat. 355), as amended and supplemented;

Shall be fined under this title or imprisoned not more than 5 years or both."

# IX. IMPLEMENTATION OF CLEAN AIR ACT AND FEDERAL WATER POLLUTION CONTROL ACT

This provision is applicable to all Federal-aid construction contracts and to all related subcontracts.

By submission of this bid/proposal or the execution of this contract, or subcontract, as appropriate, the bidder, proposer, Federal-aid construction contractor, or subcontractor, as appropriate, will be deemed to have stipulated as follows:

- 1. That any person who is or will be utilized in the performance of this contract is not prohibited from receiving an award due to a violation of Section 508 of the Clean Water Act or Section 306 of the Clean Air Act.
- 2. That the contractor agrees to include or cause to be included the requirements of paragraph (1) of this Section X in every subcontract, and further agrees to take such action as the contracting agency may direct as a means of enforcing such requirements.

### X. CERTIFICATION REGARDING DEBARMENT, SUSPENSION, INELIGIBILITY AND VOLUNTARY EXCLUSION

This provision is applicable to all Federal-aid construction contracts, design-build contracts, subcontracts, lower-tier subcontracts, purchase orders, lease agreements, consultant contracts or any other covered transaction requiring FHWA approval or that is estimated to cost \$25,000 or more – as defined in 2 CFR Parts 180 and 1200.

# 1. Instructions for Certification – First Tier Participants:

- a. By signing and submitting this proposal, the prospective first tier participant is providing the certification set out below.
- b. The inability of a person to provide the certification set out below will not necessarily result in denial of participation in this covered transaction. The prospective first tier participant shall submit an explanation of why it cannot provide the certification set out below. The certification or explanation will be considered in connection with the department or agency's determination whether to enter into this transaction. However, failure of the prospective first tier participant to furnish a certification or an explanation shall disqualify such a person from participation in this transaction.
- c. The certification in this clause is a material representation of fact upon which reliance was placed when the contracting agency determined to enter into this transaction. If it is later determined that the prospective participant knowingly rendered an erroneous certification, in addition to other remedies available to the Federal Government, the contracting agency may terminate this transaction for cause of default.

- d. The prospective first tier participant shall provide immediate written notice to the contracting agency to whom this proposal is submitted if any time the prospective first tier participant learns that its certification was erroneous when submitted or has become erroneous by reason of changed circumstances.
- e. The terms "covered transaction," "debarred," "suspended," "ineligible," "participant," "person," "principal," and "voluntarily excluded," as used in this clause, are defined in 2 CFR Parts 180 and 1200. "First Tier Covered Transactions" refers to any covered transaction between a grantee or subgrantee of Federal funds and a participant (such as the prime "Lower Tier Covered or general contract). Transactions" refers to any covered transaction under a First Tier Covered Transaction (such as subcontracts). "First Tier Participant" refers to the participant who has entered into a covered transaction with a grantee or subgrantee of Federal funds (such as the prime or general contractor). "Lower Tier Participant" refers any participant who has entered into a covered transaction with a First Tier Participant or other Lower Tier Participants (such as subcontractors and suppliers).
- f. The prospective first tier participant agrees by submitting this proposal that, should the proposed covered transaction be entered into, it shall not knowingly enter into any lower tier covered transaction with a person who is debarred, suspended, declared ineligible, or voluntarily excluded from participation in this covered transaction, unless authorized by the department or agency entering into this transaction.
- g. The prospective first tier participant further agrees by submitting this proposal that it will include the clause titled "Certification Regarding Debarment, Suspension, Ineligibility and Voluntary Exclusion-Lower Tier Covered Transactions," provided by the department or contracting agency, entering into this covered transaction, without modification, in all lower tier covered transactions and in all solicitations for lower tier covered transactions exceeding the \$25,000 threshold.
- h. A participant in a covered transaction may rely upon a certification of a prospective participant in a lower tier covered transaction that is not debarred, suspended, ineligible, or voluntarily excluded from the covered transaction, unless it knows that the

- certification is erroneous. A participant is responsible for ensuring that its principals are not suspended, debarred, or otherwise ineligible to participate in covered transactions. To verify the eligibility of its principals, as well as the eligibility of any lower tier prospective participants, each participant may, but is not required to, check the Excluded Parties List System website (https://www.epls.gov/), which is compiled by the General Services Administration.
- i. Nothing contained in the foregoing shall be construed to require the establishment of a system of records in order to render in good faith the certification required by this clause. The knowledge and information of the prospective participant is not required to exceed that which is normally possessed by a prudent person in the ordinary course of business dealings.
- j. Except for transactions authorized under paragraph (f) of these instructions, if a participant in a covered transaction knowingly enters into a lower tier covered transaction with a person who is suspended, debarred, ineligible, or voluntarily excluded from participation in this transaction, in addition to other remedies available to the Federal Government, the department or agency may terminate this transaction for cause or default.

\* \* \* \* \*

- 2. Certification Regarding Debarment, Suspension, Ineligibility and Voluntary Exclusion First Tier Participants:
- a. The prospective first tier participant certifies to the best of its knowledge and belief, that it and its principals:
- (1) Are not presently debarred, suspended, proposed for debarment, declared ineligible, or voluntarily excluded from participating in covered transactions by any Federal department or agency;
- (2) Have not within a three-year period preceding this proposal been convicted of or had a civil judgment rendered against them for commission of fraud or a criminal offense in connection with obtaining, attempting to obtain, or performing a public (Federal, State or local) transaction or contract under a public transaction; violation of Federal or State antitrust statutes or commission of embezzlement, theft, forgery, bribery, falsification or destruction of records, making false statements, or receiving stolen property;

- (3) Are not presently indicted for or otherwise criminally or civilly charged by a governmental entity (Federal, State or local) with commission of any of the offenses enumerated in paragraph (a)(2) of this certification; and
- (4) Have not within a three-year period preceding this application/proposal had one or more public transactions (Federal, State or local) terminated for cause or default.
- b. Where the prospective participant is unable to certify to any of the statements in this certification, such prospective participant shall attach an explanation to this proposal.

# 2. Instructions for Certification - Lower Tier Participants:

(Applicable to all subcontracts, purchase orders and other lower tier transactions requiring prior FHWA approval or estimated to cost \$25,000 or more - 2 CFR Parts 180 and 1200)

- a. By signing and submitting this proposal, the prospective lower tier is providing the certification set out below.
- b. The certification in this clause is a material representation of fact upon which reliance was placed when this transaction was entered into. If it is later determined that the prospective lower tier participant knowingly rendered an erroneous certification, in addition to other remedies available to the Federal Government, the department, or agency with which this transaction originated may pursue available remedies, including suspension and/or debarment.
- c. The prospective lower tier participant shall provide immediate written notice to the person to which this proposal is submitted if at any time the prospective lower tier participant learns that its certification was erroneous by reason of changed circumstances.
- d. The terms "covered transaction," "debarred," "suspended," "ineligible," "participant," "person," "principal," and "voluntarily excluded," as used in this clause, are defined in 2 CFR Parts 180 and 1200. You may contact the person to which this proposal is submitted for assistance in obtaining a copy of those regulations. "First Tier Covered Transactions" refers to any covered transaction between a grantee or

- subgrantee of Federal funds and a participant (such as the prime or general contract). "Lower Tier Covered Transactions" refers to any covered transaction under a First Tier Covered Transaction (such as subcontracts). "First Tier Participant" refers to the participant who has entered into a covered transaction with a grantee or subgrantee of Federal funds (such as the prime or general contractor). "Lower Tier Participant" refers any participant who has entered into a covered transaction with a First Tier Participant or other Lower Tier Participants (such as subcontractors and suppliers).
- e. The prospective lower tier participant agrees by submitting this proposal that, should the proposed covered transaction be entered into, it shall not knowingly enter into any lower tier covered transaction with a person who is debarred, suspended, declared ineligible, or voluntarily excluded from participation in this covered transaction, unless authorized by the department or agency with which this transaction originated.
- f. The prospective lower tier participant further agrees by submitting this proposal that it will include this clause titled "Certification Regarding Debarment, Suspension, Ineligibility and Voluntary Exclusion-Lower Tier Covered Transaction," without modification, in all lower tier covered transactions and in all solicitations for lower tier covered transactions exceeding the \$25,000 threshold.
- g. A participant in a covered transaction may rely upon a certification of a prospective participant in a lower tier covered transaction that is not debarred, suspended, ineligible, or voluntarily excluded from the covered transaction, unless it knows that the certification is erroneous. A participant is responsible for ensuring that its principals are not suspended, debarred, or otherwise ineligible to participate in covered transactions. To verify the eligibility of its principals, as well as the eligibility of any lower tier prospective participants, each participant may, but is not required to, check the Excluded Parties List System website (https://www.epls.gov/), which is compiled by the General Services Administration.
- h. Nothing contained in the foregoing shall be construed to require establishment of a system of records in order to render in good faith the certification required by this clause. The knowledge and information of participant is not required to exceed that which is normally possessed by a prudent person in the ordinary course of business dealings.

i. Except for transactions authorized under paragraph e of these instructions, if a participant in a covered transaction knowingly enters into a lower tier covered transaction with a person who is suspended, debarred, ineligible, or voluntarily excluded from participation in this transaction, in addition to other remedies available to the Federal Government, the department or agency with which this transaction originated may pursue available remedies, including suspension and/or debarment.

\* \* \* \* \*

## Certification Regarding Debarment, Suspension, Ineligibility and Voluntary Exclusion--Lower Tier Participants:

- 1. The prospective lower tier participant certifies, by submission of this proposal, that neither it nor its principals is presently debarred, suspended, proposed for debarment, declared ineligible, or voluntarily excluded from participating in covered transactions by any Federal department or agency.
- 2. Where the prospective lower tier participant is unable to certify to any of the statements in this certification, such prospective participant shall attach an explanation to this proposal.

\* \* \* \* \*

# XI. CERTIFICATION REGARDING USE OF CONTRACT FUNDS FOR LOBBYING

This provision is applicable to all Federal-aid construction contracts and to all related subcontracts which exceed \$100,000 (49 CFR 20).

- 1. The prospective participant certifies, by signing and submitting this bid or proposal, to the best of his or her knowledge and belief, that:
- a. No Federal appropriated funds have been paid or will be paid, by or on behalf of the undersigned, to any person for influencing or attempting to influence an officer or employee of any Federal agency, a Member of Congress, an officer or employee of Congress, or an employee of a Member of Congress in connection with the awarding of any Federal contract, the making of any Federal grant, the making of any Federal loan, the entering into of any cooperative agreement, and the extension, continuation, renewal, amendment, or

modification of any Federal contract, grant, loan, or cooperative agreement.

- b. If any funds other than Federal appropriated funds have been paid or will be paid to any person for influencing or attempting to influence an officer or employee of any Federal agency, a Member of Congress, an officer or employee of Congress, or an employee of a Member of Congress in connection with this Federal contract, grant, loan, or cooperative agreement, the undersigned shall complete and submit Standard Form-LLL, "Disclosure Form to Report Lobbying," in accordance with its instructions.
- 2. This certification is a material representation of fact upon which reliance was placed when this transaction was made or entered into. Submission of this certification is a prerequisite for making or entering into this transaction imposed by 31 U.S.C. 1352. Any person who fails to file the required certification shall be subject to a civil penalty of not less than \$10,000 and not more than \$100,000 for each such failure.
- 3. The prospective participant also agrees by submitting its bid or proposal that the participant shall require that the language of this certification be included in all lower tier subcontracts, which exceed \$100,000 and that all such recipients shall certify and disclose accordingly.

ATTACHMENT A - EMPLOYMENT AND MATERIALS PREFERENCE FOR APPALACHIAN DEVELOPMENT HIGHWAY SYSTEM OR APPALACHIAN LOCAL ACCESS ROAD CONTRACTS

This provision is applicable to all Federal-aid projects funded under the Appalachian Regional Development Act of 1965.

- 1. During the performance of this contract, the contractor undertaking to do work which is, or reasonably may be, done as on-site work, shall give preference to qualified persons who regularly reside in the labor area as designated by the DOL wherein the contract work is situated, or the subregion, or the Appalachian counties of the State wherein the contract work is situated, except:
- a. To the extent that qualified persons regularly residing in the area are not available.
- b. For the reasonable needs of the contractor to employ supervisory or specially experienced

personnel necessary to assure an efficient execution of the contract work.

- c. For the obligation of the contractor to offer employment to present or former employees as the result of a lawful collective bargaining contract, provided that the number of nonresident persons employed under this subparagraph (1c) shall not exceed 20 percent of the total number of employees employed by the contractor on the contract work, except as provided in subparagraph (4) below.
- 2. The contractor shall place a job order with the State Employment Service indicating (a) the classifications of the laborers, mechanics and other employees required to perform the contract work, (b) the number of employees required in each classification, (c) the date on which the participant estimates such employees will be required, and (d) any other pertinent information required by the State Employment Service to complete the job order form. The job order may be placed with the State Employment Service in writing or by telephone. If during the course of the contract work, the information submitted by the contractor in the original job order is substantially modified, the participant shall promptly notify the State Employment Service.
- 3. The contractor shall give full consideration to all qualified job applicants referred to him by the State Employment Service. The contractor is not required to grant employment to any job applicants who, in his opinion, are not qualified to perform the classification of work required.
- 4. If, within one week following the placing of a job order by the contractor with the State Employment Service, the State Employment Service is unable to refer any qualified job applicants to the contractor, or less than the number requested, the State Employment Service will forward a certificate to the contractor indicating the unavailability of applicants. Such certificate shall be made a part of the contractor's permanent project records. Upon receipt of this certificate, the contractor may employ persons who do not normally reside in the labor area to fill positions covered by the certificate, notwithstanding the provisions of subparagraph (1c) above.
- 5. The provisions of 23 CFR 633.207(e) allow the contracting agency to provide a contractual preference for the use of mineral resource materials native to the Appalachian region.

6. The contractor shall include the provisions of Sections 1 through 4 of this Attachment A in every subcontract for work which is, or reasonably may be, done as on-site work.

#### ATTACHMENT B

# LOUISIANA DEPARTMENT OF TRANSPORTATION AND DEVELOPMENT

# REQUIRED CONTRACT PROVISIONS FOR DBE PARTICIPATION IN FEDERAL AID DESIGN-BUILD CONTRACTS (DBE GOAL PROJECT)

- **A. AUTHORITY AND DIRECTIVE:** The Code of Federal Regulations, Title 49, Part 26 (49 CFR Part 26) as amended and the Louisiana Department of Transportation and Development's (DOTD) Disadvantaged Business Enterprise (DBE) Program are hereby made a part of and incorporated by this reference into this contract. Copies of these documents are available, upon request, from DOTD Compliance Programs Office, P.O. Box 94245, Baton Rouge, LA 70804-9245.
- **B. POLICY:** It is the policy of the DOTD that it shall not discriminate on the basis of race, color, national origin, or sex in the award of any United States Department of Transportation (US DOT) financially assisted contracts or in the administration of its DBE program or the requirements of 49 CFR Part 26. The DOTD shall take all necessary and reasonable steps under 49 CFR Part 26 to ensure nondiscrimination in the award and administration of US DOT assisted contracts. The DBE program, as required by 49 CFR Part 26 and as approved by US DOT, is incorporated by reference in this agreement. Implementation of this program is a legal obligation and failure to carry out its terms shall be treated as a violation of this agreement. Upon notification of failure to carry out the approved DBE program, the US DOT may impose sanctions as provided for under 49 CFR Part 26 and may in appropriate cases, refer the matter for enforcement under 18 U.S.C. 1001 and/or the Program Fraud Civil Remedies Act of 1986 (31 U.S.C.3801 et seq.).
- **C. DBE OBLIGATION:** The design-builder, subrecipient or subcontractor shall not discriminate on the basis of race, color, national origin, or sex in the performance of this contract. The design-builder shall carry out applicable requirements of 49 CFR Part 26 in the award and administration of US DOT assisted contracts. Failure by the design-builder to carry out these requirements is a material breach of this contract, which may result in the termination of this contract or such other remedy as the DOTD deems appropriate.

The preceding policy and DBE obligation shall apply to this design-build contract and shall be included in the requirements of any subcontract. Failure to carry out the requirements set forth therein shall constitute a breach of contract and, after notification by DOTD, may result in termination of the contract, a deduction from the contract funds due or to become due the design-builder or other such remedy as DOTD deems appropriate. The design-builder is encouraged to use the services offered by banks in the community which are owned and controlled by minorities or women when feasible and beneficial. The term DBE is inclusive of women business enterprises (WBE) and all obligations applicable to DBE shall apply to firms certified and listed as WBE.

- **D. FAILURE TO COMPLY WITH DBE REQUIREMENTS:** The design-builder that is awarded this contract and all subcontractors are hereby advised that failure to carry out the requirements set forth above and in Section G shall constitute a breach of contract and, after notification by DOTD may result in action taken by DOTD as specified in Heading G(6) below. Failure to comply with the DBE requirements shall include but not be limited to failure to meet the established goal and/or failure to submit documentation of good faith efforts; failure to exert a reasonable good faith effort (as determined by DOTD) to meet established goals; and failure to realize the DBE participation set forth on approved Form CS-6AAA (DB) and attachments. The utilization of DBE is in addition to all other equal opportunity requirements of the contract. The design-builder shall include the provisions in Sections B, C and D of these provisions in subcontracts so that such provisions will be binding upon each subcontractor, regular dealer, manufacturer, consultant, or service agency.
- **E. ELIGIBILITY OF DBE:** The DOTD maintains a current list containing the names of firms that have been certified as eligible to participate as DBE on US DOT assisted contracts. This list is not an endorsement of the quality of performance of the firm but is simply an acknowledgment of the firm's eligibility as a DBE. Only DBE listed on this list may be utilized to meet the established DBE goal for these projects.
- **F. COUNTING DBE PARTICIPATION TOWARD DBE GOALS:** DBE participation toward attainment of the goal will be credited on the basis of total subcontract prices agreed to between the design-builder and subcontractors for the work or portions of work being sublet as reflected on Form CS-6AAA (DB) and attachments, in accordance with the DOTD DBE Program, and the following criteria.
  - (1) Credit will only be given for use of DBE that are certified by the Louisiana Unified Certification Program. Certification of DBE by other agencies is not recognized.
  - (2) The total value of subcontracts awarded for construction and services to an eligible DBE is counted toward the DBE goal provided the DBE performs a commercially useful function. The design-builder is responsible for ensuring that the goal is met using DBE that perform a commercially useful function.

The design-builder shall operate in a manner consistent with the guidelines set forth in the DOTD DBE Program. A commercially useful function is performed when a DBE is responsible for the execution of a distinct element of work by actually managing, supervising, and performing the work in accordance with standard industry practices except when such practices are inconsistent with 49 CFR Part 26 as amended, and the DOTD DBE Program, and when the DBE receives due compensation as agreed upon for the work performed. To determine whether a DBE is performing a commercially useful function, the DOTD shall evaluate the work subcontracted in accordance with the DOTD DBE Program, industry practices and other relevant factors. When an arrangement between the design-builder and the DBE represents standard industry practice, if such arrangement erodes the ownership, control or independence of the DBE, or fails to meet the

commercially useful function requirement, the design-builder will not receive credit toward the goal.

- (3) A DBE design builder may count only the contract amount toward DBE participation for work he/she actually performs and for which he/she is paid. Any subcontract amounts awarded to certified DBE by a DBE prime will also be credited toward DBE participation provided the DBE subcontractor performs a commercially useful function.
- (4) A design-builder may count toward the DBE goal 100 percent of verified delivery fees paid to a DBE trucker. The DBE trucker must manage and supervise the trucking operations with its own employees and use equipment owned by the DBE trucker. No credit will be counted for the purchase or sale of material hauled unless the DBE trucker is also a DOTD certified DBE supplier. No credit will be counted unless the DBE trucker is an approved subcontractor.
- (5) A design-builder may count toward the DBE goal that portion of the dollar value with a joint venture equal to the percentage of the ownership and control of the DBE partner in the joint venture. Such crediting is subject to a favorable DOTD review of the joint venture agreement. The joint venture agreement shall include a detailed breakdown of the following:
- a. Contract responsibility of the DBE for specific items of work.
- b. Capital participation by the DBE.
- c. Specific equipment to be provided to the joint venture by the DBE.
- d. Specific responsibilities of the DBE in the control of the joint venture.
- e. Specific manpower and skills to be provided to the joint venture by the DBE.
- f. Percentage distribution to the DBE of the projected profit or loss incurred by the joint venture.
- (6) A design-builder may count toward the DBE goal only expenditures for materials and supplies obtained from DBE suppliers and manufacturers in accordance with the following:
- a. The DBE supplier assumes actual and contractual responsibility for the provision of materials and supplies.
- b. The design-builder may count 100 percent of expenditures made to a DBE manufacturer provided the DBE manufacturer operates or maintains a factory or establishment that produces on the premises the materials or supplies obtained by the design-builder.
- c. The design-builder may count 60 percent of the expenditures to DBE suppliers who are regular dealers but not manufacturers, provided the DBE supplier performs a

- commercially useful function in the supply process including buying the materials or supplies, maintaining an inventory, and selling materials regularly to the public. Dealers in bulk items such as steel, cement, aggregates and petroleum products are not required to maintain items in stock, but they must own or operate distribution equipment. The DBE supplier shall be certified as such by DOTD.
- d. A DBE may not assign or lease portions of its supply, manufactured product, or service agreement without the written approval of the DOTD.
- (7) A design-builder may count toward the DBE goal reasonable expenditures to DBE firms including fees and commissions charged for providing a bona fide service; fees charged for hauling materials unless the delivery service is provided by the manufacturer or regular dealer as defined above; and fees and commissions for providing any bonds or insurance specifically required for the performance of the contract.
- (8) The design-builder will not receive credit if the design-builder makes direct payment to the material supplier. However, it may be permissible for a material supplier to invoice the design-builder and DBE jointly and be paid by the design-builder making remittance to the DBE firm and material supplier jointly. Prior approval by DOTD is required.
- (9) The design-builder will not receive credit toward the DBE goal for any subcontracting arrangement contrived to artificially inflate the DBE participation.
- **G. DOCUMENTATION AND PROCEDURE:** This project has specific DBE goal requirements set forth in the design-build contract. The design-builder hereby certifies that:
  - (1) The goal for DBE participation prescribed in the design-build contract shall be met or exceeded and arrangements will be made with certified DBE or good faith efforts made to meet the goal will be demonstrated.
  - (2) Affirmative actions have been taken to seek out and consider DBE as potential subcontractors. The design-builder shall contact DBE to solicit their interest, capability, and prices in sufficient time to allow them to respond effectively, and shall retain, on file, proper documentation to substantiate their good faith efforts
  - (3) Form CS-6AAA (DB) and "Attachment to Form CS-6AAA (DB)" shall be submitted by the design-builder at least 45 days prior to the work being performed by each DBE performing work under the contract. Submittals **must** be entered online at <a href="http://www.dotd.la.gov/administration/compliance/cs6aaa/home.aspx">http://www.dotd.la.gov/administration/compliance/cs6aaa/home.aspx</a> within 45 days of the subcontractor starting work. If necessary, the Good Faith Efforts Documentation Form will also be filled out online at this time. Once reviewed and after the Form CS-6AAA (DB) and attachments are approved, an email will be sent back to the design-builder to obtain the required signatures. After signatures are obtained, the original forms must then be received by the DOTD Compliance Programs Office within 30 days of the subcontractor starting work.

### Louisiana Department of Transportation and Development

FHWA Goal Project 49 CFR Part 26

- a. The names of DBE subcontractors that will actually participate in meeting the contract goal; and
- b. A complete description of the work to be performed by the DBE; and
- c. The total dollar value of work that can be credited toward the contract goal; and
- d. Any assistance to be provided to the DBE; and
- e. The original signature of each DBE and the design-builder attesting that negotiations are in progress and that it is the intention of the parties to enter into a subcontract within 30 calendar days.

It shall be the design-builder's responsibility to ascertain the certification status of designated DBEs. The certification status will be determined as of the date of submission of Form CS-6AAA (DB) and attachments. An extension of time for submittal of Form CS-6AAA (DB) and attachments will not be granted. Questionable technical points will be cleared with the DOTD Compliance Programs Office within the time period allowed. If the documentation required is not provided in the time and manner specified, DOTD will take the actions specified in Heading (6) below.

(4) If the design-builder is not able to meet the DBE goal, the DBE firms that can meet a portion of the goal shall be listed on the form CS-6AAA (DB). Form CS-6AAA (DB) and attachments shall be completed and submitted in accordance with Heading (3) above. Form CS-6AAA (DB) shall indicate the DBE participation which has been secured along with documentation of good faith efforts. The design-builder shall document and submit justification stating why the goal could not be met and demonstrate the good faith efforts as shown in Section J.

For consideration, good faith efforts shall include the requirements listed in these provisions as well as other data the contractor feels is relevant.

- (5) Form CS-6AAA (DB) and attachments, and documentation of good faith efforts, when appropriate, will be reviewed by DOTD. The information provided shall be accurate and complete.
- (6) Unless good faith efforts is established, a design-builder's failure, neglect, or refusal to submit Form CS-6AAA (DB) and attachments committing to meet or exceed the DBE goal within the specified time frame shall constitute a breach of contract and, after notification by\_DOTD, may result in termination of the contract; a deduction from the contract due or to become due the design-builder; or other such remedy as DOTD deems appropriate. The DOTD DBE Oversight Committee will review the design-builder's reasons for not meeting these DBE Provisions and make a determination.
- (7) The design-builder has the right to appeal the DOTD's findings and rulings to the DOTD Chief Engineer. The design-builder may present information to clarify the

previously submitted documentation. The decision rendered by the DOTD Chief Engineer will be administratively final. There shall be no appeal to the US DOT.

### H. POST AWARD COMPLIANCE

- (1) If the contract is awarded and subsequently executed, such award and execution will not relieve the design-builder of the responsibility to continue exerting good faith efforts. The design-builder shall submit documentation of good faith efforts <a href="http://www.dotd.la.gov/administration/compliance/cs6aaa/home.aspx">http://www.dotd.la.gov/administration/compliance/cs6aaa/home.aspx</a> with requests to sublet prior to approval of subcontracting work being performed on the project.
- (2) The design-builder shall establish a program which will effectively promote increased participation by DBE in the performance of contracts and subcontracts. The design-builder shall also designate and make known to the DOTD a liaison officer who will be responsible for the administration of the design-builder's DBE program.
- (3) The design-builder shall enter into subcontracts or written agreements with the DBE identified on Form CS-6AAA (DB) and attachments for the kind and amount of work specified. The subcontracting requirements of the contract will apply. The design-builder shall submit copies of subcontracts or agreements with DBE to DOTD upon request.
- (4) The design-builder shall keep each DBE informed of the construction progress schedule and allow each DBE adequate time to schedule work, stockpile materials, and otherwise prepare for the subcontract work.
- (5) At any point during the project when it appears that the scheduled amount of DBE participation may not be achieved, the design-builder shall provide evidence demonstrating how the goal will be met.
- (6) If the design-builder is unable to demonstrate to the DOTD's satisfaction that it failed to achieve the scheduled DBE participation and that good faith efforts have been used to obtain the scheduled contract participation, the DOTD may withhold an amount equal to the difference between the DBE goal and the actual DBE participation achieved as damages.
- (7) When the DOTD has reason to believe the design-builder, subcontractor, or DBE may not be operating in compliance with the terms of these DBE provisions, to include, but not be limited to the encouragement of fronting, brokering, or not providing a commercially useful function, the DOTD will conduct an investigation of such activities with the cooperation of the parties involved. If the DOTD finds that any person or entity is not in compliance, the DOTD will notify such person or entity in writing as to the specific instances or matters found to be in noncompliance.

At the option of the DOTD, the person or entity may be allowed a specified time to correct

the deficiencies noted and to achieve compliance. In the event that the person or entity cannot achieve compliance, or fails or refuses to do so, the DOTD reserves the right to initiate action against the design-builder which may include but not be limited to terminating the contract; withholding payment equal to the shortfall amount until corrective action is taken; or other action the DOTD deems appropriate. The design-builder has the right to appeal the DOTD's finding and rulings to the DOTD Chief Engineer. The decision rendered by the DOTD Chief Engineer will be administratively final.

The design-builder may present additional information to clarify that previously submitted. Any new information not included in the original submittal will not be used in the final determination. The decision rendered by the DOTD Chief Engineer will be administratively final.

- To ensure that the obligations under subcontracts awarded to subcontractors are met, the DOTD will review the design-builder's efforts to promptly pay subcontractors for work performed in accordance with the executed subcontracts. The design-builder shall promptly pay subcontractors and suppliers, including DBE, their respective subcontract amount within 14 calendar days after the design-builder receives payment from DOTD for the work satisfactorily performed by the subcontractors in accordance with Louisiana Revised Statute 9:2784. The design-builder shall provide the DBE with a full accounting of any deductions made from the DBE's payment at the time the check is delivered. Retainage may not be held by the design-builder. Delay or postponement of payment to the subcontractor may be imposed by the design-builder only when there is evidence that the subcontractor has failed to pay its labor force and suppliers for materials received and used on the project. Delay or postponement of payment must have written approval by the Project Manager. Failure to promptly pay subcontractors or to release subcontractors' retainage shall constitute a breach of contract and after notification by the DOTD may result in (1) a deduction from the contract funds due or to become due the design-builder, (2) disqualification of a design-builder as a proposer or bidder on future projects, or (3) any other such remedy under the contract as DOTD deems appropriate. All subcontracting agreements made by the design-builder shall include the current payment to subcontractors' provisions as incorporated in the contract. All disputes between designbuilders and subcontractors relating to payment of completed work or retainage shall be referred to the DBE Oversight Committee. Members of the DBE Oversight Committee are: a designee by the Chief Engineer; the DOTD Compliance Programs Director; and an FHWA Division Representative.
- (9) The design-builder shall submit DOTD Forms OMF-1A (DB), Request to Sublet and OMF-2A (DB), Subcontractor's EEO Certification. These forms shall be approved by DOTD before any subcontract work is performed.
- (10) DOTD reserves the right to withhold any payment from the design-builder when it is determined that a DBE is not performing a commercially useful function or that achievement of the goal is in jeopardy. Payment may be withheld in the amount of the

DBE goal that is in jeopardy until either the design-builder submits to DOTD a revised plan for achieving the contract goal and the plan is approved, or the DBE goal amount in question has been met.

(11) The DOTD will monitor the design-builder's DBE involvement during the contract, the level of effort by the design-builder in meeting or exceeding the goal requirements in the contract, the design-builder's attempts to do so, and the efforts in soliciting such involvement. If, at the completion of the project, the design-builder has failed to meet the DBE goal and has not demonstrated good faith efforts or obtained a waiver or reduction of the goal, DOTD will withhold an amount equal to the difference between the DBE goal and the actual DBE participation achieved as damages.

### I. SUBSTITUTIONS OF DBE FIRMS

- (1) The design-builder shall conform to the scheduled amount of DBE participation.
- (2) Contract work designated to be performed by the DBE on Form CS-6AAA (DB) and attachments shall be performed by the designated DBE or DOTD approved substitute. Substitutions of named DBE shall be approved in writing by the DOTD Compliance Programs Section. Substituted DBE shall not commence work until the design-builder is able to demonstrate that the listed DBE is unable to perform because of default, overextension on other jobs, or other acceptable justification. It is not intended that a design-builder's ability to negotiate a more advantageous contract with another subcontractor be considered a valid basis for change. Substitution of DBE will be allowed only when the DBE is unable to perform due to default, overextension on other jobs, or other similar justification. Evidence of good faith efforts exerted by the design-builder shall be submitted to DOTD for approval. Work eliminated from the project will not diminish the design-builder's DBE participation.
- (3) Under no circumstances will a design-builder perform work originally designated to be performed by a DBE without prior written approval from the DOTD Compliance Programs Section.
- (4) When a listed DBE is unwilling or unable to perform the items of work specified in the Form CS-6AAA (DB) and attachments, the design-builder shall immediately notify the DOTD Compliance Programs Section.

When a design-builder's request to be relieved of the obligation to use the named DBE results in a DBE Goal shortfall, the design-builder shall immediately take steps to obtain another certified DBE to perform an equal amount of allowable credit work or make documented good faith efforts to do so. The new DBE's name and designated work shall be submitted to the DOTD for approval using Form OMF-1A, Request to Sublet, prior to proceeding with the work.

If the design-builder is unable to replace a defaulting DBE with another DBE for the applicable work, a good faith effort shall be made to subcontract other work to DBE for the purpose of meeting the goal. The DOTD Compliance Programs Section will determine if the design-builder made an acceptable good faith effort in awarding work to DBE firms. Any disputes concerning good faith efforts will be referred to the DBE Oversight Committee. The DOTD Compliance Programs Section may allow a waiver or adjustment of the goal as may be appropriate, depending on individual project circumstances.

- J. GOOD FAITH EFFORTS: Good faith efforts are required by the design-builder when the DBE goals established for a contract are not met, or at any time during the contract when achievement of the DBE goal is in jeopardy. It is the design-builder's responsibility to provide sufficient evidence for DOTD to ascertain the efforts made. The design-builder shall demonstrate good faith efforts to maximize participation by DBE during the life of the contract. Good faith efforts include personal contacts, follow-ups and earnest negotiations with DBE. DOTD will consider, at a minimum, the following efforts as relevant, although this listing is not exclusive or exhaustive and other factors and types of efforts may be relevant:
  - (1) Efforts made to select portions of the work to be performed by DBE in order to increase the likelihood of achieving the stated goal. It is the design-builder's responsibility to make a sufficient portion of the work available to subcontractors and suppliers and to select those portions of work or materials consistent with the availability of DBE subcontractors and suppliers to assure meeting the goal for DBE participation. Selection of portions of work are required to at least equal the DBE goal in the contract.
  - (2) Written notification at least 14 calendar days prior to the electronic submission of Form CS6-AAA (DB) and attachments, as required in Heading G(3), which solicits a reasonable number of DBE interested in participation in the contract as a subcontractor, regular dealer, manufacturer, or consultant for specific items of work. The design-builder shall provide notice to a reasonable number of DBE that their interest in the contract is being solicited, with sufficient time to allow the DBE to participate effectively. The design-builder shall seek DBE in the same geographic area from which it generally seeks subcontractors for a given project. If the design-builder cannot meet the goal using DBE from the normal area, the design-builder shall expand its search to a wider geographic area.
  - (3) Demonstrated efforts made to negotiate in good faith with interested DBE for specific items of work include:
  - a. The names, addresses and telephone numbers of DBE contacted. The dates of initial contact and whether initial solicitations of interest were followed-up personally, by mail, or by phone to determine the DBE interest.
  - b. A description of the information provided to DBE regarding the nature of the work, the plans and specifications and estimated quantities for portions of the work to be performed.

- c. A statement of why additional agreements with DBE were not reached.
- d. Documentation of each DBE contacted but rejected and the reasons for rejection. All bids and quotations received from DBE subcontractors whether verbal or written, and the design-builder's efforts to negotiate a reasonable price shall be submitted. Rejecting a DBE's bid because it was not the lowest quotation received will not be a satisfactory reason without an acceptable explanation of how it was determined to be unreasonable. A statement that the DBE's quotation was more than the design-builder's price proposal for an item or items will not be acceptable.
- e. Copies of all bids and quotations received from DBE subcontractors and an explanation of why they were not used.
- f. Scheduling meetings to discuss proposed work or to walk the job-site with DBE.
- g. Informing DBE of any pre-bid conferences scheduled by the DOTD.
- h. Assisting DBE in obtaining bonding, insurance, or lines of credit required by the design-builder.
- i. Evidence of DBE contacted but rejected as unqualified, accompanied by a reason for rejection based on a thorough investigation of the DBEs capabilities.
- j. Any additional information not included above which would aid the DOTD in evaluation of the design-builder's good faith efforts.
- (4) The following are examples of actions that <u>will not</u> be accepted as justification by the design-builder for failure to meet DBE contract goals:
- a. Failure to contract with a DBE solely because the DBE was unable to provide performance and/or payment bonds.
- b. Rejection of a DBE bid or quotation based on price alone.
- c. Failure to contract with a DBE because the DBE will not agree to perform items of work at the unit price bid.
- d. Failure to contract with a DBE because the design-builder normally would perform all or most of the work in the contract.
- e. Rejection of a DBE as unqualified without sound reasons based on a thorough investigation of their capabilities.
- f. Failure to make more than mail solicitations.
- **K. RECORD KEEPING REQUIREMENTS:** The design-builder shall keep such records as are necessary for the DOTD to determine compliance with the DBE contract obligations. These records shall include the names of subcontractors, including DBE; copies of subcontracts; the type of work being performed; documentation such as canceled checks and paid invoices verifying payment for work, services, and procurement; and documentation of correspondence, verbal contacts, telephone calls, and other efforts to obtain services of DBE. When requested, the design-

## **Louisiana Department of Transportation and Development**

FHWA Goal Project 49 CFR Part 26

builder shall submit all subcontracts and other financial transactions executed with DBE in such form, manner and content as prescribed by DOTD. The DOTD reserves the right to investigate, monitor and/or review actions, statements, and documents submitted by any design-builder, subcontractor, or DBE.

L. REPORTING REQUIREMENTS: The design-builder shall submit monthly reports on DBE involvement. At the conclusion of each month the design-builder shall submit the Form CP-1A (DB), DESIGN-BUILDER'S MONTHLY DBE PARTICIPATION, to the project manager to verify actual payments to DBE for the previous month's reporting period. These reports will be required until all DBE subcontracting activity is complete or the DBE Goal has been achieved. Reports are required regardless of whether or not DBE activity has occurred in the monthly reporting period.

Upon completion of all DBE participation, the design-builder shall submit the Form CP-2A (DB), DBE FINAL REPORT, to the DOTD Compliance Programs Section with a copy to the project manager detailing all DBE subcontract payments. When the actual amount paid to DBE is less than the subcontract amount, a complete explanation of the difference is required. If the DBE goal is not met, documentation supporting good faith efforts shall be submitted. Failure to submit the required reports will result in the withholding of payments to the design-builder until the reports are submitted. All payments due subcontractors which affect DBE goal attainment, including retainage, shall be paid by the design-builder before the DOTD releases the final payment.

The DOTD reserves the right to conduct an audit of DBE participation prior to processing the final payment and at any time during the work.

M. APPLICABILITY OF PROVISIONS TO DBE DESIGN-BUILDERS: These provisions are applicable to all design-builders including each design-builder that is a DBE (DBE design-builder). If the DBE design-builder sublets any portion of the contract, the DBE design-builder shall comply with provisions regarding design-builder and subcontractor relationships. A DBE design-builder may count only the contract amount toward DBE participation for work that he/she actually performs and any amounts awarded to other certified DBE subcontractors that perform a commercially useful function.

S.P.# H.013897

### FORM CS-6AAA (DB)

#### DESIGN-BUILDER'S ASSURANCE OF DBE PARTICIPATION

**Contract Amount: \$** 

F.P.# H013897	DBE Goal Percentage		
Award Date:	DBE Goal Dollar Value: \$		
By its signature affixed hereto, the design-busituations exists (check only one box):	nilder assures the DOTD that one of the following		
☐ The project goal will be met or exc	eeded.		
☐ A portion of the project goal can documentation is attached. DBE G	n be met, as indicated below. Good faith effort Goal Participation Amount %		

The design-builder certifies that each firm listed is currently on the DBE list as maintained by DOTD and is certified for the items of work shown on the attachment(s). The design-builder having assured that the goal for DBE participation prescribed in the design-build contract will be met or exceeded, or that the portion of the DBE goal will be met or exceeded, attests that negotiations are in progress or complete and that a subcontract(s) will be executed with the firm(s) listed below within 30 calendar days.

NAME OF DBE FIRM(S)	INTENDED SUBCONTRACT PRICE <sup>1</sup>

<sup>1</sup>For suppliers list only the value of the subcontract that can be credited toward the DBE goal. This amount shall be equal to the amount shown for the supplier on the Attachment to Form CS-6AAA (DB). Details are listed on the attachment(s) to Form CS-6AAA (DB).

The design-builder assessed the capability and availability of named firm(s) and sees no impediment to prevent award of subcontract(s) as described on the attachments.

The design-builder shall evaluate the subcontract work or services actually performed by the DBE to ensure that a commercially useful function is being served in accordance with the Required Contract Provisions for DBE Participation in Federal Aid Construction Contracts. The design-builder understands that no credit toward the DBE goal will be allowed for DBE that do not

## **Louisiana Department of Transportation and Development**

FHWA Goal Project 49 CFR Part 26

perform a commercially useful function. The design-builder has a current copy of the DOTD DBE Program Implementation Guide which details the methods of operation that are acceptable on projects containing DBE goals. Copies of this guide may be obtained by calling the DOTD Compliance Programs Section at (225) 379-1382.

NAME OF DESIGN-BUILDER			
AUTHORIZED SIGNATURE			
TYPED OR PRINTED NAME			
TITLE			
DESIGN-BUILDER'S DBE LIAISON OFFICER (typed or printed name)			
PHONE NUMBER			
DATE	TAX ID#		

07/09

### Louisiana Department of Transportation and Development

FHWA Goal Project 49 CFR Part 26

### ATTACHMENT TO FORM CS-6AAA (DB)

Design-Builder shall submit a separate attachment for each DBE listed on Form CS-6AAA (DB).

S.P.# H.013897 / F.P.# H013897	
NAME OF DBE	
PHONE #	CONTACT PERSON:

Fully describe the work to be performed (furnish materials and install, labor only, supply only, manufacture, hauling, etc.), quantity, unit price, and dollar value for each item to be subcontracted to the DBE listed below.

QUANTITY/UNIT PRICE/DESCRIPTION OF WORK TO BE PERFORMED	\$ VALUE

Describe the types of assistance, if any, the design-builder will provide to any DBE on this project.

The design-builder and DBE subcontractor attest that a subcontract will be executed for the items of work listed above. The design-builder acknowledges that it will only receive credit toward the DBE goal if the subcontractor performs a commercially useful function. The DBE understands that it is responsible for performing a commercially useful function.

DBE SUBCONTRACTOR'S SIGNATURE	
TYPED OR PRINTED NAME	
TITLE	
DATE	TAX ID#
DESIGN-BUILDER'S SIGNATURE	
TYPED OR PRINTED NAME	
TITLE	
DATE	

07/09

# FORM CP-1A (DB) LOUISIANA DEPARTMENT OF TRANSPORTATION AND DEVELOPMENT DESIGN-BUILDER'S MONTHLY DBE PARTICIPATION

STATE PROJECT NO. H.013897	DESIGN-BUILDER:		
FEDERAL PROJECT NO. H013897			
ESTIMATE NO.	REPORT PERIOD:	TO	
DOTD CERTIFIED DBE SUBCONTRACTOR OR SUPPLIER	PERFORMED AND PAID S ESTIMATE PERIOD	AMOUNT PAID THIS MONTH <sup>1</sup>	TOTAL PAID TO DATE <sup>1</sup>
	·		_

This report covers the previous estimate period and shall be submitted to the Project Manager or the Project Manager's designated representative with the current month's pay estimate. Estimates will be withheld until the required form is submitted. Questions should be directed to the DOTD Compliance Programs Section at (225) 379-1382.

The Design-Builder certifies that the above amounts were paid to the listed DBEs and that documentation of these payments is available for inspection. Project Manager's designated representative has reviewed this form. (Signature of Project Manager or Project Manager's designated representative).

Authorized Signature	
Typed or Printed Name	
Title	
Phone No.	
Date	

07/09

<sup>&</sup>lt;sup>1</sup>For suppliers, list total amount paid and the 60 percent value counted toward the goal.

# FORM CP-2A (DB) LOUISIANA DEPARTMENT OF TRANSPORTATION AND DEVELOPMENT DBE FINAL REPORT

STATE PROJECT NO. H.013897	DBE GOAL AMOUNT:	\$	DESIGN-BUILDER:	
FEDERAL PROJECT NO. H013897	CONTRACT AMOUNT: \$		1	
PARISH(ES) East Baton Rouge	AWARD DATE:			
DOTD CERTIFIED DBE SUBCONTRACTOR OR SUPPLIER		WORK PERFORMED A	AND PAID	TOTAL DOLLAR AMOUNT PAID TO SUB OR SUPPLIER (60%)
This is to certify that \$ has been pa	id to Disadvantaged Busine	ss Enterprise Subcontractors/Suppliers li	sted above.	
	Authorized Signature			
	Typed or Printed Nam	e		
	Title			
	Date			
Parish or County	State of			
Subscribed and sworn to, before me, this	day of	, A.D. 2	20	
Notary	Public		_	
My commission expires:				
		07/09		

I-10 & I-12 College Dr Flyover Ramp DB Project RFP – Contract Documents Part 2 – DB Sections 100s Appendix 114A – Federal Requirements Appendix

#### **DBE GOOD FAITH EFFORT DOCUMENTATION (DB)**

The intent of this form is to document the good faith effort attempts made by the design-builder in soliciting DBE firms to meet the DBE project goal. Please note that the project goal will not be waived and the design-builder must make efforts to achieve the goal throughout the life of the contract.

Every work type where there is a certified DBE, the design-builder must submit the form as follows:

- 1 available DBE must contact 1 DBE
- 2-5 available DBEs must contact 3 DBEs minimum
- 6-7 available DBEs must contact 4 DBEs minimum
- 8-9 available DBEs must contact 5 DBEs minimum
- 10 or more available DBEs must contact 6 DBEs minimum

#### All information submitted on this form is subject to audit by the DBE Goal Committee

		Date Submitted:		-	
	State Project Number:	Parish:			
	Design-Builder Name:				
	Address:			_	
	City:	State:	Zip Code:		
	Contact Person:	Telephone Number:			
	Email Address:				
I cartify that the int	formation contained in this good	Project Goal Percentage: Commitment Percentage: Unattained Percentage: od faith effort documentation form is true a		et of my knowledge. I further u	nderstand that any willful falsification
		sult in appropriate sanctions which may in			
		Authorized Representative Signature:			
		Title:	Date:		

### DBE GOOD FAITH EFFORT DOCUMENTATION

Work Type Number Description	n of Work, Service or Material	DBE Firm Name		
Contact Name (First and Last)	ntact Name (First and Last) Contact Date		Contact Results	Bid Amount
1.				
2.				
3.				
Comments:				
Work Type Number Description	n of Work, Service or Material	DBE Firm Name		
Contact Name (First and Last)	Contact Date	Contact Method	Contact Results	Bid Amount
1.				
2.				
3.				
Comments:				
Work Type Number Description	n of Work, Service or Material	DBE Firm Name		
Contact Name (First and Last) Contact Date		Contact Method	Contact Results	Bid Amount
1.				
2.				
3.				
Comments:				

#### EXAMPLES OF GOOD FAITH EFFORT DOCUMENTATION

The following is a list of types of actions a design-builder should take when documenting good faith efforts. This list is not intended to be exclusive or exhaustive, nor are all the actions mandatory. Other factors or types of efforts may be relevant in appropriate cases.

**SOLICITATION /ADVERTISEMENT EFFORTS** - should include your efforts to solicit quotes, through all reasonable and available means, the interest of all certified firms who have the capability to perform the work of the contract. The design-builder should ensure that the requests are made within sufficient time to allow DBE firms to respond. The design-builder should take the initiative to contact firms which have indicated an interest in participating as a subcontractor/supplier.

**NEGOTIATION EFFORTS** - should include your efforts to make a portion of the project work available consistent with the availability and capabilities of our DBE firms in order to facilitate DBE participation. You are encouraged to break out contract work into smaller economically feasible subcontracts to ensure DBE participation. As a part of your negotiation you should make plans/specifications available to the DBE firms which have shown an interest in participating. When negotiating with DBE firms a design-builder should use good business judgment by considering price and capability, as well as, project goals. A design-builder is not expected to accept a price that is not reasonable and is excessive. Comparison figures should accompany your good faith effort submittal which supports the price differential.

**ASSISTANCE EFFORTS** - should include your efforts to assist DBE firms in obtaining bonding, lines of credit, insurance, equipment, materials, supplies or other project related assistance. Design-builders are encouraged to assist firms with independently securing/obtaining these resources. A design-builder may not provide these resources to the DBE firm, except in certain instances were joint checks are permissible with DOTD's prior approval. The level of assistance should be limited to referral sources, introductions, and making initial contacts with industry representatives on the DBE firm's behalf.

**ADDITIONAL EFFORTS** - could include any additional efforts to utilize the services of minority/women organizations, groups; local, state and federal business offices which provide assistance in the recruitment and placement of DBE firms. Utilizing the services offered by the department's DBE supportive services consultant for assistance with advertisement and recruitment efforts. Design-builders are encouraged to undertake and document any other efforts taken in their attempt to fulfill the project goal.

FHWA Goal Project 49 CFR Part 26

# Form OMF-1A (DB) DEPARTMENT OF TRANSPORTATION AND DEVELOPMENT REQUEST TO SUBLET AND EXTRACT OF SUBCONTRACT FOR FEDERAL-AID DESIGN-BUILD CONTRACTS

FEDERAL PROJECT NO. H013897  NAME OF PROJECT I-10 & I-12 College Dr Flyover Ramp Design-Build Project  Notes to design-builder: You may use the attachment if additional space is needed.  As design-builder of the above project, I request you consent to sublet the following items of work to to undersigned Subcontractor  Description of Work to be Performed  Subcontractor Price  I, as design-builder, understand and agree that the subcontract shall not relieve me of my liability under the contract and bonds, and that the subcontract work is a part of the work covered by a written agreement I have with the subcontractor which incorporates all requirements and pertinent provisions of the design-build contract, including but not limited to, on federal-aid projects, the Required Contract Provisions for Federal Aid Contracts, as required by 23 CFR 635.116(b), and the Required Contract Provisions for DBE Participation as required by 49 CP 26.13(b). The terms of this request shall be deemed and shall constitute a part of the written subcontract for the wolisted hereinabove.  DESIGN-BUILDER PHONE NO. FAX NO.  NAME OF OWNER (use only if company is a Sole Proprietorship)  ADDRESS LICENSE NO.									D	ATE:		
NAME OF PROJECT I-10 & I-12 College Dr Flyover Ramp Design-Build Project  Notes to design-builder: You may use the attachment if additional space is needed.  As design-builder of the above project, I request you consent to sublet the following items of work to tundersigned Subcontractor  Description of Work to be Performed  Subcontractor Price  I, as design-builder, understand and agree that the subcontract shall not relieve me of my liability under the contra and bonds, and that the subcontract work is a part of the work covered by a written agreement I have with the subcontractor which incorporates all requirements and pertinent provisions of the design-build contract, includir but not limited to, on federal-aid projects, the Required Contract Provisions for Federal Aid Contracts, as required by 23 CFR 635.116(b), and the Required Contract Provisions for DBE Participation as required by 49 Cf 26.13(b). The terms of this request shall be deemed and shall constitute a part of the written subcontract for the wo listed hereinabove.  DESIGN-BUILDER PHONE NO. FAX NO. NAME OF OWNER (use only if company is a Sole Proprietorship)	STATE P	ROJEC	T NO. <b>H.013</b>	897					_			<del></del>
Notes to design-builder: You may use the attachment if additional space is needed. As design-builder of the above project, I request you consent to sublet the following items of work to tundersigned Subcontractor  Description of Work to be Performed  Subcontractor Price  I, as design-builder, understand and agree that the subcontract shall not relieve me of my liability under the contra and bonds, and that the subcontract work is a part of the work covered by a written agreement I have with the subcontractor which incorporates all requirements and pertinent provisions of the design-build contract, includir but not limited to, on federal-aid projects, the Required Contract Provisions for Federal Aid Contracts, as required y 23 CFR 635.116(b), and the Required Contract Provisions for DBE Participation as required by 49 CF 26.13(b). The terms of this request shall be deemed and shall constitute a part of the written subcontract for the wo listed hereinabove.  DESIGN-BUILDER PHONE NO. FAX NO. PHONE NO. FAX NO. NAME OF OWNER (use only if company is a Sole Proprietorship)	FEDERA:	L PROJ	ECT NO. <b>H</b> 0	13897								
I, as design-builder, understand and agree that the subcontract shall not relieve me of my liability under the contra and bonds, and that the subcontract work is a part of the work covered by a written agreement I have with the subcontractor which incorporates all requirements and pertinent provisions of the design-build contract, includir but not limited to, on federal-aid projects, the Required Contract Provisions for Federal Aid Contracts, as required by 23 CFR 635.116(b), and the Required Contract Provisions for DBE Participation as required by 49 CF 26.13(b). The terms of this request shall be deemed and shall constitute a part of the written subcontract for the wollisted hereinabove.  DESIGN-BUILDER	Notes to d You may As design	lesign-b use the n-builde	ouilder: attachment if er of the abo	addition	al space	is nee	ded.	_			ng item	ns of work to t
and bonds, and that the subcontract work is a part of the work covered by a written agreement I have with the subcontractor which incorporates all requirements and pertinent provisions of the design-build contract, including but not limited to, on federal-aid projects, the Required Contract Provisions for Federal Aid Contracts, as required by 23 CFR 635.116(b), and the Required Contract Provisions for DBE Participation as required by 49 CF 26.13(b). The terms of this request shall be deemed and shall constitute a part of the written subcontract for the wollisted hereinabove.  DESIGN-BUILDER			<u>D</u>	escription	n of Wo	rk to b	e Performed					-
and bonds, and that the subcontract work is a part of the work covered by a written agreement I have with the subcontractor which incorporates all requirements and pertinent provisions of the design-build contract, including but not limited to, on federal-aid projects, the Required Contract Provisions for Federal Aid Contracts, as required by 23 CFR 635.116(b), and the Required Contract Provisions for DBE Participation as required by 49 CF 26.13(b). The terms of this request shall be deemed and shall constitute a part of the written subcontract for the wollisted hereinabove.  DESIGN-BUILDER												
and bonds, and that the subcontract work is a part of the work covered by a written agreement I have with the subcontractor which incorporates all requirements and pertinent provisions of the design-build contract, including but not limited to, on federal-aid projects, the Required Contract Provisions for Federal Aid Contracts, as required by 23 CFR 635.116(b), and the Required Contract Provisions for DBE Participation as required by 49 CF 26.13(b). The terms of this request shall be deemed and shall constitute a part of the written subcontract for the wollisted hereinabove.  DESIGN-BUILDER												
and bonds, and that the subcontract work is a part of the work covered by a written agreement I have with the subcontractor which incorporates all requirements and pertinent provisions of the design-build contract, including but not limited to, on federal-aid projects, the Required Contract Provisions for Federal Aid Contracts, as required by 23 CFR 635.116(b), and the Required Contract Provisions for DBE Participation as required by 49 CF 26.13(b). The terms of this request shall be deemed and shall constitute a part of the written subcontract for the wollisted hereinabove.  DESIGN-BUILDER												
and bonds, and that the subcontract work is a part of the work covered by a written agreement I have with the subcontractor which incorporates all requirements and pertinent provisions of the design-build contract, including but not limited to, on federal-aid projects, the Required Contract Provisions for Federal Aid Contracts, as required by 23 CFR 635.116(b), and the Required Contract Provisions for DBE Participation as required by 49 CF 26.13(b). The terms of this request shall be deemed and shall constitute a part of the written subcontract for the wollisted hereinabove.  DESIGN-BUILDER												
NONAME OF OWNER (use only if company is a Sole Proprietorship)	and bonds subcontra but not lin by 23 CF 26.13(b).	, and the ctor when the ctor w	at the subcommich incorpor on federal-aid 116(b), and this of this requ	tract wor ates all r d projects he Requ	k is a parequirements, the Received Cor	art of tents and quired natract	the work conditions of the depth of the dept	vered b rovision ovisions for DBl	oy a w ns of the s for F E Part	ritten ag he desigr Federal A ticipation	greements  a-build control  as required	nt I have with the contract, including tracts, as required juired by 49 CF
NAME OF OWNER (use only if company is a Sole Proprietorship)			DER				PI	HONE I	NO		FAX	
ADDRESSLICENSE NO.			OWNER	(use	only	if	company	is	a	Sole	Prop	rietorship)
	ADDRES	S							_LIC	ENSE		NO.

FHWA Goal Project 49 CFR Part 26				
FEDERAL TAX I.DBY:	דודו ב			
(Signature)				
(Signature)				
without written consent. I certify that the su builder which states the work shall be perfe design-builder for this project, and that the pertinent provisions of the prime contract, inc Provisions for Federal Aid Contracts, as requ DBE Participation as required by 49 CFR	hat no part of the above listed subcontract work shall be further suble abcontracted work is covered by a written agreement with the designation of the accordance with the DOTD construction contract with the he written subcontract agreement incorporates all requirements and cluding, but not limited to, on federal-aid projects, the Required Contract uired by 23 CFR 635.116(b), and the Required Contract Provisions for 26.13(b) and that the minimum wages stated in said prime contract and the terms of this request shall be deemed and shall constitute a part of hereinabove.			
SUBCONTRACTORNO	PHONE NO FAX			
NAME OF OWNER (use on	nly if company is a Sole Proprietorship)			
ADDRESS				
BY:				
(Signature)  REVIEWED BY: (Signature)  DATE	APPROVED BY: Compliance Programs			
	DATE:			
RETURN TO: DEPARTMENT OF TRANSPORTAT AND DEVELOPMENT ATTENTION: COMPLIANCE PROGRAMS SECTION P. O. BOX 94245	ΓΙΟΝ			

BATON ROUGE, LA 70804-9245

39

DATE:\_\_\_\_\_

FHWA Goal Project 49 CFR Part 26

#### REQUEST TO SUBLET AND EXTRACT OF SUBCONTRACT ATTACHMENT

PROJECT NUMBER:	: SP# H.01389'	7 / FP# H013897
-----------------	----------------	-----------------

<b>SUBCONTRACTOR:</b>	

Description of Work to be Performed  Unit Price	
\$	

# LOUISIANA DEPARTMENT OF TRANSPORTATION AND DEVELOPMENT SUBCONTRACTOR'S EQUAL EMPLOYMENT OPPORTUNITY CERTIFICATION FEDERAL-AID DESIGN-BUILD CONTRACTS

Certification with regard to the performance of previous contracts or subcontracts subject to the equal opportunity clause and the filing of required reports – federal-aid contracts.

STATE PROJECT NO. H.013897	
FEDERAL PROJECT NO. <b>H013897</b>	
PARISH East Baton Rouge	
NAME OF DESIGN-BUILDER	
The proposed Subcontractor certifies that it has □, has not □, subcontract subject to the equal opportunity clause, as required to 11246, and that it has □, has not □, filed with the Joint Report Office of Federal Contract Compliance, a federal government of the former President's Committee on Equal Employment Opportunity requirements.	by Executive Orders 10925, 11114, or orting Committee, the Director of the ontracting or administering agency, or
	COMPANY
By:_	
	(Signature)
DATE	
	TITI E

The above certification is required by the Equal Employment Opportunity (EEO) regulations of the Secretary of Labor (41 CFR 60-1.7 (B)(1)), and must be submitted by Proposers and proposed Subcontractors in connection with contracts and subcontracts which are subject to the equal opportunity clause. Contracts and subcontracts which are exempt from the equal opportunity clause are set forth in 41 CFR 60-1.5. Generally only contracts or subcontracts of \$10,000 or under are exempt.

Currently, Standard Form 100 (EEO-1) is the only report required by the Executive Orders or their implementing regulations.

Proposed Design-builders, their members, and Subcontractors that have participated in a previous contract or subcontract subject to the Executive Orders and have not filed the required reports shall submit a report covering the delinquent period or such other period specified by the Federal Highway Administration or the Director, Office of Federal Contract Compliance, U.S. Department of Labor.

Form OMF-2A (DB)

FAPG 23 CFR 230A Appendix A 06/84 Page 1 of 6

# ATTACHMENT C LOUISIANA DEPARTMENT OF TRANSPORTATION AND DEVELOPMENT SUPPLEMENTAL SPECIFICATIONS

#### SPECIFIC EQUAL EMPLOYMENT OPPORTUNITY RESPONSIBILITIES

#### 1. General

- a. Equal employment opportunity (EEO) requirements not to discriminate and to take affirmative action to assure equal employment opportunity as required by Executive Orders 11246 and 11375 are set forth in Required Contract Provisions (Form FHWA-1273) and these Supplemental Specifications which are imposed pursuant to Section 140 of Title 23, U.S.C., as established by Section 22 of the Federal Aid Highway Act of 1968. The requirements set forth herein shall constitute the specific affirmative action requirements for project activities under this contract and supplement the EEO requirements set forth in the Required Contract Provisions.
- b. The contractor shall work with the Department and the Federal Government in carrying out EEO obligations and in their review of his activities under the contract.
- c. The contractor and all his subcontractors holding subcontracts (not including material suppliers) of \$10,000 or more shall comply with the following minimum specific requirement activities of EEO. The EEO requirements of Executive Order 11246, as set forth in the Federal-Aid Policy Guide 23 CFR 230A, are applicable to material suppliers as well as contractors and subcontractors. The contractor shall include these requirements in every subcontract of \$10,000 or more with such modification of language as necessary to make them binding on the subcontractor.

#### 2. EEO Policy

The contractor shall accept as his operating policy the following statement which is designed to further the provision of EEO to all persons without regard to their race, color, religion, sex or national origin, and to promote the full realization of EEO through a positive continuing program:

It is the policy of this Company to assure that applicants are employed, and that employees are treated during employment, without regard to their race, religion, sex, color or national origin. Such action shall include employment, upgrading, demotion or transfer; recruitment or recruitment advertising; layoff or termination; rates of pay or other forms of compensation; and selection for training, including apprenticeship, preapprenticeship and on-the-job training.

06/84 FAPG 23 CFR 230A Appendix A Page 2 of 6

#### 3. EEO Officer

The contractor shall designate and make known to the Department an EEO Officer who shall have the responsibility for and must be capable of effectively administering and promoting an active contractor EEO program and who must be assigned adequate authority and responsibility to do so.

#### 4. <u>Dissemination of Policy</u>

- a. All members of the contractor's staff who are authorized to hire, supervise, promote and discharge employees, or who recommend such action, or who are substantially involved in such action, shall be made fully cognizant of and shall implement the contractor's EEO policy and contractual responsibilities to provide EEO in each grade and classification of employment. To ensure that the above agreement will be met, the following actions shall be taken as a minimum:
- (1) Periodic meetings of supervisory and personnel office employees shall be conducted before the start of work and then at least once every 6 months, at which time the contractor's EEO policy and its implementation shall be reviewed and explained. The meetings shall be conducted by the EEO Officer or other knowledgeable company official.
- (2) All new supervisory or personnel office employees shall be given a thorough indoctrination by the EEO Officer or other knowledgeable company official covering all major aspects of the contractor's EEO obligations within 30 days after their reporting for duty with the contractor.
- (3) All personnel who are engaged in direct recruitment for the project shall be instructed by the EEO Officer or appropriate company official in the contractor's procedures for locating and hiring minority group employees.
- b. To make the contractor's EEO policy known to all employees, prospective employees and potential sources of employees, i.e., schools, employment agencies, labor unions (where appropriate), college placement officers, etc., the contractor shall take the following actions:
- (1) Notices and posters setting forth the contractor's EEO policy shall be placed in areas readily accessible to employees, applicants for employment and potential employees.
- (2) The contractor's EEO policy and the procedures to implement such policy shall be brought to the attention of employees by means of meetings, employee handbooks or other appropriate means.

43

06/84 **FAPG 23 CFR 230A** Appendix A Page 3 of 6

#### 5. Recruitment

- a. When advertising for employees, the contractor shall include in all advertisements for employees the notation: "An Equal Opportunity Employer." All such advertisements shall be published in newspapers or other publications having a large circulation among minority groups in the area from which the project work force would normally be derived.
- b. The contractor shall, unless precluded by a valid bargaining agreement, conduct systematic and direct recruitment through public and private employee referral sources likely to yield qualified minority group applicants, including, but not limited to, State employment agencies, schools, colleges and minority group organizations. To meet this requirement, the contractor shall, through his EEO Officer, identify sources of potential minority group employees and establish with such identified sources procedures whereby minority group applicants may be referred to the contractor for employment consideration.

If the contractor has a valid bargaining agreement providing for exclusive hiring hall referrals, he is expected to observe the provisions of that agreement to the extent that the system permits the contractor's compliance with equal employment opportunity contract provisions. (The U.S. Department of Labor has held that where implementation of such agreements has the effect of discriminating against minorities or women, or obligates the contractor to do the same, such implementation violates Executive Order 11246, as amended.)

c. The contractor shall encourage his present employees to refer minority group applicants for employment by posting appropriate notices or bulletins in areas accessible to all such employees. In addition, information and procedures with regard to referring minority group applicants shall be discussed with employees.

#### 6. Personnel Actions

Wages, working conditions and employee benefits shall be established and administered, and personnel actions of every type, including hiring, upgrading, promotion, transfer, demotion, layoff and termination, shall be taken without regard to race, color, religion, sex or national origin. The following procedures shall be followed.

- a. The contractor shall conduct periodic inspections of project sites to insure that working conditions and employee facilities do not indicate discriminatory treatment of project site personnel.
- b. The contractor shall periodically evaluate the spread of wages paid within each classification to determine any evidence of discriminatory wage practices.

06/84 FAPG 23 CFR 230A Appendix A Page 4 of 6

- c. The contractor shall periodically review selected personnel actions in depth to determine whether there is evidence of discrimination. Where evidence is found, the contractor shall promptly take corrective action. If the review indicates that the discrimination may extend beyond the actions reviewed, such corrective action shall include all affected persons.
- d. The contractor shall promptly investigate all complaints of alleged discrimination made to the contractor in connection with his obligations under this contract, shall attempt to resolve such complaints, and shall take appropriate corrective action within a reasonable time. If the investigation indicates that the discrimination may affect persons other than the complainant, such corrective action shall include such other persons. Upon completion of each investigation, the contractor shall inform every complainant of all of his avenues of appeal.

#### 7. <u>Training and Promotion</u>

- a. The contractor shall assist in locating, qualifying, and increasing the skills of minority group and women employees, and applicants for employment.
- b. Consistent with the contractor's work force requirements and as permissible under Federal and State regulations, the contractor shall make full use of training programs, i.e., apprenticeship and job training programs for the geographical area of contract performance. Where feasible, 25 percent of apprentices or trainees in each occupation shall be in their first year of apprenticeship or training. If the Supplemental Specifications for Job Training are provided under this contract, this subparagraph will be superseded as indicated in Attachment 2.
- c. The contractor shall advise employees and applicants for employment of available training programs and entrance requirements for each.
- d. The contractor shall periodically review the training and promotion potential of minority group and women employees and shall encourage eligible employees to apply for such training and promotion.

#### 8. Unions

If the contractor relies in whole or in part upon unions as a source of employees, the contractor shall use his best efforts to obtain the cooperation of such unions to increase opportunities for minority groups and women within the unions, and to effect referrals by such unions of minority and female employees. Actions by the contractor either directly or through a contractor's association acting as agent shall include the procedures set forth below:

06/84 FAPG 23 CF4 230A Appendix A Page 5 of 6

- a. The contractor shall use best efforts to develop, in cooperation with the unions, joint training programs aimed toward qualifying more minority group members and women for membership in the unions and increasing the skills of minority group employees and women so that they may qualify for higher paying employment.
- b. The contractor shall use best efforts to incorporate an EEO clause into each union agreement to the end that such union will be contractually bound to refer applicants without regard to their race, color, religion, sex or national origin.
- c. The contractor shall obtain information as to the referral practices and policies of the labor union except that to the extent such information is within the exclusive possession of the labor union and such labor union refuses to furnish such information to the contractor, the contractor shall so certify to the Department and shall set forth what efforts have been made to obtain such information.
- d. If the union is unable to provide the contractor with a reasonable flow of minority and women referrals within the time limit set forth in the collective bargaining agreement, the contractor shall, through independent recruitment efforts, fill the employment vacancies without regard to race, color, religion, sex or national origin, making full efforts to obtain qualified and/or qualifiable minority group persons and women. (The U.S. Department of Labor has held that it shall be no excuse that the union with which the contractor has a collective bargaining agreement providing for exclusive referral failed to refer minority employees.) If the union referral practice prevents the contractor from meeting the obligations pursuant to Executive Order 11246, as amended, and these specifications, such contractor shall immediately notify the Department.

#### 9. Subcontracting

- a. The contractor shall use his best efforts to solicit bids from and utilize minority group subcontractors with meaningful minority group and female representation among their employees. Contractors shall obtain lists of minority-owned construction firms from the Department.
- b. The contractor shall use his best efforts to ensure subcontractor compliance with their EEO obligations.

#### 10. Records and Reports

a. The contractor shall keep such records as necessary to determine compliance with the contractor's EEO obligations. The records kept by the contractor shall indicate:

06/84 FAPG 23 CFR 230A Appendix A Page 6 of 6

- (1) the number of minority and nonminority group members and women employed in each work classification on the project,
- (2) the progress and efforts being made in cooperation with unions to increase employment opportunities for minorities and women (applicable only to contractors who rely in whole or in part on unions as a source of their work force),
- (3) the progress and efforts being made in locating, hiring, training, qualifying and upgrading minority and female employees, and
- (4) the progress and efforts being made in securing the services of minority group subcontractors with meaningful minority and female representation among their employees.
- b. All such records must be retained for a period of 3 years following completion of the contract work and shall be available at reasonable times and places for inspection by authorized representatives of the Department and the Federal Highway Administration.
- c. The contractor shall submit an annual report to the Department each July for the duration of the project, indicating the number of minority, women and nonminority group employees currently engaged in each work classification required by the contract work. This information shall be reported on Form PR-1391. If job training is required, the contractor shall furnish Form DOTD 03-37-0014.

OFCCP 41 CFR 60-4 (Required FHWA Provisions) 01/83 Page 1 of 8

#### ATTACHMENT D

## LOUISIANA DEPARTMENT OF TRANSPORTATION AND DEVELOPMENT SUPPLEMENTAL SPECIFICATIONS

#### FEMALE AND MINORITY PARTICIPATION IN CONSTRUCTION

The following notice shall be included in, and shall be a part of, all solicitations for offers and bids on all federal and federally assisted construction contracts or subcontracts in excess of \$10,000 to be performed in geographical areas designated by the director of OFCCP. Execution of the contract by the successful bidder and any subsequent subcontracts will be considered the contractor's and subcontractor's commitment to the EEO provisions contained in this notice.

#### NOTICE OF REQUIREMENT FOR AFFIRMATIVE ACTION TO ENSURE EQUAL EMPLOYMENT OPPORTUNITY (EXECUTIVE ORDER 11246)

1. The Offeror's or Bidder's attention is called to the "Equal Opportunity Clause" and the "Standard Federal Equal Employment Opportunity Construction Contract Specifications" set forth herein.

2. The goals for minority and female participation, expressed in percentage terms for the contractor's aggregate workforce in each trade on all construction work in the covered area, are as follows:

AREA	PARISH OR COUNTY	GOAL (%)		
FEMALE PARTICIPATION				
-	All Covered Areas	6.9		
	MINORITY PARTICIPATION (UNDER NEW ORLEANS PLAN)			
-	* See Note Below	20 to 23		
	MINORITY PARTICIPATION (NOT UNDER NEW ORLEANS PLAN)			
1	Jefferson LA, Orleans LA, St. Bernard LA, St. Tammany LA	31.0		
2	Assumption LA, Lafourche LA, Plaquemines LA, St. Charles LA, St. James LA, St. John the Baptist LA, Tangipahoa LA, Terrebonne LA, Washington LA, Forrest MS, Lamar MS, Marion MS, Pearl River MS, Perry MS, Pike MS, Walthall MS	27.7		
3	Ascension LA, East Baton Rouge LA, Livingston LA, West Baton Rouge, LA	26.1		
4	Concordia LA, East Feliciana LA, Iberville, LA, Pointe Coupee LA, St. Helena LA, West Feliciana LA, Adams MS, Amite MS, Wilkinson, MS	30.4		
5	Lafayette LA	20.6		
6	Acadia LA, Evangeline LA, Iberia LA, St. Landry LA, St. Martin LA, St. Mary LA, Vermillion LA	24.1		
7	Calcasieu LA	19.3		
8	Allen LA, Beauregard LA, Cameron LA, Jefferson Davis LA, Vernon LA	17.8		
9	Grant LA, Rapides LA	25.7		
10	Avoyelles LA, Bienville LA, Bossier LA, Caddo LA, Claiborne LA, DeSoto LA, Natchitoches LA, Red River LA, Sabine LA, Webster LA, Winn LA	29.3		
11	Ouachita LA	22.8		
12	Caldwell LA, Catahoula LA, East Carroll LA, Franklin LA, Jackson LA, LaSalle LA, Lincoln LA, Madison LA, Morehouse LA, Richland LA, Tensas LA, Union LA, West Carroll LA,	27.9		

01/83 OFCCP 41 CFR 60-4 (Required FHWA Provisions) Page 2 of 8

\*These goals apply only to those contractors signatory to the New Orleans Plan and only with respect to those trades which have unions participating in said Plan. The New Orleans Plan Covered Area is as follows: The parishes of Orleans, Jefferson, St. Bernard, St. Tammany, St. Charles, St. John the Baptist, Plaquemines, Washington, Terrebonne, Tangipahoa (that area east of the Illinois Central Railroad), Livingston (that area southeast of the line from a point off the Livingston and Tangipahoa Parish line adjacent from New Orleans and Baton Rouge), St. James (that area southeast of a line drawn from the Town of Gramercy to the point of intersection of St. James, Lafourche and Assumption Parishes), and Lafourche.

These goals are applicable to all the contractor's construction work (whether or not it is federal or federally assisted) performed in the covered area. If the contractor performs construction work in a geographical area located outside of the covered area, it shall apply the goals established for such geographical area where the work is actually performed. With regard to this second area, the contractor is also subject to the goals for both its federally involved and non-federally involved construction.

The contractor's compliance with the Executive Order and the regulations in 41 CFR 60-4 shall be based on its implementation of the Equal Opportunity Clause, specific affirmative action obligations required by the specifications set forth in 41 CFR 60-4.3(a), and its efforts to meet the goals established for the geographical area where the contract resulting from this solicitation is to be performed. The hours of minority and female employment and training must be substantially uniform throughout the length of the contract, and in each trade, and the contractor shall make good faith effort to employ minorities and women evenly on each of its projects. The transfer of minority or female employees or trainees from contractor to contractor, or from project to project, for the purpose of meeting the contractor's goals shall be a violation of the contract, the Executive Order and the regulations in 41 CFR 60-4. Compliance with the goals will be measured against the total work hours performed.

- 3. The contractor shall provide written notification to the Regional Administrator of the Office of Federal Contract Compliance Programs (555 Griffin Square Building, Dallas, TX 75202) within 10 working days of award of any construction subcontract in excess of \$10,000 at any tier for construction work under the contract. The notification shall list the name, address and telephone number of the subcontractor; employer identification number; estimated dollar amount of the subcontract; estimated starting and completion dates of the subcontract; and geographical area in which the contract is to be performed.
- 4. As used in this Notice and in the contract, the "covered area" is that area shown in the foregoing table in which the project is located.

The following Standard Federal Equal Employment Opportunity Construction Contract Specifications (Executive Order 11246) shall be included in, and shall be a part of, all solicitations for offers and bids on all federal and federally assisted construction contracts or subcontracts in excess of \$10,000. Execution of the contract by the successful bidder and any

01/83 OFCCP 41 CFR 60-4 (Required FHWA Provisions) Page 3 of 8

subsequent subcontracts will be considered the contractor's and subcontractor's commitment to the EEO provisions contained in these Standard Federal Equal Employment Opportunity Construction Contract Specifications (Executive Order 11246).

#### STANDARD FEDERAL EQUAL EMPLOYMENT OPPORTUNITY CONSTRUCTION CONTRACT SPECIFICATIONS (EXECUTIVE ORDER 11246)

- 1. As used in these specifications:
  - a. "Covered area" means the geographical area described in the solicitation from which this contract resulted:
  - b. "Director" means Director, Office of Federal Contract Compliance Programs, United States Department of Labor, or any person to whom the Director delegates authority;
  - c. "Employer identification number" means the Federal Social Security number used on the Employer's Quarterly Federal Tax Return, U. S. Treasury Department Form 941.
  - d. "Minority" includes:
    - (i) Black (all persons having origins in any of the Black African racial groups not of Hispanic origin);
    - (ii) Hispanic (all persons of Mexican, Puerto Rican, Cuban, Central or South American or other Spanish Culture or origin, regardless of race);
    - (iii) Asian and Pacific Islander (all persons having origins in any of the original peoples of the Far East, Southeast Asia, the Indian Subcontinent, or the Pacific Islands); and
    - (iv) American Indian or Alaskan Native (all persons having origins in any of the original peoples of North America and maintaining identifiable tribal affiliations through membership and participation or community identification).
- 2. If the contractor, or any subcontractor at any tier, subcontracts a portion of the work involving any construction trade, he shall include in each subcontract in excess of \$10,000 the provisions of these specifications and the Notice which contains the applicable goals for minority and female participation.
- 3. If the contractor is participating (pursuant to 41 CFR 60-4.5) in a Hometown Plan approved by the U.S. Department of Labor in the covered area either individually or through an association, its affirmative action obligations on all work in the Plan area (including goals and timetables) shall be in accordance with that Plan for those trades which have unions participating in the Plan. Contractors must be able to demonstrate their participation in and compliance with the provisions of any such Hometown Plan. Each contractor or subcontractor participating in an approved Plan is required to comply with his obligations under the EEO clause, and to make good faith effort to achieve each goal under the Plan in each trade in which it has employees. The overall good faith performance by other contractor or subcontractors toward a goal in an

01/83 OFCCP 41 CFR 60-4 (Required FHWA Provisions) Page 4 of 8

approved Plan does not excuse any covered contractor's or subcontractor's failure to take good faith efforts to achieve the Plan goals.

- 4. The contractor shall implement the specific affirmative action standards provided in paragraphs 7a through 7p of these specifications. The goals set forth in the solicitation from which this contract resulted are expressed as percentages of the total hours of employment and training of minority and female utilization the contractor should reasonably be able to achieve in each construction trade in which it has employees in the covered area. Covered construction contractors performing construction work in geographical areas where they do not have a federal or federally assisted construction contract shall apply the minority and female goals established for the geographical area where the work is being performed. Goals are published periodically in the Federal Register in notice form, and such notices may be obtained from any OFCCP office or from federal procurement contracting officers. The contractor is expected to make substantially uniform progress in meeting its goals in each craft during the period specified.
- 5. Neither the provisions of any collective bargaining agreement, nor the failure by a union with whom the contractor has a collective bargaining agreement, to refer either minorities or women, shall excuse the contractor's obligations under these specifications, Executive Order 11246, nor the regulations promulgated pursuant thereto.
- 6. In order for the nonworking training hours of apprentices and trainees to be counted in meeting the goals, such apprentices and trainees must be employed by the contractor during the training period, and the contractor must have made a commitment to employ the apprentices and trainees at the completion of their training, subject to the availability of employment opportunities. Trainees must be trained pursuant to training programs approved by the U. S. Department of Labor.
- 7. The contractor shall take specific affirmative actions to ensure equal employment opportunity. The evaluation of the contractor's compliance with these specifications will be based on his effort to achieve maximum results from its actions. The contractor shall document these efforts fully, and shall implement affirmative action steps at least as extensive as the following:
  - a. Ensure and maintain a working environment free of harassment, intimidation and coercion at all sites, and in all facilities at which the contractor's employees are assigned to work. The contractor, where possible, will assign 2 or more women to each construction project. The contractor shall ensure that all foremen, superintendents and other on-site supervisory personnel are aware of and carry out the contractor's obligation to maintain such a working environment with specific attention to minority or female individuals working at such sites or in such facilities.
  - b. Establish and maintain a current list of minority and female recruitment sources, provide written notification to minority and female recruitment sources and to

01/83 OFCCP 41 CFR 60-4 (Required FHWA Provisions) Page 5 of 8

- community organizations when the contractor or its unions have employment opportunities available, and maintain a record of the organizations' responses.
- c. Maintain a current file of the names, addresses and telephone numbers of each minority and female off-the-street applicant and minority or female referral from a union, a recruitment source or community organization and of what action was taken with respect to each such individual. If such individual was sent to the union hiring hall for referral and was not referred back to the contractor by the union or, if referred, not employed by the contractor, this shall be documented in the file with the reason therefor, along with whatever additional actions the contractor has taken.
- d. Provide immediate written notification to the Director when the union or unions with which the contractor has a collective bargaining agreement has not referred to the contractor a minority person or woman set by the contractor, or when the contractor has other information that the union referral process has impeded the contractor's efforts to meet its obligations.
- e. Develop on-the-job training opportunities and/or participate in training programs for the area which include minorities and women, including upgrading programs and apprenticeship and trainee programs relevant to the contractor's employment needs, especially those programs funded or approved by the Department of Labor. The contractor shall provide notice of these programs to the sources compiled under 7b above.
- f. Disseminate the contractor's EEO policy by providing notice of the policy to unions and training programs and requesting their cooperation in assisting the contractor in meeting his EEO obligations; by including it in any policy manual and collective bargaining agreement; by publicizing it in the company newspaper, annual report, etc.; by specific review of the policy with all management personnel and with all minority and female employees at least once a year; and by posting the company EEO policy on bulletin boards accessible to all employees at each location where construction work is performed.
- g. Review, at least annually, the company's EEO policy and affirmative action obligations under these specifications with all employees having any responsibility for hiring, assignment, layoff, termination or other employment decisions including specific review of these items with on-site supervisory personnel such as superintendent, general foremen, etc., prior to the initiation of construction work at any job site. A written record shall be made and maintained identifying the time and place of these meetings, persons attending, subject matter discussed, and disposition of the subject matter.
- h. Disseminate the contractor's EEO policy externally by including it in any advertising in the news media, including minority and female news media, and providing written notification to and discussing the contractor's EEO policy with other contractors and subcontractors with whom the contractor does or anticipates doing business.
- i. Direct its recruitment efforts, both oral and written, to minority, female and community organizations, to schools with minority and female students and to minority and female recruitment and training organizations serving the contractor's recruitment area and employment needs. Not later than 1 month prior to the date for the acceptance of

01/83 OFCCP 41 CFR 60-4 (Required FHWA Provisions) Page 6 of 8

- applications for apprenticeship or other training by any recruitment source, the contractor shall send written notification to organizations such as the above describing the openings, screening procedures and tests to be used in the selection process.
- j. Encourage present minority and female employees to recruit other minority persons and women, and where reasonable, provide after school, summer and vacation employment to minority and female youth both on the site and in other areas of a contractor's workforce.
- k. Validate all tests and other selection requirements where there is an obligation to do so under 41 CFR 60-3.
- 1. Conduct, at least annually, an inventory and evaluation of all minority and female personnel for promotional opportunities and encourage these employees to seek or to prepare for, through appropriate training, etc., such opportunities.
- m. Ensure that seniority practices, job classifications, work assignments and other personnel practices, do not have a discriminatory effect by continually monitoring all personnel and employment related activities to ensure that the EEO policy and the contractor's obligations under these specifications are being carried out.
- n. Ensure that all facilities and company activities are non-segregated except that separate or single-user toilet and necessary changing facilities shall be provided to assure privacy between the sexes.
- o. Document and maintain a record of all solicitations of offers for subcontracts from minority and female construction contractors and suppliers, including circulation of solicitations to minority and female contractor associations and other business associations.
- p. Conduct a review, at least annually, of all supervisors' adherence to and performance under the contractor's EEO policies and affirmative action obligations.
- 8. Contractors are encouraged to participate in voluntary associations which assist in fulfilling their affirmative action obligations (7a through p). The efforts of a contractor association, joint contractor-union, contractor-community, or other similar group of which the contractor is a member and participant, may be asserted as fulfilling its obligations under 7a through 7p of these specifications provided that the contractor actively participates in the group, makes every effort to assure that the group has a positive impact on the employment of minorities and women in the industry, ensures that the concrete benefits of the program are reflected in the contractor's minority and female workforce participation, makes a good faith effort to meet his goals and timetables and can provide access to documentation which demonstrates the effectiveness of actions taken on behalf of the contractor. The obligation to comply, however, is the contractor's and failure of such a group to fulfill an obligation shall not be a defense for the contractor's noncompliance.
- 9. A goal for minorities and a separate goal for women have been established. The contractor, however, is required to provide equal employment opportunity and to take affirmative action for all minority groups, both male and female, and all women, both minority and non-minority. Consequently, the contractor may be in violation of the Executive Order if a group is employed

01/83 OFCCP 41 CFR 60-4 (Required FHWA Provisions) Page 7 of 8

in a substantially disparate manner (for example, even though the contractor has achieved its goals for women generally, the contractor may be in violation of the Executive Order if a minority group of women in underutilized).

- 10. The contractor shall not use the goals or affirmative action standards to discriminate against any person because of race, color, religion, sex or national origin.
- 11. The contractor shall not enter into a subcontract with any person or firm debarred from Government contracts pursuant to Executive Order 11246.
- 12. The contractor shall carry out such sanctions and penalties for violation of these specifications and of the Equal Opportunity Clause, including suspension, termination and cancellation of existing subcontracts as may be imposed or ordered pursuant to Executive Order 11246, as amended, and its implementing regulations, by the Office of Federal Contract Compliance Programs. Any contractor who fails to carry out such sanctions and penalties shall be in violation of these specifications and Executive Order 11246, as amended.
- 13. The contractor, in fulfilling his obligations under these specifications, shall implement specific affirmative action steps, at least as extensive as the standards prescribed in paragraph 7 of these specifications, so as to achieve maximum results from its efforts to ensure equal employment opportunity. If the contractor fails to comply with the requirements of the Executive Order, the implementing regulations or these specifications, the Director shall proceed in accordance with 41 CFR 60-4.8.
- 14. The contractor shall designate a responsible official to monitor all employment related activity to ensure that the company EEO policy is being carried out, to submit reports relating to the provisions hereof as may be required by the Government and to keep records. Records shall at least include for each employee the name, address, telephone numbers, construction trade, union affiliation if any, employee identification number when assigned, social security number, race, sex, status (e.g., mechanic, apprentice, trainee helper, or laborer), dates of changes in status, hours worked per week in the indicated trade, rate of pay and locations at which the work was performed. Records shall be maintained in an easily understandable and retrievable form; however, to the degree that existing records satisfy this requirement, contractors will not be required to maintain separate records.
- 15. Nothing herein shall be construed as a limitation on the application of other laws which establish different standards of compliance or on the application of requirements for hiring of local or other area residents (e.g., those under the Public Works Employment Act of 1977 and the Community Development Block Grant Program).
- 16. In addition to the reporting requirements set forth elsewhere in this contract, the contractor and subcontractors holding subcontracts (not including material suppliers) in excess of \$10,000

01/83 OFCCP 41 CFR 60-4 (Required FHWA Provisions) Page 8 of 8

shall submit for every month of July during which work is performed, employment data as contained under Form FHWA-1391 in accordance with instructions included thereon.

### ATTACHMENT E WAGE DETERMINATION

"General Decision Number: LA20200013 01/03/2020

Superseded General Decision Number: LA20190013

State: Louisiana

Construction Type: Highway

Counties: Ascension, Calcasieu, Cameron, East Baton Rouge, East Feliciana, Grant, Iberville, Lafayette, Livingston, Pointe

Coupee, Rapides, St Helena, St Martin, West Baton Rouge and West Feliciana Counties in Louisiana.

#### HIGHWAY CONSTRUCTION PROJECTS

Note: Under Executive Order (EO) 13658, an hourly minimum wage

of \$10.80 for calendar year 2020 applies to all contracts subject to the Davis-Bacon Act for which the contract is awarded

(and any solicitation was issued) on or after January 1, 2015.

If this contract is covered by the EO, the contractor must pay

all workers in any classification listed on this wage determination at least \$10.80 per hour (or the applicable wage rate listed on this wage determination, if it is higher)

for all hours spent performing on the contract in calendar year 2020. If this contract is covered by the EO and a classification considered necessary for performance of work on

the contract does not appear on this wage determination, the

contractor must pay workers in that classification at least the wage rate determined through the conformance process set

forth in 29 CFR 5.5(a)(1)(ii) (or the EO minimum wage rate, if it is higher than the conformed wage rate). The EO minimum

wage rate will be adjusted annually. Please note that this EO applies to the above-mentioned types of contracts entered into by the federal government that are subject to the Davis-Bacon Act itself, but it does not apply to contracts subject only to the Davis-Bacon Related Acts, including those set forth at 29 CFR 5.1(a)(2)-(60). Additional

information on contractor requirements and worker protections

under the EO is available at www.dol.gov/whd/govcontracts.

Modification Number 0

Publication Date 01/03/2020

ENGI0406-001 10/28/2010

	Rates	Fringes
Mechanic	\$ 25.40	8.05

LABO0207-001 07/01/2006

Calcasieu and Cameron Counties

			Rates	Fringes
LABORER:	Common	or General	\$ 12.79	1.73

<sup>\*</sup> LABO0762-004 01/01/2005

Grant, Lafayette, and Rapides Counties

Rates Fringes

LABORER: Common or General\$ 11.00	3.50
LABO1177-003 09/01/2005	
Ascension, East Baton Rouge, East Feliciana, Livingston, Pointe Coupee, St. Helena, St. M Baton Rouge, and West Feliciana Counties	
Rates	Fringes
LABORER: Common or General\$ 15.00	2.77
 SULA2011-005 08/17/2011	
Rates	Fringes
CARPENTER, Includes Form Work\$ 18.22	4.48
CEMENT MASON/CONCRETE FINISHER\$ 20.03	4.24
IRONWORKER, REINFORCING\$ 17.49	
Power equipment operators:  Asphalt Paver\$ 17.20  Backhoe/Excavator/Trackhoe\$ 16.13  Broom/Sweeper\$ 14.05  Bulldozer\$ 16.40  Crane\$ 24.30  Grader/Blade\$ 15.88	4.97
Milling Machine\$ 15.38 Roller (Asphalt and Dirt	2.14
Compaction)\$ 14.29 Trencher\$ 14.38	4.23
Truck drivers:  Dump Truck\$ 12.69  Water Truck\$ 13.79	

-----

\_\_\_\_

WELDERS - Receive rate prescribed for craft performing operation to which welding is incidental.

\_\_\_\_

Note: Executive Order (EO) 13706, Establishing Paid Sick Leave

for Federal Contractors applies to all contracts subject to the

Davis-Bacon Act for which the contract is awarded (and any solicitation was issued) on or after January 1, 2017. If this

contract is covered by the EO, the contractor must provide employees with 1 hour of paid sick leave for every 30 hours they work, up to 56 hours of paid sick leave each year. Employees must be permitted to use paid sick leave for their

own illness, injury or other health-related needs, including

preventive care; to assist a family member (or person who is

like family to the employee) who is ill, injured, or has other

health-related needs, including preventive care; or for reasons

resulting from, or to assist a family member (or person who is

like family to the employee) who is a victim of, domestic violence, sexual assault, or stalking. Additional information

on contractor requirements and worker protections under the EO

is available at www.dol.gov/whd/govcontracts.

Unlisted classifications needed for work not included within

the scope of the classifications listed may be added after

award only as provided in the labor standards contract clauses (29CFR 5.5 (a) (1) (ii)).

\_\_\_\_\_

----

The body of each wage determination lists the classification

and wage rates that have been found to be prevailing for the

cited type(s) of construction in the area covered by the wage

determination. The classifications are listed in alphabetical

order of ""identifiers"" that indicate whether the particular

rate is a union rate (current union negotiated rate for local),

a survey rate (weighted average rate) or a union average rate

(weighted union average rate).

Union Rate Identifiers

A four letter classification abbreviation identifier enclosed

in dotted lines beginning with characters other than ""SU"" or

""UAVG"" denotes that the union classification and rate were

prevailing for that classification in the survey. Example: PLUM0198-005 07/01/2014. PLUM is an abbreviation identifier of

the union which prevailed in the survey for this classification, which in this example would be Plumbers. 0198

indicates the local union number or district council number where applicable, i.e., Plumbers Local 0198. The next number,

005 in the example, is an internal number used in processing

the wage determination. 07/01/2014 is the effective date of the

most current negotiated rate, which in this example is July 1, 2014.

Union prevailing wage rates are updated to reflect all rate changes in the collective bargaining agreement (CBA) governing

this classification and rate.

Survey Rate Identifiers

Classifications listed under the ""SU"" identifier indicate that

no one rate prevailed for this classification in the survey and

the published rate is derived by computing a weighted average

rate based on all the rates reported in the survey for that classification. As this weighted average rate includes all rates reported in the survey, it may include both union and non-union rates. Example: SULA2012-007 5/13/2014. SU indicates

the rates are survey rates based on a weighted average calculation of rates and are not majority rates. LA indicates

the State of Louisiana. 2012 is the year of survey on which these classifications and rates are based. The next number, 007

in the example, is an internal number used in producing the wage determination. 5/13/2014 indicates the survey completion

date for the classifications and rates under that identifier.

Survey wage rates are not updated and remain in effect until a

new survey is conducted.

Union Average Rate Identifiers

Classification(s) listed under the UAVG identifier indicate that no single majority rate prevailed for those classifications; however, 100% of the data reported for the classifications was union data. EXAMPLE: UAVG-OH-0010 08/29/2014. UAVG indicates that the rate is a weighted union

average rate. OH indicates the state. The next number, 0010 in

the example, is an internal number used in producing the wage

determination. 08/29/2014 indicates the survey completion date

for the classifications and rates under that identifier.

A UAVG rate will be updated once a year, usually in January of

each year, to reflect a weighted average of the current negotiated/CBA rate of the union locals from which the rate is based.

-----

#### WAGE DETERMINATION APPEALS PROCESS

- 1.) Has there been an initial decision in the matter? This can be:
- \* an existing published wage determination
- \* a survey underlying a wage determination
- \* a Wage and Hour Division letter setting forth a position on
  - a wage determination matter
- \* a conformance (additional classification and rate) ruling

On survey related matters, initial contact, including requests

for summaries of surveys, should be with the Wage and Hour Regional Office for the area in which the survey was conducted

because those Regional Offices have responsibility for the Davis-Bacon survey program. If the response from this initial

contact is not satisfactory, then the process described in 2.)

and 3.) should be followed.

With regard to any other matter not yet ripe for the formal process described here, initial contact should be with the Branch of Construction Wage Determinations. Write to:

Branch of Construction Wage Determinations Wage and Hour Division U.S. Department of Labor 200 Constitution Avenue, N.W. Washington, DC 20210

2.) If the answer to the question in 1.) is yes, then an interested party (those affected by the action) can request review and reconsideration from the Wage and Hour Administrator

(See 29 CFR Part 1.8 and 29 CFR Part 7). Write to:

Wage and Hour Administrator U.S. Department of Labor 200 Constitution Avenue, N.W. Washington, DC 20210

The request should be accompanied by a full statement of the

interested party's position and by any information (wage payment data, project description, area practice material, etc.) that the requestor considers relevant to the issue.

3.) If the decision of the Administrator is not favorable, an

interested party may appeal directly to the Administrative

Review Board (formerly the Wage Appeals Board). Write to:

Administrative Review Board U.S. Department of Labor 200 Constitution Avenue, N.W. Washington, DC 20210

4.) All decisions by the Administrative Review Board are final.

=====

END OF GENERAL DECISION

"

07/08

Page 1 of 4

#### ATTACHMENT F

# LOUISIANA DEPARTMENT OF TRANSPORTATION AND DEVELOPMENT SUPPLEMENTAL SPECIFICATIONS ON-THE-JOB TRAINING

The Louisiana Department of Transportation and Development (LADOTD) has partnered with the Louisiana Associated General Contractors (LAGC) to ensure that on-the-job training is provided on a voluntary basis by contractors performing work on LADOTD's federally assisted construction projects.

The LAGC has committed that its member contractors will enroll a minimum of 15 trainees statewide during the period July 1 through June 30 annually. It is anticipated that this annual training goal will be increased in future years as participation in the program grows.

The LADOTD on-the-job training program will be monitored by the Compliance Programs Section. At all times it will be the responsibility of the contractor to comply with the Job Training Supplemental Specifications. LAGC will provide support to their member contractors in the area of on-the-job training as they would in any contractual activity. LAGC has committed to assisting contractors in areas such as recruitment, record keeping, graduation certificates, and ongoing encouragement of contractors to participate in the training program. LAGC has expressed their willingness to work with LADOTD and FHWA in making the contracting industry as strong as possible in all areas, including on-the-job training.

Non-LAGC members are encouraged to participate in the LADOTD on-the-job training program. No aspect of the LADOTD/LAGC partnership is designed to eliminate the right of any non-LAGC member to participate in the training program described in these specifications. If any non-LAGC member does not utilize a previously approved training program, he/she is directed to develop and submit a training program to LADOTD for approval by LADOTD and FHWA.

Although training under this contract is not limited to minorities and females, contractors should be aware that one of the objectives of the training program is to increase the participation and skills of minorities and females in highway construction. Contractors must exert good faith efforts to comply with the Equal Employment Opportunity contract requirements governing recruitment and upgrading when seeking to fill vacancies in the work force and select candidates for the training program. Adequate documentation of good faith efforts should be maintained and submitted to the Compliance Programs Section Training Program Manager (TPM) when requested.

These supplemental specifications are in implementation of 23 USC 140(a). Training under this contract shall be optional to the successful bidder, provided the item for which training is requested is less than 70 percent complete. If the contractor elects to provide training under the

07/08 On-The-Job Training Page 2 of 4

contract as established in these specifications, he may submit a written request to the project engineer with a copy to the Construction Section. A plan change will be prepared to incorporate a pay item using the trainee hours stated in the Special Provisions elsewhere herein. Training will only be reimbursed after the approval of this plan change.

It is intended that training under these supplemental specifications be in crafts directly related to highway construction. Therefore, training in classifications such as clerk-typist, secretary, bookkeeper, fireman, office engineer, estimator, timekeeper, and unskilled or common laborer will not be approved for participation under these supplemental specifications.

No employee shall be employed as a trainee in any classification in which he/she has successfully completed a training course leading to journey person status or in which he/she has been employed as a journey person. The contractor shall satisfy this requirement by completing the Contractor's Trainee Enrollment & Interview Form for each potential trainee. The completed form shall be electronically submitted to the TPM for review and approval.

The contractor will be reimbursed \$3.00 per hour of training provided in accordance with an approved training program. Reimbursement will be made for training hours in excess of the number specified herein. This reimbursement will be made even though the contractor receives additional training program funds from other sources, provided such other sources do not specifically prohibit the contractor from receiving other reimbursement. The contractor will be reimbursed for the number of trainee hours actually trained on the project in accordance with these supplemental specifications.

The contractor will be credited for each trainee employed on the project that is currently enrolled or becomes enrolled in an approved training program and will be reimbursed for such trainees as provided in these supplemental specifications.

The minimum length and type of training for each classification selected by the contractor will be established in the training program approved by the Department, Federal Highway Administration (FHWA), and/or Office of Federal Contract Compliance Programs (OFCCP). The Department, FHWA, and/or OFCCP will approve a program if it is reasonably calculated to meet the Equal Employment Opportunity obligations of the contractor and to qualify the average trainee for journey person status in the classification concerned by the end of the training period. Apprenticeship programs registered with the U. S. Department of Labor, Bureau of Apprenticeship and Training or with a state apprenticeship agency recognized by the Bureau and training programs approved but not necessarily sponsored by the U. S. Department of Labor, Manpower Administration, Bureau of Apprenticeship and Training will also be considered acceptable if it is being administered in a manner consistent with the equal employment obligations of federal-aid highway construction contracts.

07/08 On-The-Job Training Page 3 of 4

It is normally expected that a trainee will begin training on the project as soon as feasible after start of work utilizing the skill involved and remain on the project as long as training opportunities exist in his/her work classification or until he/she has completed the training program.

Enrollment of trainees in excess of the required number will be permitted, with approval, to allow the contractor to maintain the required continuous effort to complete the training of individual trainees.

Trainees will be paid at least 60 percent of the appropriate minimum journey person's rate specified in the contract for the first half of the training period, 75 percent for the third quarter of the training period, and 90 percent of the last quarter of the training period, unless apprentices or trainees in an approved existing program are enrolled as trainees on this project. In that case, the appropriate rates approved by the Departments of Labor or Transportation in connection with the existing program shall apply to all trainees being trained for the same classification who are covered by these supplemental specifications.

The contractor, prior to the start of training, shall provide written notice to each person to be trained under these supplemental specifications of that person's designation as a trainee, the training program and classification under which training will be provided, the length of the training program, and the hourly wage rate to be paid to the trainee. This requirement shall be fulfilled by use of the Contractor's Trainee Enrollment & Interview Form.

Upon graduation, the contractor shall issue the trainee a certification showing the type and length of training satisfactorily completed along with a permanent photo identification card designating the bearer as a graduate journey person of the appropriate training program.

The contractor shall electronically submit the Contractor's Trainee Enrollment & Interview Form for each employee on the project who is enrolled as a trainee in an approved training program or apprenticeship program. The trainee enrollments shall be submitted to the TPM within the first payroll period in which each trainee or apprentice is assigned to the project.

In order to collect the \$3.00 per hour reimbursement for training, the contractor shall electronically submit to the project engineer's office each week that training is conducted on the project the Contractor's OJT Weekly Reporting Form along with the payroll. For projects where weekly payroll submission is not required, the Contractor's OJT Weekly Reporting Form shall be submitted to the project engineer's office.

At anytime during the life of the project, provided that the item for which training is requested is less than 70 percent complete, a subcontractor may elect to train. The subcontractor should follow the steps described above in order to participate in the on-the-job training program. If the

07/08 On-The-Job Training Page 4 of 4

subcontractor does not utilize a previously approved training program, he/she is directed to develop and submit a training program to the TPM for approval by LADOTD and FHWA.

Contractors are to train according to their work force needs and as training opportunities exist on a project. If a trainee graduates from a training classification, training opportunities no longer exist in the approved classification, or a contractor's work force needs change, a trainee could be enrolled in a different classification. The Contractor's OJT Change Form is to be used when these circumstances necessitate enrolling a current trainee or a graduate in a new classification. Multiple enrollments of an individual should not be used to diminish the objectives of these specifications, but to enhance the trainee's career growth, benefit the contractor's operations, and improve the contracting industry overall.

All required forms can be found on the LADOTD website on the Compliance Programs page and the Construction Letting Information page under Doing Business with DOTD. Instructions for completing any required form may be obtained from the TPM.

It is the goal of the LADOTD/LAGC partnership to maintain a voluntary on-the-job training program, but revisions to the program may be deemed necessary should participation fall below acceptable levels.

### STATE OF LOUISIANA

### I-10 & I-12 COLLEGE DR FLYOVER RAMP DESIGN-BUILD PROJECT

EAST BATON ROUGE PARISH

STATE PROJECT NO. H.013897 FEDERAL PROJECT NO. H013897

### **REQUEST FOR PROPOSALS**

February 11, 2020 CONFORMED COPY

**CONTRACT DOCUMENTS** 

**DB SECTION 115 – PROJECT CLOSEOUT** 







#### **DB SECTION 115**

#### PROJECT CLOSEOUT

#### DB 115-1 PURPOSE

This Section describes methods for the Design Builder, , LA DOTD and/or LA DOTD's designated representative to use in processing project closeout of construction documentation. The LA DOTD representative will be responsible for submitting the Final Documents.

#### DB 115-2 REQUIRED FINAL DOCUMENTATION FOR DB PROJECTS

#### **DB 115-2.1 VERIFICATION OF THE FINAL QUANTITIES**

- A) Price Centers (as defined in DB Section 109) will be used as the recap of quantities. Each price center shall be grouped with a total price per price center identified. The LA DOTD representative and the LA DOTD Project Manager will sign indicating all price centers have been paid. Signing may be on each individual page or on a cover sheet indicating all subsequent sheets that are included.
- B) The Summary of Final Quantities report from Site Manager shall be printed and signed by the LA DOTD representative .
- C) Final Partial Estimate shall include any deductions for any failing materials not removed and replaced. Each deduction should be shown separately.
- D) Recap of Weather and Workdays- Print recap in Site Manager and LA DOTD representative shall sign.
- E) The Design Builder Construction Quality Control Manager will sign and submit a Summary of all test results transmitted in the Quarterly Reports (as defined in the CQAP) taken, with the failing samples and/or NCR explanations, along with any omissions to the LA DOTD representative for review. The LA DOTD representative will review and sign, then submit to the LA DOTD Project Manager.
  - 1. The DB will submit copies of the NCR's, RFI's, and any Design Exceptions. These copies may be scanned and on a disk.

#### DB 115-2.2 AS-BUILT PLANS

As-Built Plans will be submitted with a certification statement and signed/sealed by the responsible engineer, Design Quality Manager, and the Construction Quality Control Manager for the Design-

Builder. Sheets will be indexed, but red lined copies will not be required based on the DB process which allows the Design-Builder to continue design development throughout the process. As-Built Plans will not require renumbering to a consecutive numbering system, since the final As-Built Plans at the Project completion are a combination of the As-Built Plans produced for each Design Unit. The final As-Built Plans will be organized as a single set of As-Built Plans for the entire Project. The As-Built Plans will be submitted per the requirements of DB Section 111-18 (specifically, DB Sections 111-18.2 and 111-18.3).

**NOTE**: The intent of the "certification statement" and corresponding Construction Quality Control Manager's seal is to attest that Quality Control and Quality Assurance efforts conducted adequate inspection and testing to ensure that the Project was constructed with reasonable conformance with the Plans and specifications and that final constructed conditions are represented in the As-Built Plans depicted.

As-Built Plans for completed Design Units will be submitted to LA DOTD or the LA DOTD representative for review per the requirements of DB Sections 111-11 and 111-11.4.2. and Figure DB 111-11B.

In addition to the As-Build Plans, the Design-Builder shall submit an As-Built Plans revision log sheet with the As-Built Plans to document all Plan revisions throughout the Project duration. The As-Built Plans revision log sheet shall have the date, revision number, sheet number, and a brief description of each revision.

#### DB 115-2.3 CHANGE ORDERS

All original Change Orders will be submitted by the LA DOTD representative.

#### DB 115-2.4 CERTIFICATION OF DOCUMENTATION AND STORAGE

The Design Builder is required to keep all records for a period of five (5) years. The DB shall supply a certified letter indicating where the records are kept, where they can be viewed or made available, and a contact name. These records include all documentation, including but not limited to Traffic Control Logs and Videos, all Correspondence, Material sampling, testing and certifications.

#### **DB 115-2.4.1 Traffic Control Logs**

The Design-Builder will submit a certified letter that the Traffic Control Logs were kept for the project. The logs and videos will not be submitted unless requested otherwise.

#### **DB 115-2.4.2 Specifications**

The Design-Builder will submit a certified letter indicating what specifications were adopted for the project.

#### **DB 115-2.4.2 Notice of Termination**

The Design-Builder will supply any certificate of release, agreements or rights of entries required for the project. The LA DOTD representative will verify the Notice of Termination (NOT) is completed if an NOI was performed.

#### DB 115-2.5 MATERIAL DOCUMENTATION (AKA 2059)

At project acceptance, the Design-Builder, or their CQCF, must have all material certifications, and sampling and testing results assembled per material and searchable as to be able to locate individual material data if ever the need arises. (i.e. per lot, zone, or bent number). Although, this material documentation will not be submitted with the final documents, the LA DOTD representative will review these records for completeness and provide the District Lab Engineer or LA DOTD Project Manager a recommendation for acceptance. The District Lab Engineer or LA DOTD Project Manager may use the representatives' recommendation or opt to do his own analysis prior to signing the Summary of Test Results. Once the DB documentation has been reviewed, the documents are returned to the DB for inclusion in project record storage.

The LA DOTD representative shall assemble all Owner Verification (OV) sampling and testing documentation per material. This documentation is turned in to the LA DOTD with final documentation.

#### DB 115-2.6 MASTER STRUCTURE SUMMARY

The Design-Builder is to meet with the LA DOTD representative to develop a Master Structure Summary for any structures built.

#### DB 115-2.7 FINAL INSPECTION AND ACCEPTANCE

The Design Builder will notify the LA DOTD representative of completion of work. At that time, the Design-Builder, the CQCM and the LA DOTD representative will perform a pre-final inspection to identify all work items to be completed prior to project acceptance. LA DOTD representative will recommend the contract for acceptance to the LA DOTD Project Manager when all work has been satisfactorily completed, the final inspection made, and all DB documentation has been submitted and approved.

The LA DOTD has the responsibility and authority for the Final Acceptance of all Work.

Final Acceptance will be based upon satisfactory completion of all the Work in accordance with the Contract Documents including the satisfactory fulfillment of the Design-Builder's Construction Quality Management Plan, which is an integral part of the Project CQAP, and the completion of Final Inspection by LA DOTD.

The Design-Builder shall complete all Work and provide all documents, certifications, and other information in accordance with the Contract Documents. The Final Acceptance decision will be in part based on the Design-Builder's CQCF construction inspection and inspection audit, the OVF construction inspection for quality acceptance, QC testing, verification testing, Independent Assurance testing and the final Inspection. Any deviations from the sampling and testing methods and frequencies indicated the Construction Quality Management Plan or the Design-Builder's Project Specifications will require LA DOTD's Approval prior to the start of construction on any affected Work. If there is a discrepancy between the Design-Builder's Project Specifications, Quality Management Plan or the Project CQAP, the more stringent requirements will apply unless otherwise agreed in writing by the LA DOTD.

Final Acceptance will also require certificates of compliance and/or Manufacturer's test results where specified in the Design-Builder's Project Specifications or the Construction Quality Management Plan.

Deficient Materials and products must be brought into compliance with Contract requirements or replaced. The method of reconciliation will be noted in the log of failed tests.

# STATE OF LOUISIANA

# I-10 & I-12 COLLEGE DR FLYOVER RAMP DESIGN-BUILD PROJECT

EAST BATON ROUGE PARISH

STATE PROJECT NO. H.013897 FEDERAL PROJECT NO. H013897

# **REQUEST FOR PROPOSALS**

February 11, 2020 CONFORMED COPY

**CONTRACT DOCUMENTS** 

# PART 3 – DESIGN REQUIREMENTS AND PERFORMANCE SPECIFICATIONS







# TABLE OF CONTENTS

1.0		GENERAL	1
	1.1	PURPOSE	1
2.0		DESIGN REQUIREMENTS	1
	2.1	SCOPE	1
	2.2	PROCEDURES	1
	2.2.1	Format	1
	2.2.2	Deviations	
	2.3	SUPPORTING ENGINEERING INFORMATION	<u>2</u> 2
	2.3.1	Surveying	<u>2</u> 2
	2.3.2	Geotechnical	
	2.3.3	CADD	
	2.3.4	Traffic	<u>2</u> 2
	2.4	DESIGN CODES AND MANUALS	
	2.5	HISTORIC PRESERVATION	<u>3</u> 3
	2.6	PROJECT-SPECIFIC DESIGN PARAMETERS	<u>3</u> 3
	2.7	SAFETY CONSIDERATIONS	<u>3</u> 3
	2.7.1	Geometrics	<u>3</u> 3
	2.8	DESIGN WAIVERS/DESIGN EXCEPTIONS OR NON-STANDARD FEATURES	<u>3</u> 3
3.0		PERFORMANCE SPECIFICATIONS	<u>4</u> 4
	3.1	STANDARDS AND REFERENCES	<u>4</u> 4
	3.2	LIST OF PERFORMANCE SPECIFICATIONS	

#### 1.0 GENERAL

#### 1.1 PURPOSE

This Part 3 – Design Requirements and Performance Specifications establishes basic design and performance requirements to be used in the design and construction of the Project.

Section 2.0 provides direction on certain aspects of design applicable throughout the Project and the requirements to be followed for the design in the event a Project element or component is not covered by a performance specification.

Section 3.0 includes both the broad design and performance parameters, usually in the form of recognized standards, under which components and elements of the Project are to be designed and the specifically defined design and performance requirements relative to the Project.

# 2.0 DESIGN REQUIREMENTS

Design is to be directed toward minimum feasible costs for design, construction, and maintenance expense and minimum disruption of local access and communities.

#### 2.1 SCOPE

The design requirements, both broad and flexible as defined by standards and references and Project specific design parameters as defined under Section 2.6, are contained in each performance specification and govern the design of that Project element. Each performance specification lists the precedence of the design requirements.

#### 2.2 PROCEDURES

#### **2.2.1** Format

The Design-Builder shall prepare Design Plans and Project Specifications for the Project to the LA DOTD's guidelines for general content and format and in accordance with the Contract.

#### 2.2.2 Deviations

Deviations may be made within the framework of these design requirements to meet the requirements of this Section 2.0 and the performance specifications to meet the requirements of a particular situation. However, any deviation, discrepancy, or unusual solution requires approval by the LA DOTD's Project Manager before it can be included in the design. It is the responsibility of the Design-Builder to identify, explain, and justify any deviation from the established criteria and to secure the necessary approval from the LA DOTD's Project Manager as described in the Project's management plan.

#### 2.3 SUPPORTING ENGINEERING INFORMATION

# 2.3.1 Surveying

Topographic survey information for the Project is contained in Part 5- Engineering Data. The LA DOTD is currently performing a property survey and is anticipated to be complete in March 2020.

#### 2.3.2 Geotechnical

Geotechnical data is contained in Part 5 – Engineering Data. The Design-Builder shall conduct additional geotechnical investigations, analyses, design, and construction in accordance with the Geotechnical Performance Specification (*see* Appendix A to this Part 3 – Design Requirements and Performance Specifications).

#### 2.3.3 CADD

CADD formatting for Design and As-Built Plans shall conform to the LA DOTD's Software and Deliverable Standards for Electronic plans:

 $\underline{http://wwwsp.dotd.la.gov/Inside\_LaDOTD/Divisions/Engineering/Electronic\_Plans\_Delivery/Pages/default.aspx}$ 

# 2.3.4 Traffic

The draft Memorandum of Understanding (MOU) for the "Interchange Modification Report (IMR) – Directional Ramp from I-10 WB to College Drive," between the LA DOTD and Federal Highway Administration (FHWA), is included in the Reference Documents. The final MOU will be contained in Part 5 – Engineering Data in the final RFP.

#### 2.4 DESIGN CODES AND MANUALS

In addition to these requirements listed in this Section 2.0 and the performance specifications, the Designer must comply with all other applicable and currently effective engineering codes and standards, including those of the various federal, state, and local jurisdictions.

Unless specified by year or date, cited publications refer to the most recent issue, including interim publications, in effect on the Proposal due date. Responsibility for design remains with the Design-Builder in accordance with the terms and conditions of the Contract. If a code, manual, or standard is subsequently modified, the Design-Builder shall notify the LA DOTD of such modification(s) and request the LA DOTD's decision regarding application of the modification(s). If the LA DOTD directs the Design-Builder to comply with the modifications and any change in the cost or time of performance results, such change shall be covered by a change order.

Specific codes and standards include, but are not limited to, the following:

A) LA DOTD Minimum Design Guidelines, urban freeway preferred values, 60 mph design speed;

- B) LA DOTD Minimum Design Guidelines, urban arterial preferred values, 45 mph design speed;
- C) LA DOTD Minimum Design Guidelines, interstate ramp preferred values, minimum 45 mph design speed;
- D) AASHTO A Policy on Geometric Design of Highways and Streets (Desirable Values);
- E) AASHTO Roadside Design Guide;
- F) Manual on Uniform Traffic Control Devices (MUTCD); and
- G) Construction Quality Assurance Program for this Design-Build Project (CQAP).

#### 2.5 HISTORIC PRESERVATION

Historic preservation shall comply with the environmental documents and the Environmental Performance Specification (*see* Appendix A to this Part 3 – Design Requirements and Performance Specifications).

#### 2.6 PROJECT-SPECIFIC DESIGN PARAMETERS

Project-specific design parameters are included under their appropriate and respective performance specifications. Project-specific design parameters may include, but are not limited to, design parameters specific to the Project, such as, bridge loadings, design life, design speed, forecasted traffic volumes, number of lanes and lane widths, stopping sight distance, horizontal curvature, superelevation, vertical curves, horizontal and vertical alignments, grades, roadside clear zone width, and minimum main span clearances.

## 2.7 SAFETY CONSIDERATIONS

#### 2.7.1 Geometrics

Safety geometrics are included in the applicable performance specifications in Appendix A to this Part 3 – Design Requirements and Performance Specifications.

#### 2.8 DESIGN WAIVERS/DESIGN EXCEPTIONS OR NON-STANDARD FEATURES

Every effort shall be made to meet the approved LA DOTD Design Guidelines for all Projects. Design waivers/design exceptions shall only be considered by the LA DOTD when the design waiver/design exception supports an alternative technical concept or on a case-by-case basis, at specific locations, where the Design-Builder demonstrates that substantial benefits to the Department and the public would accrue from the Design-Builder's recommendation. Design waivers/design exceptions or the use of non-standard features will require the approval of LA DOTD and/or the FHWA. However, no assurance is made that such design waivers/design exceptions will be approved. All design waiver/design exception requests shall be submitted in accordance with the LA DOTD design report process utilizing the "Design Report for 2017 Minimum Design Guidelines" form and instructions.

#### 3.0 PERFORMANCE SPECIFICATIONS

The performance specifications included in this Part 3 – Design Requirements and Performance Specifications establish requirements that the Design-Builder's Work shall achieve. The performance specifications are intended to provide clear requirements for how the finished product is to perform while allowing the Design-Builder considerable flexibility in selecting the design, means, materials, components, and construction methods used to achieve the specified performance.

#### 3.1 STANDARDS AND REFERENCES

Standards and references are cited within the performance specifications. The following distinction between "standards" and "references" apply. Standards constitute a further elaboration of the requirement. References constitute advisory or information material, provided for the Design-Builder's benefit, that need not be followed but in some cases provide acceptable solutions already in use by the LA DOTD. In some cases, specific parts of the reference are cited in performance specifications as requirements.

# 3.2 LIST OF PERFORMANCE SPECIFICATIONS

The following is a list of the performance specifications contained in Appendix A to this Part 3 – Design Requirements and Performance Specifications:

- A) Drainage Performance Specification;
- B) Environmental Performance Specification;
- C) Geotechnical Performance Specification;
- D) Intelligent Transportation Systems Performance Specification;
- E) Lighting Performance Specification;
- F) Maintenance During Construction Performance Specification;
- G) Maintenance of Traffic Performance Specification;
- H) Pavement Structure Performance Specification;
- I) Permanent Traffic Control Performance Specification;
- J) Project Office and Field Office Performance Specification;
- K) Public Information Performance Specification;
- L) Right-of-Way Acquisition Performance Specification;
- M) Roadway Performance Specification;
- N) Sound Barriers Performance Specification;

- O) Structures Performance Specification; and
- P) Utilities Performance Specification.

# STATE OF LOUISIANA

# I-10 & I-12 COLLEGE DR FLYOVER RAMP DESIGN-BUILD PROJECT

EAST BATON ROUGE PARISH

STATE PROJECT NO. H.013897 FEDERAL PROJECT NO. H013897

# **REQUEST FOR PROPOSALS**

February 11, 2020 CONFORMED COPY

**CONTRACT DOCUMENTS** 

# PART 3 – DESIGN REQUIREMENTS AND PERFORMANCE SPECIFICATIONS

# APPENDIX A – PERFORMANCE SPECIFICATIONS







# TABLE OF CONTENTS OF PERFORMANCE SPECIFICATIONS

DRAINAGE	.1
ENVIRONMENTAL	.4
GEOTECHNICAL	.8
INTELLIGENT TRANSPORTATION SYSTEMS	.19
LIGHTING	.26
MAINTENANCE DURING CONSTRUCTION	.3133
MAINTENANCE OF TRAFFIC	. <del>37</del> <u>39</u>
PAVEMENT STRUCTURE	. <del>42</del> <u>44</u>
PERMANENT TRAFFIC CONTROL	.46 <u>48</u>
PROJECT OFFICE AND FIELD OFFICE	. <del>50</del> <u>52</u>
PUBLIC INFORMATION	. <del>53</del> <u>55</u>
RIGHT-OF-WAY ACQUISITION	. <del>55</del> <u>57</u>
ROADWAY	. <del>65</del> 67
SOUND BARRIERS	. <del>69</del> 71
STRUCTURES	. <del>73</del> <u>75</u>
UTILITIES	<del>79</del> 81

# DRAINAGE PERFORMANCE SPECIFICATION

#### 1.0 INTRODUCTION

The Design-Builder shall plan, design, construct, and implement drainage in accordance with the criteria established in this Drainage Performance Specification. The Design-Builder shall abide by the standards in this Performance Specification and elsewhere in the Contract as they pertain to drainage facilities, including the National Pollutant Discharge Elimination System (NPDES) and other permit requirements. The Design-Builder shall obtain clarification of any unresolved ambiguity within this Drainage Performance Specification prior to proceeding with design and/or construction.

#### 2.0 PERFORMANCE GOALS

The Design-Builder shall meet the following performance goals:

- A) Storm drains, cross drain pipes, side drain pipes and box culverts must be sized in accordance with the Standards listed in Section 3.1 of this Specification;
- B) Side drains under State or Federal routes or that serve as an outfall for a cross drain shall be designed as cross drains in accordance with the standards listed in Section 3.1 of this Specification;
- C) Comprehensive and maintenance-friendly drainage system that considers all drainage features within the project limits;
- D) Constructible drainage system which minimizes impacts to existing drainage components;
- E) Drainage components constructed out of materials that meet or exceed design service life as defined in the LA DOTD Hydraulics Manual; and
- F) Drainage structures extended beyond the clear zone.

Determination of Performance Goal attainment is at the sole discretion of the LA DOTD.

#### 3.0 STANDARDS AND REFERENCES

Standards cited in this Specification are LA DOTD's Drainage Standards and shall be followed.

References cited in this Specification are LA DOTD's Drainage Guidelines and are suggestions to be followed.

Should the requirements in any standard or reference conflict with those in another, the standard or reference highest on the lists presented below shall govern. Unless specified by year and date, items listed as standards or references in this Specification shall be the latest edition(s) in effect on the Proposal Due Date.

In the event of any inconsistency between the requirements (as set forth in Section 5.0), the standards (as identified in Section 3.1), or the references (as identified in Section 3.2), the inconsistency shall be resolved by giving precedence in the following order: (A) requirements; (B) standards; and (C) references.

# 3.1 STANDARDS

- A) Louisiana Standard Specifications for Roads and Bridges, Supplemental Specifications and Special Provisions;
- B) LA DOTD Engineering Directives and Standards Manual (EDSM);

  <a href="http://wwwsp.dotd.la.gov/Inside\_LaDOTD/Divisions/Engineering/EDSM/Pages/default.aspx">http://wwwsp.dotd.la.gov/Inside\_LaDOTD/Divisions/Engineering/EDSM/Pages/default.aspx</a>
- C) LA DOTD Hydraulics Manual; and
- D) LA DOTD Standard Plans.

 $\underline{http://wwwsp.dotd.la.gov/Inside\ LaDOTD/Divisions/Engineering/Standard\ P}\\ lans/Pages/default.aspx\ .$ 

#### 3.2 REFERENCES

- A) LA DOTD Roadway Design Procedures and Details;
- B) LA DOTD User's Manual for Hydraulics Programs;
- C) FHWA HEC-18 and HEC-20 for Scour Analysis; and
- D) LA DOTD Special Details.

#### 4.0 SCOPE

The Design-Builder shall plan, design, and construct all drainage related work as necessary to conform to the Contract Documents, Part 1 – Design Build Agreement, Appendix A - Project Scope.

# 5.0 REQUIREMENTS

The Design-Builder shall address the following project specific requirements:

- A) Provide drainage facilities designed to safely and efficiently handle stormwater runoff and to satisfy environmental commitments.
- B) Provide a hydraulics report which addresses the requirements of the LA DOTD Hydraulics Manual. The report shall identify the drainage areas and systems within the project limits that are impacted by the Design-Builder's design; and
- C) Plastic pipe shall not be allowed except in the application as described in the reference EDSM II.2.1.1, Revised Pipe Policy.

# ENVIRONMENTAL PERFORMANCE SPECIFICATION

#### 1.0 INTRODUCTION

The Design-Builder shall plan, design, construct, and implement the Project in accordance with the criteria established in this Environmental Performance Specification. The Design-Builder shall prepare its design and conduct its construction activities such that no action or inaction on the part of the Design-Builder shall result in non-compliance with state or federal environmental laws, regulations, and Executive Orders, including, but not limited to, the Clean Water Act, Sections 401, 402, and 404, as amended; the Clean Air Act, as amended; the Endangered Species Act, as amended; Section 106 of the National Historic Preservation Act, as amended; the State and Local Coastal Resources Management Act, as amended; and Title VI of the Civil Rights Act, as amended, compliance with the Rivers and Harbors Act of 1899 as amended. It is the Design-Builder's responsibility to obtain clarification of any unresolved ambiguity within this Environmental Performance Specification prior to proceeding with design and/or construction.

#### 2.0 PERFORMANCE GOALS

The Design-Builder shall meet the following performance goals:

- A) Environmentally friendly highway design and construction;
- B) Adherence/compliance with all applicable mitigation commitments and environmental permits and their conditions;
- C) Avoidance and minimization of impacts to the natural and human environment to the extent feasible and practical; and
- D) Minimization of the clearing of trees within the Project Limits.

Determination of Performance Goal attainment is at the sole discretion of the LA DOTD.

#### 3.0 STANDARDS AND REFERENCES

Standards cited in this Specification are LA DOTD's Environmental Standards and shall be followed.

References cited in this Specification are LA DOTD's Environmental Guidelines and are suggestions to be followed.

Should the requirements in any standard or reference conflict with those in another, the standard or reference highest on the lists presented below shall govern. Unless specified by year and date, items listed as standards or references in this Specification shall be the latest edition(s) in effect

on the Proposal Due Date.

In the event of any inconsistency between the requirements (as set forth in Section 5.0), the standards (as identified in Section 3.1), or the references (as identified in Section 3.2), the inconsistency shall be resolved by giving precedence in the following order: (A) requirements; (B) standards; and (C) references.

### 3.1 STANDARDS

- A) LA DOTD State Project No. H.013897 I-10 & I-12 College Dr. Flyover Ramp Project, East Baton Rouge Parish, Categorical Exclusion, anticipated acceptance April 2020;
- B) Environmental permits, including but not limited to, the USACE Section 10/404 Permit, [No. to be assigned]; and the LDEQ Section 401 Permit, anticipated approvals June 2020; Letter from United States Army Corps of Engineers to N. Wade, dated February 21, 2020, including Application for Department of the Army Permit, dated February 5, 2020;
- C) The LDEQ <u>Clean Water Act Section 402</u>, <u>Storm Water permit</u> (<u>Louisiana</u> Pollutant Discharge Elimination System Permit); and
- D) Louisiana Standard Specifications for Roads and Bridges, Supplemental Specifications and Special Provisions.

# 3.2 REFERENCES

A) Wetland Findings, State Project No: H.013897, I-10 & I-12 College Dr. Flyover Ramp Project, East Baton Rouge Parish, anticipated approval April 2020. Including the associated report maps and GIS files which locate the physical position of the wetlands.

#### 4.0 SCOPE

The Design-Builder shall plan, design, and construct all related project work as necessary to conform to the Contract Documents, Part 1 – Design Build Agreement, Appendix A - Project Scope.

# 5.0 REQUIREMENTS

# 5.1 ENVIRONMENTAL COMPLIANCE MANAGER (ECM)

The Design-Builder is required to provide an ECM as part of the Design-Build team for the duration of the Project. The ECM must be responsible for the Design-Builder's environmental compliance. The ECM must have prior experience in areas of construction oversite and

environmental monitoring and must have the authority to stop work. The ECM shall ensure that the Project complies with the terms and conditions of the environmental permits, as well as with state and federal environmental laws and regulations.

#### 5.2 PERMITS

The LA DOTD has initiated the permitting process for the following environmental permits; the United States Army Corps of Engineers (USACE) Section 10/404 Permit and a Louisiana Department of Environmental Quality (LDEQ) Section 401 Permit. It is anticipated permits will be issued prior to the Notice to Proceed (NTP) has been determined that these permits are not required based on the conceptual layout; however, if changes are required due to the design and construction of the Project, the Design-Builder shall re-evaluate and complete the permitting process. The Design-Builder shall obtain the Louisiana Department of Environmental Quality, Clean Water Act Section 402, Storm Water permit (Louisiana Pollutant Discharge Elimination System (LPDES) Storm Water General Permit for Construction Activities LAR 600000). The Design-Builder shall obtain the necessary approvals, permits and/or clearances for all construction related activities such as, but not limited to, material pits, staging yards, and haul roads that are located outside the scope of the original permits. The Design-Builder's responsibilities include, but are not limited to, cultural resources surveys, wetland delineations, biological surveys, and related tasks required to obtain the necessary approvals and permits. The Design-Builder is responsible for ensuring that all required permits are obtained from the appropriate entities prior to implementing any work requiring such a permit. Any fees or compensatory mitigation required by the permitting agencies will be the responsibility of the Design-Builder.

# 5.3 MITIGATION MEASURES AND COMMITMENTS

The Any mitigation measures and Project commitments included in the original permits must be incorporated in the Design-Builder's plans and Project specifications and implemented as part of Project construction. The specific mitigation measures and commitments to be implemented by the Design-Builder are listed in the Summary of Mitigation and Permits in the Environmental Categorical Exclusion (CE) document. The Design-Builder is responsible for implementing and adhering to all permit conditions in addition to those commitments listed in the CE document for this Project including but not limited to those listed in Section 5.3.1 through 5.3.4.

#### 5.3.1 Noise and Air

During construction, the Design-Builder shall implement measures to minimize adverse noise impacts. This includes, but is not limited to, locating noisy equipment away from noise sensitive receptors when possible, enclose air compressors and use mufflers on all engines, avoid impact pile driving where possible in noise sensitive areas, and avoid nighttime activities in residential areas.

During construction, the Design-Builder shall minimize air quality impacts through a combination of fugitive dust control, equipment maintenance, and compliance with state and

local regulations. Adaptive measures may be necessary during soil cement base construction to minimize dust effecting the travel lanes of the interstate.

## **5.3.2** Trees

Design-Builder shall work with Baton Rouge Green (BRG) to minimize and mitigate impacts, within project limits, to trees maintained by BRG as shown on BRG Tree Inventory.pdf included in the Reference Documents. Prior to construction, Design-Builder shall submit, for Approval, to LA DOTD and BRG, a layout identifying areas of impact and the trees to be removed, protection zones and enforcement methods that ensure the trees within the tree protection zones are not damaged. The Design-Builder shall reimburse BRG for installation of tree protection zones around trees that are to remain for the duration of the Project. Design-Builder shall remove trees that have been identified for removal. The Design-Builder and BRG shall identify any trees that have been damaged or destroyed. The Design-Builder shall reimburse BRG for the actual replacement & establishment costs for trees that have been removed and any trees that have been damaged or destroyed. The replacement of identified trees and any trees that are damaged or destroyed during the Project shall be performed by BRG on a 1.5 replacement:1 removed basis.

# 5.3.3 Archaeological

If archaeological artifacts or human remains are discovered during the process of construction, construction in the area of the discovery shall stop and the area shall be secured. The Design-Builder shall notify the LA DOTD immediately so that the State Historic Preservation Office and interested Tribal Governments may be contacted.

# **5.3.4** Debris Stockpiles

Construction practices shall be implemented by the Design-Builder to maintain the surrounding area clear of debris and other obstacles that will cause the accumulation and prevent the flow of water in the flood plain areas. The Design-Builder shall avoid placing stockpiles in wetland areas.

# GEOTECHNICAL PERFORMANCE SPECIFICATION

#### 1.0 INTRODUCTION

The Design-Builder shall conduct geotechnical investigations, analyses, design, and construction in accordance with the criteria established in this Geotechnical Performance Specification. It is the Design-Builder's responsibility to obtain clarification of any unresolved ambiguity within this Geotechnical Performance Specification prior to proceeding with design and/or construction.

#### 2.0 PERFORMANCE GOALS

The Design-Builder shall meet the following performance goals:

- A) Project Design which meets or exceeds the requirements set forth in this Specification; and
- B) Geotechnical design for all project components that is cost-effective, minimizes future maintenance cost, and is compatible with subsurface conditions as proven through local experience and design.

Determination of Performance Goal attainment is at the sole discretion of the LA DOTD.

#### 3.0 STANDARDS AND REFERENCES

Standards cited in this Specification are LA DOTD's Geotechnical Standards and shall be followed.

References cited in this Specification are LA DOTD's Geotechnical Guidelines and are suggestions to be followed.

Should the requirements in any standard or reference conflict with those in another, the standard or reference highest on the lists presented below shall govern. Unless specified by year and date, items listed as standards or references in this Specification shall be the latest edition(s) in effect on the Proposal Due Date.

In the event of any inconsistency between the requirements (as set forth in Section 5.0), the standards (as identified in Section 3.1), or the references (as identified in Section 3.2), the inconsistency shall be resolved by giving precedence in the following order: (A) requirements; (B) standards; and (C) references.

# 3.1 STANDARDS

A) Louisiana Standard Specifications for Roads and Bridges, Supplemental

Specifications and Special Provisions;

- B) AASHTO LRFD Bridge Design Specifications;
- C) AASHTO LRFD Bridge Construction Specifications;
- D) LA DOTD Bridge Design and Evaluation Manual (BDEM), including memorandums and any revisions; and
- E) The following FHWA Geotechnical Engineering Circulars (GEC):
  - FHWA GEC 008 Design and Construction of Continuous Flight Auger Piles
  - FHWA GEC 010 Drilled Shafts: Construction Procedures and LRFD Design Methods
  - FHWA GEC 011 Design and Construction of Mechanically Stabilized Earth Walls and Reinforced Soil Slopes: Volumes I and II
  - FHWA GEC 012 Design and Construction of Driven Pile Foundations: Volumes I, II, and III
  - FHWA GEC 013 Ground Modification Methods Reference Manual: Volumes I and II

FHWA web link: <a href="https://www.fhwa.dot.gov/engineering/geotech/index.cfm">https://www.fhwa.dot.gov/engineering/geotech/index.cfm</a>

# 3.2 REFERENCES

A) For FHWA Geotechnical Publications, Manuals and Guidelines refer to the following web link:

https://www.fhwa.dot.gov/engineering/geotech/index.cfm

B) For LA DOTD Geotechnical Publications, Manuals and Guidelines refer to the following web link:

http://wwwsp.dotd.la.gov/Inside\_LaDOTD/Divisions/Engineering/Pavement\_Geotechnical/Pages/Forms-And-Downloads.aspx

C) LA DOTD Standard Drawings; and

D) NCHRP Report 507 - Load and Resistance Factor Design (LRFD) for Deep Foundations;

## 4.0 SCOPE

The Design-Builder shall plan, design, and construct all geotechnical related work as necessary to conform to the Contract Documents, Part 1 – Design Build Agreement, Appendix A - Project Scope.

# 5.0 REQUIREMENTS

## 5.1 GEOTECHNICAL REPORTING

# **5.1.1** Geotechnical Planning Report

The Design-Builder shall prepare a Geotechnical Planning Report for the Project and submit the Geotechnical Planning Report within 60 days from Notice to Proceed for Consultation and Written Comment. The Geotechnical Planning Report shall include a detailed method statement describing the general philosophy and methods of design and construction and the rationale for selection of the proposed construction methods for all geotechnical and foundation aspects of the Project. The method statement shall indicate how material and design details shall match selected construction methods, construction details, and the soil and groundwater environment for the site.

The Design-Builder shall provide an outline of the equipment and methods proposed for foundation and earthwork construction and demonstrate how they are consistent with the design approach and assumptions. The outline presented shall comply with the Geotechnical Performance Specification requirements and shall demonstrate an understanding of the ground conditions and Project constraints as defined within this Contract.

The Design-Builder shall submit the following technical information with the Geotechnical Planning Report:

- A) A description of geology and various ground types to be encountered along the alignment;
- B) A description of the geotechnical information to be collected and analyzed;
- C) Assessment of the engineering properties of all site related soil types, including the expected average and range of soil strengths and deformation properties;
- D) Recommended design parameters (preliminary) for all site related soil types;
- E) Anticipated ground behavior and categorization of ground during excavation,

filling, and foundation and retaining structure construction;

- F) Support of excavation and groundwater control considerations;
- G) A narrative describing how any interpretation was derived from the geotechnical data;
- H) Consideration for, discussion of, and rationale for protection of existing structures, bodies of water, and environmentally or historically sensitive areas; and
- I) Any pertinent geotechnical data used as a basis for selection, design, and installation of the proposed foundation elements.

The Geotechnical Planning Report shall define the engineering and design approach that will be followed in order to develop technically and environmentally acceptable and durable foundations, cut and fill slopes, retaining structures, and geotechnical designs for the Project.

# **5.1.2** Geotechnical Design Reports

The Design-Builder shall prepare a Geotechnical Design Report and submit the Geotechnical Design Report within the Baseline Project Schedule for Consultation and Written Comment. Individual Geotechnical Design Reports may be submitted for specific design elements or structures. Each Geotechnical Design Report will be Approved by LA DOTD prior to construction of any geotechnical elements included in the report. The Geotechnical Design Report shall discuss all aspects of the required geotechnical effort and final design and analysis, including the following:

- A) Any additional geotechnical data not previously noted used as a basis for selection, design, and installation of the proposed foundation elements;
- B) Additional Subsurface investigations;
- C) Determination of geotechnical and foundation design parameters;
- D) Embankment and fill settlement and slope stability analysis;
- E) Retaining wall design and analysis;
- F) Reinforced Soil Slope Design;
- G) Ground improvement or treatment of in-situ soils;
- H) Selection, design, and analysis of foundation systems;

- I) Lateral and vertical earth pressures;
- J) Expected serviceability and durability of proposed solutions; and
- K) Planned field testing and monitoring programs, including pile and drilled shaft integrity and load testing and ground improvement testing. The Design-Builder shall include specifications and plans presenting the type, purpose, number, location, and procedures for each test and the recording and reporting procedures. Testing and monitoring of deep foundations shall be in accordance with the applicable LA DOTD, ASTM, and AASHTO specifications.

# 5.1.3 Geotechnical Instrumentation and Monitoring Interim Reporting

The Design-Builder shall prepare geotechnical instrumentation and monitoring interim reports and submit them to LA DOTD for Approval of deep foundations, ground improvement measures, and other geotechnical elements. The geotechnical instrumentation and monitoring interim reports shall consist of the following:

- A) Installation records and integrity testing records of deep foundations (submitted on a bent, pier, or group basis);
- B) Load testing records after completion of each load test;
- C) Settlement monitoring results (submitted not less than every two weeks); and
- D) Installation records of soil improvement measures.

# 5.1.4 Geotechnical Instrumentation and Monitoring Final Report

The Design-Builder shall prepare and submit a geotechnical instrumentation and monitoring final report to the LA DOTD with the results of all field verification testing, integrity testing, and instrumentation/monitoring. The geotechnical instrumentation and monitoring report shall be logically organized by structure, site, or similar geotechnical elements. All installation and testing records shall conform to AASHTO or to applicable ASTM designations when not specified in AASHTO. The geotechnical instrumentation and monitoring report shall include the following:

- A) Installation records of all deep foundations and soil improvement measures;
- B) Integrity testing records of all applicable deep foundations;
- C) Load testing records of all applicable deep foundations;
- D) Description of load testing results their application to final foundation design;

- E) Settlement monitoring data; and
- F) Description of any installation difficulties or deviations from initial design.

# 5.2 SUBSURFACE INVESTIGATION AND DATA ANALYSIS

A systematic subsurface investigation of the Project site has been performed by the LA DOTD. Information generated from the completed investigations conducted by the LA DOTD has been provided to the Design-Builder for evaluation of the subsurface conditions along the alignment and for concept level design of the various structures. The Design-Builder shall conduct additional investigations in accordance with the scope specified in Contract Documents, Part 1 – Design-Builder deems necessary to establish the geotechnical conditions and to perform all geotechnical and foundation design and analyses.

These additional investigations and testing shall be conducted in accordance with the standard and references identified in Section 3.0.

The Design-Builder shall form its own interpretation of the existing geotechnical data and satisfy itself as to the nature of the ground and sub-soil, the form and nature of the site, and nature of the Work that may affect its detailed design, construction method, and tools.

The additional investigations to be performed by the Design-Builder shall supplement the data provided by the LA DOTD. Subsurface investigation requirements not covered in the AASHTO Specifications are presented in Table 5.2.1. Existing investigation borings may be combined with the additional investigations to comply with the requirements presented in Table 5.2.1. Cone Penetration Test soundings may be considered as an alternative to all borings where the Design-Builder considers it appropriate provided that a sufficient number of borings are performed at each Cone Penetration Test sounding location to develop reliable correlation between the boring and Cone Penetration Test results. The Design-Builder shall provide the results of investigations to the LA DOTD in a memo as follows:

- A) The logs of borings;
- B) Cone Penetration Test soundings;
- C) The field records of any field investigations; and
- D) Laboratory test results.

Table 5.2.1 Minimum Requirements for Additional Investigations

Geotechnical Feature	Minimum Investigation Locations	
Roadways	The Design-Builder is required to submit a subgrade soil survey	

Geotechnical Feature	Minimum Investigation Locations
	with samples taken approximately every 1,000 feet along the new roadway alignment. The depth of each boring should be at least 8 feet below the finished roadway elevation or natural ground, whichever is greater, with additional testing requirements for areas of cut/fill greater than 10 feet, which shall be analyzed as Embankment and Cuts. Allowable sampling methods include undisturbed Shelby tube sampling, as well as disturbed auger and direct-push sampling methods. The different layers of the soil strata shall be identified every foot or strata break at the discretion of the lab engineer of record using the AASHTO classification system and the following tests: Atterberg limits, sieve analysis, hydrometer tests, percent organics, moisture content, as well as consolidation testing, pH and resistivity when applicable.
Embankments and Cuts	The spacing between borings shall be no greater than 200 feet. At critical locations, the Design-Builder shall provide a minimum of three borings in the transverse direction to define the existing geological conditions for stability and settlement analysis.
Culverts	A minimum of one boring at each culvert with embankment height greater than five feet. Additional borings shall be provided for long culverts or in areas of erratic subsurface conditions.

# 5.3 GEOTECHNICAL DESIGN

Maximum pile loads, foundation embedment, and geotechnical design for Project structures shall conform to AASHTO LRFD Bridge Design Specifications. The Design-Builder shall consider axial resistance, settlement, down drag, lateral deformation, and scour. The Design-Builder shall not use screw piles or existing foundations. Timber piles and spread footing foundations shall not be used for bridge foundations but may be considered for support of retaining walls in accordance with Section 5.3.2 of the Geotechnical Performance Specification.

The LRFD method shall be used to design the foundations. Foundation types that are not included in the AASHTO Specifications may be allowed, if the Design-Builder provides the properly calibrated resistance factors for Louisiana soils based on the calibration methods presented in NCHRP 507. All backup of the calibration shall be submitted to the LA DOTD for Approval. The LA DOTD may reject the resistance factors at its discretion.

# **5.3.1** Deep Foundations

Concrete for drilled shafts shall be in accordance with Class S Concrete as specified in the LA DOTD Standard Specifications for Roadways and Bridges (herein after Standard Specifications), except that the coarse aggregate shall be size 67, but with a maximum size of 34 inch.

The center to center spacing of drilled shafts and piles shall be at least three times the larger diameter (drilled shaft or pile) of the adjacent foundation elements. This spacing requirement applies to both between the new foundations and between the new and existing foundations.

#### **5.3.1.1** Axial Resistance

Deep foundations shall be analyzed for axial compression and uplift resistance, using static analysis methods in accordance with AASHTO LRFD Bridge Design Specifications. Resistance factors in AASHTO shall be superseded by the following table:

Table 5.3.1: LRFD Strength State Resistance Factors

Method	AASHTO	Locally
	LRFD Factor	Calibrated Factor
Tomlinson's α-method	0.35	0.50
Nordlund/Thurman Method	0.45	0.50
FHWA Modified Gates	0.40	0.50

The effectiveness of base preloading, if used for drilled shafts, shall be demonstrated through bidirectional load tests conducted both prior to and following preloading operations.

# 5.3.1.2 Settlement

The design of deep foundations shall consider the total and differential settlement tolerances of the proposed structures. Settlement and differential settlement shall not exceed the design tolerances, or the tolerances specified in the BDEM, whichever is less. Settlement induced by the deep foundation group in the subsoil shall be evaluated. In addition, settlement of the individual deep foundation elements shall also be evaluated.

# **5.3.1.3** Wave Equation Analysis

The constructability of a pile design and the development of pile driving criteria shall be performed using a wave equation computer program.

## 5.3.1.4 Deep Foundation Testing and Monitoring

Field testing shall be performed for deep foundations in accordance with AASHTO LRFD Bridge Design Specifications and as established in the Geotechnical Design Report. All foundation testing shall be performed by the Design-Builder, using testing personnel or Subconsultants, qualified and experienced in performing and interpreting the required foundation testing. A foundation testing plan shall be submitted to the LA DOTD for Consultation and Written Comment.

Integrity testing consisting of Crosshole Sonic Logging or Thermal Integrity Profiling shall be performed on all drilled shafts. The testing shall be performed in accordance with LA DOTD Standard Specifications for Roads and Bridges.

# 5.3.2 Retaining Wall Design

Retaining walls may consist of mechanically stabilized earth (MSE) walls, cast-in-place concrete cantilever walls, or other types of walls suitable to the required application and all performance requirements. Design life shall adhere to AASHTO LRFD Bridge Design Specifications except for walls supporting structural loads, which shall be designed for a minimum service life of 100 years.

MSE walls used for the Project shall include only those wall systems on the list of qualified wall systems shown on the LA DOTD Pavement and Geotechnical Services Section web page noted below:

 $\underline{http://wwwsp.dotd.la.gov/Inside\_LaDOTD/Divisions/Engineering/Pavement\_Geotechn} \underline{ical/Pages/Forms-And-Downloads.aspx}$ 

## 5.3.2.1 Design Loads

The loads used in the design of permanent Work shall be in accordance with the requirements of the relevant design codes and Standards, except where herein modified or augmented.

Loads due to soils or backfill shall be derived using the maximum values of the saturated densities. Only where it can be clearly demonstrated that the fill is well drained, and will remain well drained in the future, shall any reduction in the degree of saturation be allowed. The submerged densities shall be used for soil unless the location is above the standing water table.

Lateral earth pressures shall be estimated on the basis of the anticipated movement of the structure. For yielding retaining structures, Rankine's active pressure theory shall be used. However, for unyielding structures, where the movement of the structures is not sufficient to mobilize active pressures, and/or where compacted backfill is placed behind the structure, the lateral pressure on the structures shall be evaluated on the basis of anticipated movements, site-specific subsurface conditions and construction methods. The pressure on unyielding structures shall not be less than at-rest pressure. The design of the retaining structures shall be based on the maximum lateral pressures that will develop behind the structures.

Hydrostatic pressure induced by the groundwater table, when present, shall be included in the lateral pressures. Additional hydrostatic pressures and variations in groundwater conditions due to flooding and rapid drawdown conditions shall be considered in the design of the retaining structures.

#### **5.3.2.2** Shallow Foundations

Shallow foundations for retaining walls are permitted where there is a suitable bearing stratum near the surface. Shallow foundations shall not be used where scour or erosion could undermine or adversely impact the performance of the foundation.

Analyses shall estimate the total and differential soil settlement, induced by the foundation loads. The analyses shall consider immediate settlement for granular soils and immediate settlement, primary consolidation and secondary compression for cohesive soils. Shallow foundations shall be designed to maintain wall settlements (total and differential) within the applicable tolerances specified in the FHWA GEC 011 (Section 3.2.).

# 5.3.3 Fill/Embankment Design

Excavations and embankment design and construction shall be in accordance with the requirements of Section 203 of the LA DOTD Standard Specifications for Roads and Bridges. Embankment cross sections shall be in accordance with the requirements of the Roadway Performance Specification.

## **5.3.3.1** Slope Stability

Particular attention shall be given to the design and construction of all soil and rock embankment fill and cut slopes, whether temporary or permanent. The analyses shall consider the effects of deterioration and loss of soil resistance due to local climatic and construction conditions.

Slope stability analyses shall be conducted for all slopes using Spencer's method. Critical non-circular failure surfaces shall be considered. All critical groundwater, seepage, and drainage conditions shall be considered. The minimum factors of safety for static load conditions shall be 1.3 for non-critical slopes and 1.5 for critical slopes (at bridge abutments, wingwalls and existing structures) for permanent embankment slopes. The minimum factor of safety for a rapid drawdown condition shall be 1.1. For non-permanent embankment and earthwork slopes, the minimum safety factor shall be 1.3 under static load conditions. Results of the analysis shall be documented in the Geotechnical Design Report and provided to the LA DOTD for Approval.

#### 5.3.3.2 Settlement

Analyses shall be conducted to estimate the soil settlement induced by the embankment loads. Immediate settlement in granular soils and both immediate and consolidation settlements in cohesive soils shall be considered. Embankments shall be designed to keep estimated total post-construction settlements limited to one inch during the design life of the pavement section. Differential settlement both within fill sections and across fill/structure interfaces shall be limited to 1/300. Embankment settlement shall be monitored and assessed during the duration of the Contract to verify that the specified settlement criteria will be achieved. Results of the analysis shall be documented in the Geotechnical Report and provided to the LA DOTD for Approval.

# 5.3.4 Reinforced Soil Slope (RSS) Design

The design procedures and considerations for reinforced soil slopes shall conform to FHWA GEC 011.

# 5.3.5 Soil Improvement

Soil improvement methods, if needed, shall be compatible with the subsurface conditions, project schedule, installation methods, and proposed geotechnical elements. Soil improvement methods shall be implemented according to FHWA GEC 013.

The performance of all ground improvement techniques shall be verified with a pre-production field testing program developed to demonstrate that the proposed methods and design will provide the ground improvement level required to satisfy the performance requirements specified herein. Results of the analysis shall be documented in the Geotechnical Design Report.

# 5.4 GEOTECHNICAL INSTRUMENTATION AND MONITORING PROGRAM

The Design-Builder shall prepare a geotechnical instrumentation and monitoring program to monitor settlement, lateral movement of temporary and permanent embankments, cuts and structures during construction. The Design-Builder shall extend instrumentation monitoring for a period after completion of construction when long-term performance issues are a concern, at the sole determination of the LA DOTD. For foundations placed within three diameters (the larger of the adjacent pile, pile group, or drilled shaft) of the foundation element, the Design-Builder shall provide settlement monitoring for the new and the existing foundations during construction and one-year post construction.

The design shall protect adjacent structures and utilities against damage due to the construction of the permanent Work. Limiting values of movement (horizontal and vertical) and distortion on each structure and utility within the zone of influence of the Work shall be established and submitted to the LA DOTD for Consultation and Written Review. Instrumentation shall be used to monitor all preload embankments to verify the effectiveness and duration of the surcharge loading. Vibration monitoring shall be performed in according with the requirements in the Environmental Performance Specification.

A detailed geotechnical instrumentation and monitoring program shall be prepared for each structure, utility and embankment affected by the Work, subject to Consultation and Written Review by LA DOTD. The geotechnical instrumentation and monitoring program shall include appropriate types and quantities of monitoring instruments capable of measuring horizontal and vertical movements, soil pore water pressures, vibrations, and noise, as applicable.

The design and distribution of instrumentation shall demonstrate an understanding of the need, purpose and application of each proposed type.

# INTELLIGENT TRANSPORTATION SYSTEMS PERFORMANCE SPECIFICATION

#### 1.0 INTRODUCTION

The relocation of Intelligent Transportation Systems (ITS) conflicting with the construction of the Project shall be done in accordance with the criteria established in this ITS Performance Specification. The Design-Builder may choose to design around existing ITS hardware and associated components where not restricted elsewhere; otherwise, the Design-Builder shall resolve the relocation of any ITS conflicts in accordance with LA DOTD policies and procedures so that there is no loss of service during the Contract Time. It is the Design-Builder's responsibility to obtain clarification of any unresolved ambiguity within this ITS Performance Specification prior to proceeding with design and/or construction.

#### 2.0 PERFORMANCE GOALS

The Design-Builder shall meet the following performance goals:

- A) Design that avoids all ITS conflicts;
- B) Construction methods that ensure existing ITS services are not disrupted; and
- C) Ensure ITS conflicts do not delay the Project

Determination of Performance Goal attainment is at the sole discretion of the LA DOTD.

#### 3.0 STANDARDS AND REFERENCES

Standards cited in this Specification are LA DOTD's ITS Standards and shall be followed.

References cited in this Specification are LA DOTD's ITS Guidelines and are suggestions to be followed.

Should the requirements in any standard or reference conflict with those in another, the standard or reference highest on the lists presented below shall govern. Unless specified by year and date, items listed as standards or references in this Specification shall be the latest edition(s) in effect on the Proposal Due Date.

In the event of any inconsistency between the requirements (as set forth in Section 5.0), the standards (as identified in Section 3.1), or the references (as identified in Section 3.2), the inconsistency shall be resolved by giving precedence in the following order: (A) requirements; (B) standards; and (C) references.

#### 3.1 STANDARDS

- A) National Transportation Communication for ITS Protocol (NTCIP), NTCIP 9001 version v04:
- B) Louisiana Standard Specifications for Roads and Bridges, Supplemental Specifications and Special Provisions;
- C) Baton Rouge Regional ITS Architecture, DOTD;
- D) Louisiana Statewide ITS Architecture, DOTD;
- E) DOTD Policy On Management & Operations Of Traffic Management Centers (TMCs) & Intelligent Transportation Systems (ITS);
- F) Architecture Reference for Cooperative and Intelligent Transportation (ARC-IT), USDOT ITS Joint Program Office (JPO);
- G) NS Item Description for Fiber Optic Cable;
- H) NS Item Description for Fiber Optic Connection Splice;
- I) NS Item Description for Fiber Optic Connection Splice Tray;
- J) NS Item Description for Pullbox, In Ground;
- K) NS Item Description for Splice Closure, Outdoor; and
- L) LA DOTD ITS Website

 $\underline{http://wwwsp.dotd.la.gov/Inside\ LaDOTD/Divisions/Operations/ITS/Pages/default.aspx}$ 

#### 3.2 REFERENCES

- A) LA DOTD ITS Relocation Forms
  - http://wwwsp.dotd.la.gov/Inside\_LaDOTD/Divisions/Operations
- B) LA DOTD Louisiana One Call 811
  - $\frac{http://wwwsp.dotd.la.gov/Inside\_LaDOTD/Divisions/Operations/CallBeforeYouDig/Pages/default.aspx}{}$
- C) USDOT ITS JPO

https://www.its.dot.gov/about/its\_jpo.htm

## 4.0 SCOPE

The Design-Builder shall plan, design, construct, and implement all ITS related work as necessary to conform to the Contract Documents, Part 1 – Design Build Agreement, Appendix A - Project Scope.

# 5.0 REQUIREMENTS

The Design-Builder shall coordinate with LA DOTD Baton Rouge Traffic Management Center (TMC). Relocated ITS must continue current operation standards, including accurately detect traffic and traffic operational conditions throughout the project limits, and clearly communicate relevant and useful travel information to the traveling public using the facility. The relocated ITS shall be reconnected to the existing ITS network operated by LA DOTD.

# 5.1 EXISTING ITS

Subsurface Utility Engineering (SUE) with located ITS within the existing ROW throughout the Project corridor is provided in the Reference Documents. The Design-Builder is responsible for gathering any additional information as may be required to determine any conflicts between ITS and the design of the Project.

ITS may remain in its existing locations within the Project Right-of-Way (ROW) if the existing location will not adversely affect the construction, operation, safety, maintenance, and/or use of the Project, and will not conflict with LA DOTD policies. If the Design-Builder intends to utilize areas within the Project Limits for site access, laydown, material storage, or any other construction related purpose, the Design-Builder shall ensure all existing ITS and electrical infrastructure to remain is not damaged during project work. Prior to construction, the Design-Builder shall submit protection plans to the LA DOTD for Consultation and Written Comments to ensure no existing ITS or electrical infrastructure is affected during construction activities.

# **5.1.1** Conduit

Design-Builder shall determine the type, quantity, and design of the conduit above and below ground, ground boxes, and all communication cable and electrical conductors to support the ITS network and operations. Conduit shall be located in a different duct bank than conduit for other non-ITS elements.

Design-Builder shall repair each communication cable or electrical conductor other than that being relocated that is severed or otherwise rendered not usable.

Design-Builder shall use departmental material specifications for conduit and ground box types.

#### **5.1.2** CCTV Cameras

Design-Builder shall install and ensure functionality of CCTV cameras for incident verification and traffic management. The system of cameras shall accurately identify all vehicle(s) involved in an incident or emergency, the extent of vehicle(s) damage, and if applicable the likelihood of personal injury. Operation of the cameras shall result in no visual delay in response of the camera pan/tilt/zoom by a user.

Design-Builder shall provide and install the CCTV field equipment in accordance with this Performance Specification. Design-Builder shall maintain existing and proposed CCTV field equipment within the Project limits during the construction. The means of communication to CCTV sites shall be Ethernet.

# 5.1.3 Equipment

Design-Builder shall install and ensure functionality of necessary CCTV equipment, including cameras, camera controls, cables, and connections. Design-Builder shall provide all the equipment necessary for LA DOTD control of all CCTV cameras. The method of control shall be in accordance the Standard Specifications. ..

Design-Builder shall provide a digital video format and communications protocol at all connections with LA DOTD systems. The format and protocol provided by Design-Builder shall be compatible with systems in use by LA DOTD, and if necessary, convertible for use by LA DOTD's in-place ITS network.

# 5.1.4 Dynamic Message Signs

Design-Builder shall provide for the relocation electronic dynamic message signs (DMS) to meet the requirements in this Performance Specifications. Design-Builder shall position each DMS to allow motorists to safely view the messages being displayed. DMS shall conform to Section 3.1 standards identified in this Performance Specification and shall demonstrate compliance with the standards before installation of DMS.

DMS shall be placed to provide a driver-friendly sign-viewing angle at each DMS location. The means of communication to the DMS sites shall be Ethernet.

#### 5.1.5 Placement

Design-Builder shall provide and place CCTV cameras and DMS to enable LA DOTD to monitor traffic conditions equally as is currently in use. Design-Builder shall mount cameras on dedicated structures as for the same intended use to provide a stable video image and functionality. Design-Builder shall ensure that all relocated CCTV and DMS are fully functioning and connected to the LA DOTD network prior to Final Acceptance. Design-Builder shall perform a sight line study prior to installation to ensure equal coverage as prior to the Project.

# 5.1.6 Baton Rouge Fiber Optic Hub #2

The Baton Rouge Fiber Optic Hub #2 is located within the project limits. The Design-Builder shall not be allowed to perform any non-ITS construction operations within the fenced area which surrounds this facility; however, the Design-Builder may place structure overhead. If proposed structure will pass over hub, Design-Builder shall coordinate with LA DOTD ITS Section regarding proximity of new structure to hub.

# **5.1.7** Radar Vehicle Detector

Radar Vehicle Detectors (RVD) and components in conflict with the Design-Builder's design shall be removed and delivered by the Design-Builder to the ITS Radio Shop (Section 45) at 7676 Tom Drive, Baton Rouge, LA.

# 5.2 RELOCATION OF ITS

#### **5.2.1** Coordination

If ITS relocation is required, including DMS, CCTV and/or fiber optic infrastructure, relocation is required, the Design-Builder shall communicate, cooperate, and coordinate with LA DOTD, the ITS and infrastructure owners and potentially affected third parties, as necessary for performance of the ITS relocation Work.

When ITS is to be relocated, the Design-Builder shall design and relocate the ITS. Prior to relocation, LA DOTD and/or the infrastructure owner must approve the design. All ITS construction shall minimize down-time of ITS equipment. Switching operations between existing and relocated ITS shall occur in coordinated windows not to exceed four hours. Selection of closure windows shall be proposed by the Design-Builder but will be at the sole discretion of the LA DOTD. The Design Builder shall provide a minimum of 7 days advanced notice for coordination of closure window (i.e., ITS switching operations).

The Design-Builder must ensure complete satisfaction of the LA DOTD and the infrastructure owner in the relocation of any ITS. The Design-Builder must ensure that the ITS owner will accept the ITS and responsibility for maintenance and upkeep of the ITS once it has been relocated.

The LA DOTD will not reimburse, as an ITS relocation cost, the acquisition of property outside of the Project ROW.

# 5.2.2 Agreements and Permits

The Design-Builder shall be responsible for coordinating all efforts in the relocation of any ITS/DMS located within the LA DOTD right-of-way that are in conflict with the construction of

the project, including the verification of existing ITS, and preparing all necessary ITS Relocation Agreements (ITSRAs) and permits for such relocation as described below. Subject to LA DOTD's approval, the Design-Builder shall be responsible for (a) entering into all necessary agreements with the LADOTD and securing execution (by LADOTD and the Design-Builder's authorized representative) of all such agreements, and (b) securing execution (by the Department and the utility owner) of all such permits.

ITSRAs between the LADOTD and the Design-Builder and/or permits between the infrastructure owner and the LA DOTD are required for the following situations:

- A) An agreement is required whenever an ITS line located within LA DOTD rightof-way is required to be relocated. In this agreement, the cost distribution and responsibility of the work to be done is specified;
- B) An LA DOTD Right-of-Way ITS permit with appropriate supplement(s) is required whenever an ITS is to be relocated inside the LA DOTD right-of-way; and
- C) An agreement is required if the infrastructure owner relocates their ITS outside of the LA DOTD right-of-way stating that the ITS will be moved to private property and includes the cost distribution required between the Department and infrastructure owner.

# **5.2.3** Federal ITS Requirements

The Design-Builder shall comply with any federal laws/codes governing the design and construction of ITS.

The Project is subject to USDOT ITS JPO Architecture Reference for Cooperative and Intelligent Transportation (ARC-IT) (including without limitation its requirements as to plans, specifications, estimates, charges, tracking of costs, credits, billings, records retention, and audit) and FHWA's associated policies. The Design-Builder shall comply with ARC-IT and all associated FHWA policies as necessary for any ITS relocation costs to be eligible for reimbursement from any federal financing or funding. All costs incurred by the Design-Builder in complying with ARC-IT and the associated FHWA/USDOT policies are included in the Lump Sum Contract Price.

# **5.2.4** Documentation

The Design-Builder is responsible of providing written documentation to the LA DOTD of any written ITSRAs and procedures affecting the ITS on the project.

## 6.0 COST OF RELOCATING ITS

# 6.1 LA DOTD OBLIGATIONS

The LA DOTD will reimburse the Design-Builder by Change Order for any pre-approved ITS relocation costs, in accordance with ITSRAs executed under Section 5.2.2 of this Performance Specification. All ITS relocation costs shall be included in the Design-Builder's Lump Sum Contract Price unless otherwise specified.

# 6.21 BETTERMENTS

Replacements for existing ITS shall be designed and constructed to provide service at least equal to that offered by the existing ITS, unless the LADOTD and infrastructure owner specifies a lesser replacement. ITS Enhancements are not included in the ITS relocation cost. All betterments will be at the request of the LA DOTD. Betterments will be at 100% the LADOTD cost, regardless of location.

# LIGHTING PERFORMANCE SPECIFICATION

#### 1.0 INTRODUCTION

The Design-Builder shall provide lighting facilities designed to safely and efficiently illuminate the roadway surfaces to specified required levels. It is the Design-Builder's responsibility to obtain clarification of any unresolved ambiguity within this Lighting Performance Specification prior to proceeding with design and/or construction.

#### 2.0 PERFORMANCE GOALS

The Design-Builder shall meet the following performance goals:

A) A single coherent unified lighting system within the project limits that extends out to interface with adjacent lighting systems; Provide illumination, for all project improvements and for any facilities influenced by those improvements;

Sufficient levels of illumination for areas of improvement;

- B) <u>Provide e</u>Ease of access and maintenance <u>for all newly installed highway lighthing equipment</u>; and
- C) <u>Install 1Lighting equipment that provides for a maximum service life.</u>

Determination of Performance Goal attainment is at the sole discretion of the LA DOTD.

# 3.0 STANDARDS AND REFERENCES

Standards cited in this Specification are LA DOTD's Lighting Standards and shall be followed.

References cited in this Specification are LA DOTD's Lighting Guidelines and are suggestions to be followed.

Should the requirements in any standard or reference conflict with those in another, the standard or reference highest on the lists presented below shall govern. Unless specified by year and date, items listed as standards or references in this Specification shall be the latest edition(s) in effect on the Proposal Due Date.

In the event of any inconsistency between the requirements (as set forth in Section 5.0), the standards (as identified in Section 3.1), or the references (as identified in Section 3.2), the inconsistency shall be resolved by giving precedence in the following order: (A) requirements; (B) standards; and (C) references.

#### 3.1 STANDARDS

- A) Louisiana Standard Specifications for Roads and Bridges, Supplemental Specifications and Special Provisions;
- B) LA DOTD "A Guide to Constructing, Operating, and Maintaining Highway Lighting Systems";
- C) LA DOTD Standard Plans, Special Details, Typical Lighting Details (upon request), and Lighting Notes & Specifications (upon request);
- D) National Electrical Code;
- E) National Electrical Safety Code (NESC), ANSI Standard C2;
- F) NFPA 70 E, Standard for Electrical Safety in Workplace;
- G) AASHTO Standard Specifications for Structural Supports for Highway Signs, Luminaries and Traffic Signals;
- H) UL, Underwriters Laboratories, Inc.;
- I) NEMA, National Electrical Manufacturers Association, Publications and Standards:
- J) ANSI, American National Standards Institute, Publications and Standards;
- K) ASTM, American Society for Testing and Materials, Publications and Standards;
- L) FCC, Federal Communications Commission, Publications and Standards;
- M) OSHA, Occupational Safety and Health Administration, Publications and Standards;
- N) IBC/ASCE Wind Speed Map;
- O) FAA Federal Aviation Association, Requirements;
- P) "Illumination Engineering Society Roadway Lighting (RP-8) and DG-19; and
- Q) AASHTO "Roadway Lighting Design Guide."

#### 3.2 REFERENCES

- A) IEEE Recommended Practice for Grounding of Industrial and Commercial Power Systems (Green Book);
- B) IEEE Recommended Practice for Powering and Grounding Electronic Equipment (Emerald Book);
- C) IEEE Recommended Practice for Applying Low-Voltage Circuit Breakers Used in Industrial and Commercial Power Systems (Blue Book);
- D) LA DOTD Bridge Design and Evaluation Manual (BDEM); and
- E) SOARES Book on Grounding and Bonding, 10th Edition.

## 4.0 SCOPE

The Design-Builder shall plan, design, construct, and implement all lighting work as necessary to conform to the Contract Documents, Part 1 – Design Build Agreement, Appendix A - Project Scope.

# 5.0 REQUIREMENTS

# 5.1 DESIGN CRITERIA

## 5.1.1 General

The Design-Builder's engineering, plans, specifications, and Operation & Maintenance Manuals shall be in accordance with this Specification. Lighting systems shall provide a service life consistent with LA DOTD standards. Final Plans shall be signed and sealed by a Licensed Professional Electrical Engineer registered in the State of Louisiana. Modifications and additions to existing lighting systems required to illuminate the project areas shall not render the illumination of adjacent facilities inadequate.

# **5.1.2** Illumination Design

Illumination design shall be in accordance with the Standards listed in Section 3.1 of this Specification. The Design Builder shall minimize light trespass, glair shall not exceed AASHTO Roadway Lighting Design Guide maximum. Luminaires shall be LED. Light source types shall not be mixed within the same lighting system. All luminaires shall be of the same manufacturer. LED systems shall be capable of networking control, with foundational equipment for networking applied/installed by the Design Builder.

The illumination design shall be in accordance with the Standards listed in Section 3.1 of this Specification and the following:

- A) The Design-Builder shall perform an illumination analysis to provide sufficient levels of illumination on all newly constructed facilities and for adjacent facilities influenced by new lighting systems. The illumination analysis may utilize existing highway lighting equipment;
- B) The new illumination design may utilize new low mast and/or high mast light poles;
- C) All new luminaires shall be from the same manufacturer, shall be LED type, shall have the same color temperature, and shall be rated for use in outdoor roadway applications;
- D) The color temperature of new luminaires shall be as directed by the owner of the lighting system except that it shall not exceed the maximum allowed by the LA DOTD Lighting Guide;
- E) Light trespass outside the limits of the LA DOTD right-of-way from new equipment shall be minimized; and
- F) Glare from new luminaires shall not exceed the maximum allowed by the AASHTO "Roadway Lighting Design Guide";

# **5.1.3** Electrical Design

The maximum voltage drop shall not exceed 5% in relation to the service point. Loads for each service point are to be centrally controlled and system shall Fail On. For non-network systems conductors downstream from the controller shall be energized only when the controller turns lights on. Conduit fill shall be designed around a 25% capacity except in sections where National Electrical Code allows for greater than 40% fill. Minimum bury depth of underground conduit shall be 36". Service and system voltage shall be single phase 480 volts center tapped. No system conductor shall be greater than 240 volts to ground. All ground mounted poles installed or reinstalled on this project located within the AASHTO Roadside Design Guide clear zone shall have LA DOTD standard electrical disconnect systems such that no circuit is lost due to pole knock down and no energized electrical conductors are exposed.

The electrical design shall be in accordance with the Standards listed in Section 3.1 of this Specification and the following:

A) The Design-Builder shall provide new lighting equipment as required by the new illumination design. Existing highway lighting equipment may also be utilized, however, it cannot be modified or relocated. For example, if sufficient illumination levels can be achieved by "moving" an existing light pole ten feet, the existing pole will be removed, and a new pole, foundation, luminaire, conduit, conductors, etc. will be installed in the new location. The Design-Builder is not

- responsible for fixing/replacing existing lighting equipment that will be reused but is currently not working;
- New highway lighting equipment may tie into and utilize existing lighting controller(s) if they are determined to have adequate capacity, and if they do not violate current National Electrical Code (NEC) standards. Otherwise, the Design-Builder shall provide new controller(s) for the new equipment;
- C) Calculated voltage drops in any electrical circuit modified by this project shall not exceed 5% relative to the service point;
- D) Loads for each service point shall be centrally controlled;
- E) New controllers shall fail in the "on" position;
- F) For non-networked systems, conductors downstream of the controller shall be deenergized when the system is off;
- G) New conduit fill shall be designed around a 25% capacity except in sections where the National Electrical Code (NEC) allows for greater than 40% fill;
- H) New underground conduit shall have a minimum bury depth of 36 inches;
- I) Electrical service and the highway lighting system shall be single phase, 480V, center tapped. No system conductors shall be greater than 240V to ground;
- J) All new ground mounted low-mast poles located within the AASHTO "Roadside Design Guide" clear zone shall have an LA DOTD standard electrical disconnect system such that when a pole is knocked down, the remaining circuit is not deenergized, and there are no energized conductors exposed;
- K) All new highway lighting equipment shall be designed to be readily convertible to a network controlled system by the owner at a later date. For example, luminaires shall have 7-pin photo-control receptacles, and new controllers shall have network control switching. Other network control hardware and software will not be provided under this contract; and
- L) As per Section 2.1 of the Project Scope of the Design-Build Agreement, the Design-Builder shall establish limits for the project that include all required modifications to the existing highway lighting system(s).

## 5.1.4 Equipment

Equipment shall be specified with a minimum 25-year service life, with the exclusion of normal owner-serviceable parts such as lamps and ballasts. Electrical equipment is to be UL listed for the use. Contactors shall be NEMA rated with current capacity no less than two times the

expected steady state line current. All enclosures shall be rated to withstand weather conditions to a minimum of a NEMA 4X rating. Ground mount and structure mounted low mast luminaries shall be 3G vibration certified. All LED equipment shall be network capable.

Materials and electrical equipment for the new highway lighting system shall be in accordance with the Standards listed in Section 3.1 of this Specification and the following:

- A) Materials and electrical equipment provided for lighting system shall be new;
- B) New electrical equipment shall be UL listed for the specific application;
- C) New contactors shall be NEMA rated, and shall have a minimum of twice the capacity of the calculated steady-state line current;
- D) New enclosures shall have a minimum NEMA 4X weather rating;
- E) New low-mast luminaires shall have a minimum ANSI 3G vibration rating. New high-mast and underpass luminaires shall have a minimum ANSI 1.5G vibration rating; and
- F) Material for all new low-mast light poles shall be the same, and shall be as directed by the lighting system owner.

#### 5.1.5 Aesthetics

At a minimum, bridge lighting aesthetics shall meet the requirements of the LA DOTD Bridge Design and Evaluation Manual, Part II – Design Specifications, Vol 1 – Bridge Design, Chapter 2 – General Design and Location Features, Section 2.5.5 - Bridge Aesthetics.

#### **5.1.6** Conduits in Concrete Barrier

When If -required, <u>new</u> conduit for lighting in connection with concrete roadway barriers rails shall be placed beneath the barrier footing. Vertical stub ups shall be provided for at locations as defined by the lighting design and Jiunction boxes shall be set into the top of the barrier with access from the top. Junction boxes snd shall be water tight.

## 5.2 RECORDS

The Design-Builder shall submit the final plans in electronic form, dgn format. In addition, it is necessary to submit in electronic form, pdf files of the final electrical and illumination calculations documenting design, design assumptions, and engineering software outputs acceptable to the LA DOTD. Electronic submittal of photometric files shall be submitted in IES format.

# 5.3 GUARDRAILS

Any guardrails needed around high mast poles shall be designed and constructed according to the Structures Performance Specification.

# MAINTENANCE DURING CONSTRUCTION PERFORMANCE SPECIFICATION

#### 1.0 INTRODUCTION

The Design-Builder shall provide all necessary maintenance within the Project limits after Notice to Proceed (NTP) and shall develop and implement a Maintenance During Construction Plan in accordance with the criteria established in this Maintenance During Construction Performance Specification. It is the Design-Builder's responsibility to obtain clarification of any unresolved ambiguity within this Maintenance During Construction Performance Specification prior to proceeding with design and/or construction.

# 2.0 PERFORMANCE GOALS

The Design-Builder shall meet the following performance goals:

- A) The roadway and shoulders, including pavement and bridge decks, must be maintained in a safe, smooth, debris free condition;
- B) All roadside features, appurtenances, and devices, including, but not limited to, drainage structures, guard rail, lighting, traffic signals, pavement markings, and permanent signs must be maintained in a manner that allows these items to function as intended:
- C) The roadside vegetation must be maintained in a manner that allows the side slopes, end slopes, and ditches to function as intended and provide a pleasing aesthetic appearance which does not impede drainage or any other function of roadside features, appurtenances, or devices;
- D) Litter and other roadside debris must be managed to maintain a pleasing, aesthetic appearance and to allow for the safe movement of traffic; and
- E) Security during periods of sound wall relocation work must be provided.

Determination of Performance Goal attainment is at the sole discretion of the LA DOTD.

## 3.0 STANDARDS AND REFERENCES

Standards cited in this Specification are LA DOTD's Maintenance During Construction Standards and shall be followed.

References cited in this Specification are LA DOTD's Maintenance During Construction Guidelines and are suggestions to be followed.

Should the requirements in any standard or reference conflict with those in another, the

standard or reference highest on the lists presented below shall govern. Unless specified by year and date, items listed as standards or references in this Specification shall be the latest edition(s) in effect on the Proposal Due Date.

In the event of any inconsistency between the requirements (as set forth in Section 5.0), the standards (as identified in Section 3.1), or the references (as identified in Section 3.2), the inconsistency shall be resolved by giving precedence in the following order: (A) requirements; (B) standards; and (C) references.

## 3.1 STANDARDS

- A) Louisiana Standard Specifications for Roads and Bridges and Supplemental Specifications and Special Provisions;
- B) LA DOTD Temporary Traffic Control Details;
- C) Manual on Uniform Traffic Control Devices (MUTCD);
- D) LA DOTD Standard Plans;
- E) AASHTO A Policy on Design Standards;
- F) LA DOTD Traffic Signals Manual;
- G) LA DOTD Maintenance Manual; and
- H) LA DOTD Engineering Directives and Standards Manual (EDSM).

http://wwwsp.dotd.la.gov/Inside\_LaDOTD/Divisions/Engineering/EDSM/Pages/default.aspx

# 3.2 REFERENCES

- A) AASHTO Roadside Design Guide;
- B) AASHTO Maintenance Manual for Roadways and Bridges;
- C) LA DOTD Special Details; and
- D) Highway Safety Manual.

#### 4.0 SCOPE

The Design-Builder shall plan and perform all maintenance during construction as necessary to conform to the Contract Documents, Part 1 – Design Build Agreement, Appendix A -

Project Scope.

#### 5.0 **REQUIREMENTS**

#### 5.1 **PAVEMENT**

The following measures will be used to evaluate pavement maintenance during construction of travel lanes, detour roads, crossovers, and shoulders:

- A) Surface defects;
- B) Pavement drainage irregularities;
- C) Pavement and shoulder edge conditions;
- D) Rutting of Asphalt Pavement;
- Joints and cracking; E)
- F) Ride quality;
- G) Friction;
- Timeliness of repair strategy; H)
- I) Striping; and
- Debris removal. J)

#### 5.2 **BRIDGES AND STRUCTURES**

The following measures shall be used to evaluate bridge and structures maintenance during construction:

35

- Surface defects; A)
- B) Drainage aspects;
- C) Joints and cracking;
- D) Ride quality;
- Friction; E)
- F) Timeliness of repair strategy;

- G) Debris removal; and
- H) Striping.

Approval for repairs and/or replacement of bridge or structures must be obtained from the LA DOTD prior to Work being performed.

#### 5.3 PIPES, CULVERTS, AND MISCELLANEOUS DRAINAGE STRUCTURES

The following measures will be used to evaluate pipe, culvert, and miscellaneous structure maintenance during construction:

- A) Effectiveness and function;
- Debris/vegetation removal; B)
- Erosion/scour at inlet and outlet locations; C)
- D) Structural condition; and
- E) Flooding.

#### 5.4 **RETAINING WALLS**

The following measures will be used to evaluate retaining wall maintenance during construction, if required on the project:

- A) Effectiveness and function;
- Debris/vegetation removal; B)
- C) Erosion/scour along wall faces and footings; and
- D) Structural condition.

#### 5.5 **GUARDRAIL**

The following measures will be used to evaluate guardrail maintenance during construction:

- A) Effectiveness and function; and
- B) Timeliness of repair strategy.

Approval for repairs and/or replacement of guardrail must be obtained from the LA DOTD prior

36

to work being performed.

#### 5.6 PERMANENT SIGNS

The following measures will be used to evaluate permanent sign maintenance during construction:

- A) Visibility and legibility during daytime and nighttime;
- B) Timeliness of repair strategy;
- C) Functionality; and
- D) Debris removal.

#### 5.7 **ROADSIDE VEGETATION**

The following measures will be used to evaluate roadside vegetation maintenance during construction:

- Maintenance of primary turf height; A)
- B) Maintenance of landscaped areas and all other roadside vegetation; and

37

C) Control of noxious weeds and the collection/disposal of litter.

#### 5.8 TRAFFIC SIGNALS

The following measures will be used to evaluate traffic signals during construction:

- A) Maintenance and Operation Requirements;
- B) Signal Indications (LED);
- C) Signal Head and Sign Alignment;
- Controller; D)
- E) Flasher Unit;
- Video Detection; F)
- G) Interconnect Equipment;
- H) Cabinet Condition;

- I) Service and Pedestal Disconnects;
- J) Support Poles/Mast Arms;
- K) Traffic Loops
- L) Underground Junction Boxes; and
- M) Programming (Controller vs. TSI).

# 5.9 LICENSES AND SPECIAL TRAINING

# A) Pesticide Applicator

The Design-Builder or its subcontractor shall possess or employ a person who possesses a Louisiana Department of Agriculture and Forestry (LDA&F) Commercial Pesticide Applicator License, including Category 3 Ornamental and Turf Pest Control and Category 6 Roadside Right-of-Way Vegetation. The Design-Builder shall provide the LA DOTD with documentation of the Commercial Pesticide Applicator License prior to beginning Work. Mixing, transporting, handling, spraying, and disposal of materials must be done by licensed personnel.

# B) Aquatic License

The Design-Builder or its subcontractor shall possess an aquatic certification (Category 5) to make pesticide applications to target species located in bodies of water.

## 5.10 SITE SECURITY

The Design-Builder shall maintain a full-time security presence when workers are not present in the immediate area of sound barrier relocation work. Security activities shall prevent unauthorized individuals from gaining access to adjacent properties where sections of sound barriers are missing.

Maintenance During Construction Performance Specification

# MAINTENANCE OF TRAFFIC PERFORMANCE SPECIFICATION

#### 1.0 INTRODUCTION

The Design-Builder shall plan, design, and construct the Project in accordance with the criteria established in this Maintenance of Traffic Performance Specification. It is the Design-Builder's responsibility to obtain clarification of any unresolved ambiguity within this Maintenance of Traffic Performance Specification prior to proceeding with design and/or construction.

## 2.0 PERFORMANCE GOALS

The Design-Builder shall meet the following performance goals:

- A) Provide a Transportation Management Plan (TMP) that maintains or improves traffic flows through the project limits for the duration of the Project while minimizing negative impacts to users and businesses;
- B) No injury or loss of life to the Public or Design-Builder's work force;
- C) Minimize and mitigate liability with traffic related incidents;
- D) No claims as a result of traffic operations for the duration of the Project;
- E) Expeditious handling of incident and emergency operations;
- F) Provide Hurricane and/or Contraflow Plan (if applicable); and
- G) Provide access to local streets and businesses at all times.

Determination of Performance Goal attainment is at the sole discretion of the LA DOTD.

# 3.0 STANDARDS AND REFERENCES

Standards cited in this Specification are LA DOTD's Maintenance of Traffic Standards and shall be followed.

References cited in this Specification are LA DOTD's Maintenance of Traffic Guidelines and are suggestions to be followed.

Should the requirements in any standard or reference conflict with those in another, the standard or reference highest on the lists presented below shall govern. Unless specified by year and date, items listed as standards or references in this Specification shall be the latest edition(s) in effect on the Proposal Due Date.

In the event of any inconsistency between the requirements (as set forth in Section 5.0), the standards (as identified in Section 3.1), or the references (as identified in Section 3.2), the inconsistency shall be resolved by giving precedence in the following order: (A) requirements; (B) standards; and (C) references.

#### 3.1 **STANDARDS**

- Louisiana Standard Specifications for Roads and Bridges, Supplemental A) Specifications and Special Provisions;
- LA DOTD Temporary Traffic Control Standards; B)
- C) LA DOTD Traffic Engineering Manual;
- D) LA DOTD Traffic Signal Manual;
- Manual on Uniform Traffic Control Devices (MUTCD); E)
- F) AASHTO Roadside Design Guide;
- NCHRP Report 350, Test Level 3; G)
- H) Manual for Assessing Safety Hardware (MASH); and
- I) LA DOTD Engineering Directives and Standards Manual (EDSM).

http://wwwsp.dotd.la.gov/Inside\_LaDOTD/Divisions/Engineering/EDSM/P ages/default.aspx

#### 3.2 REFERENCES

- A) LA DOTD Road Design Procedures and Details;
- LA DOTD Traffic Signal Details; B)
- C) LA DOTD Approved Materials List (AML);
- D) Manual on Uniform Traffic Control Devices (MUTCD) Standard Highway Signs Policy;
- E) ATSSA "Quality Guideline for Work Zone Traffic Control Devices"; and

40

F) LA DOTD "Guidelines for Conducting a Crash Data Analysis".

#### 4.0 SCOPE

The Design-Builder shall plan and implement all maintenance of traffic work as necessary to conform to the Contract Documents, Part 1 – Design Build Agreement, Appendix A - Project Scope.

# 5.0 REQUIREMENTS

# 5.1 TRAFFIC CONTROL SUPERVISOR (TCS)

The Design-Builder shall provide a TCS as part of the Design-Build team for the duration of the Project. The TCS must have demonstrated experience in traffic and highway engineering with contractor, consultant, city, parish, or state transportation agencies and possess certification as a Work Zone Safety Supervisor or possess a Professional Traffic Operations Engineer (PTOE) certificate received through the Institute of Traffic Engineers (ITE).

# 5.2 MITIGATION AND LIMITATION OF LIABILITY /CLAIMS PLAN (M&LP)

The Design-Builder shall, , provide an M&LP for potential litigation and claims purposes. The M&LP shall include but is not limited to the following:

- A) Documentation of on-site conditions;
- B) Qualifications of traffic control supervisors and technicians;
- C) Accident investigation documentation (written and visual);
- D) Responsibility and authority assignments; and
- E) Submittals for permanent records (written and visual).

# 5.3 DESIGN-BUILDER'S RESPONSIBILITIES (EXCLUSIVE OF M&LP)

# **5.3.1** Transportation Management Plan (TMP)

The Design-Builder shall implement a Transportation Management Plan (TMP) for the Project that meets or exceeds the Performance Goals as outlined in Section 2.0 of this Specification. The LA DOTD retains the right to require the Design-Builder to modify the TMP to address safety or traffic flow concerns. The TMP shall include but not limited to the following:

A) Performance of a queue analysis through the Project limits to determine the effectiveness of the TMP. This analysis shall be repeated as necessary and compared to actual conditions to validate predictions. Changes shall be

- implemented as necessary. Refer to Section 5.3.2 of this Specification for traffic operation requirements.
- B) Holiday traffic, special event traffic and other seasonal or public event restrictions. No additional contract days will be added to the Design-Builder's time due to these restrictions
- C) Provide daily traffic control inspection reports:
- D) Provide TMP diary(ies) and project video(s);
- E) Provide TMP details and inspection frequency;
- F) Provide copies of the TMP diary(ies) with the monthly progress report;
- G) A record of crash details, time and date of notification, photos from the scene, and video of the project signs in the approach direction which shall be provided to the LA DOTD:
- H) Perform daily video of the project signage prior to starting work and changes at work locations;
- I) Perform night video of project signage once per week; and
- J) Provide weekly reports certifying adherence to the Design-Builder's TMP and that all traffic controls meet the standards.

The Design-Builder Construction Quality Control Manager (CQCM) shall review and certify that the TMP has been checked and meets all contract requirements. The TMP shall be submitted to the LA DOTD and FHWA for Approval prior to implementation;

# **5.3.2** Traffic Operation Requirements

Lane closures will be considered based upon the TMP traffic analysis. The LA DOTD District Traffic Operations Engineer (DTOE) will have final approval and authority over all lane closures during project work. The Design-Builder shall provide the following throughout the project duration.

- A) Three lanes of through traffic and two auxiliary lanes along the I-10 West mainline west of the I-10/I-12 West merge;
- B) Two lanes of through traffic along the I-10 West mainline east of the I-10/I-12 West merge;

- C) Two lanes of through traffic and one auxiliary lane along the I-12 West mainline;
- D) Maintain on and off ramps and all lanes of College Drive within the project limits.
- E) Maintain, adjust and re-program all signals as needed to minimize traffic disruption throughout all phases of construction. Changes to existing Traffic Inventory (TSI) shall have the Approval of the DTOE. This will include all signals at on and off ramps and any signal within 1500 feet of on and off ramps;
- F) Automated speed devices to increase safety in the construction zone;
- G) All temporary traffic lane shifts shall be accomplished by utilizing tapers unless approved in advance by the DTOE;
- H) Provide for striping on request and restripe when visual inspections indicate a reduced reflectivity that may affect safety or traffic flow;
- I) A format for notification of lane closures, traffic modifications and other traffic related notifications for Approval by the LA DOTD. Failure to follow the approved notification shall be cause to postpone or cancel operations. Notice of all work activities involving lane closures or alterations of traffic operations shall be provided at least 48 hours prior to the anticipated commencement of work activities. Notice of all restrictions affecting the movement of oversize/overweight permitted loads shall be provided at least seven (7) days in advance; and
- J) Design-Builder shall properly supervise the implementation, maintenance and inspection of Temporary Traffic Control (TTC) measures and details, through the TCS and Traffic Control Technicians (TCTs).

# PAVEMENT STRUCTURE PERFORMANCE SPECIFICATION

#### 1.0 INTRODUCTION

The Design-Builder shall design and construct pavement structures in accordance with the criteria established in this Pavement Structure Performance Specification so that the pavement will perform under the conditions (climate and loading) for the specified periods. It is the Design-Builder's responsibility to obtain clarification of any unresolved ambiguity within this Pavement Structure Performance Specification prior to proceeding with design and/or construction.

# 2.0 PERFORMANCE GOALS

The Design-Builder shall meet the following performance goals:

- A) New base courses for new pavements to be carried through the shoulders;
- B) Pavement sections that are designed and constructed for projected traffic loadings plus any percentage of increase;
- C) Pavement that is designed and constructed to meet in-situ soil properties;
- D) Pavement that provides adequate load transfer (if applicable);
- E) Drainage of base courses; and
- F) Performance of dust abatement during construction.

Determination of Performance Goal attainment is at the sole discretion of the LA DOTD.

# 3.0 STANDARDS AND REFERENCES

Standards cited in this Specification are LA DOTD's Pavement Structure Standards and shall be followed.

References cited in this Specification are LA DOTD's Pavement Structure Guidelines and are suggestions to be followed.

Should the requirements in any standard or reference conflict with those in another, the standard or reference highest on the lists presented below shall govern. Unless specified by year and date, items listed as standards or references in this Specification shall be the latest edition(s) in effect on the Proposal Due Date.

In the event of any inconsistency between the requirements (as set forth in Section 5.0), the

standards (as identified in Section 3.1), or the references (as identified in Section 3.2), the inconsistency shall be resolved by giving precedence in the following order: (A) requirements; (B) standards; and (C) references.

#### 3.1 STANDARDS

- A) Louisiana Standard Specifications for Roads and Bridges, Supplemental Specifications and Special Provisions;
- B) AASHTO Pavement Design Procedures;
- C) LA DOTD Standard Plans;
- D) LA DOTD Testing Procedures Manual; and
- E) LA DOTD Approved Materials List (AML).

# 3.2 REFERENCES

- A) LA DOTD Roadway Design Procedures and Details;
- B) DARWin Pavement Design Software;
- C) PavmentME Design Software;
- D) Traffic Data;
- E) AASHTO Guide for Design of Pavement Structures (1993);
- F) AASHTO Mechanistic-Empirical Pavement Design Guide, a Manual of Practice (2015);
- G) Development of DARWin-ME Design Guidelines for Louisiana Pavement Design, LTRC Project No. 12-4P Final Report (August 2015); and
- H) LA DOTD Pavement Design Guide (2013).

## 4.0 SCOPE

The Design-Builder shall plan, design, and construct all pavements as necessary to conform to the Contract Documents, Part 1 – Design Build Agreement, Appendix A - Project Scope.

# 5.0 REQUIREMENTS

Construction of pavement structures shall meet the following requirements and shall be

submitted to the LA DOTD and the Federal Highway Administration (FHWA) for Approval

# 5.1 MATERIAL QUALITY

The LA DOTD shall be satisfied that the materials used meets or exceed these specifications and shall be satisfied that the all requirements of the CQAP have been performed and met.

## 5.2 PAVEMENT TYPICAL SECTIONS

The Design-Builder shall design and construct pavement structures that have been approved for use on the Project by the LA DOTD and FHWA. The Design-Builder shall submit designs for new and replaced pavements (through lanes and shoulders) which shall include, but not be limited to, the following:

- A) All concrete pavement thickness shall be a minimum of 13 inches;
- B) All asphalt pavement's structural number shall be no less than 6.5;
- C) Information on design criteria and methods;
- D) Details of materials/mixes to be used; and
- E) Details of internal drainage system of any new aggregate base courses.

## 5.2.1 NEW PAVEMENT CONSTRUCTION

Pavement designs shall be developed using either an asphalt surface (as per Louisiana Standard Specifications or Roads and Bridges, Part 5) or concrete surface (as per Louisiana Standard Specifications or Roads and Bridges, Part 6), along with a base course (as per Louisiana Standard Specifications or Roads and Bridges, Section 302) and a subgrade layer (as per Louisiana Standard Specifications for Roads and Bridges, Section 305) with the stipulation that the designs provide equivalent structural performance. A drainage system shall be provided to ensure that all surface and subsurface water will drain from the pavement structure.

## 5.2.2 REPLACEMENT OF EXISTING PAVEMENTS

The Design-Builder shall replace existing pavement and shoulders along the I-10 West mainline between approximate Stations 459+00 and 477+50. All work requiring lane closures shall adhere to the closure restrictions and requirements of the Maintenance of Traffic Performance Specification.

# 5.2.3 RIDE QUALITY

The ride quality, or "International Roughness Index" (IRI), of new pavement shall follow the LA DOTD Standard Specifications for Roads and Bridges Manual without pay incentives or

disincentives.

New concrete pavements having an IRI greater than 85 in/mile shall be removed and replaced. New pavements having an IRI greater than 75 in/mile, but less than or equal to 85 in/mile shall be corrected to meet an IRI of 75 or less.

New asphalt pavements having an IRI greater than 75 in/mile shall be removed and replaced. New pavements having an IRI greater than 65 in/mile, but less than or equal to 75 in/mile shall be corrected to meet an IRI of 65 or less.

Any corrective action must have Approval by the LA DOTD prior to action being taken.

# 5.2.4 STRUCTURAL CAPACITY

The LA DOTD shall be satisfied that the structural capacity of the pavement will provide 20 years of satisfactory service. The structural capacity (thickness and strength) of pavement sections must be evaluated during the construction phase in accordance with the Construction Quality Assurance Program (CQAP) and through the Design-Builder's accepted Construction Quality Management Plan (CQMP). The thickness, strength, quality of materials, and placement will be evaluated to ensure compliance with the approved design.

# PERMANENT TRAFFIC CONTROL PERFORMANCE SPECIFICATION

#### 1.0 INTRODUCTION

The Design-Builder shall design, prepare plans, and install all permanent traffic control within the Project limits in accordance with the criteria established in this Permanent Traffic Control Performance Specification. New signage and permanent pavement markings are required and necessary for the safe traffic operations of the final roadway. It is the Design-Builder's responsibility to obtain clarification of any unresolved ambiguity within this Permanent Traffic Control Performance Specification prior to proceeding with design or construction.

# 2.0 PERFORMANCE GOALS

The Design-Builder shall meet the following performance goals:

- A) Permanent signage that provides for safe and efficient traffic flow and operations;
- B) A permanent signing plan that is easily understood by the traveling public and that follows LA DOTD and national transportation standards;
- C) Unobstructed views of permanent signs; and
- D) Permanent pavement markings that give sufficient illumination and reflectorization in daytime and at night and comply with all applicable MUTCD and LA DOTD requirements.

Determination of Performance Goal attainment is at the sole discretion of the LA DOTD.

## 3.0 STANDARDS AND REFERENCES

Standards cited in this Specification are LA DOTD's Permanent Traffic Control Standards and shall be followed.

References cited in this Specification are LA DOTD's Permanent Traffic Control Guidelines and are suggestions to be followed.

Should the requirements in any standard or reference conflict with those in another, the standard or reference highest on the lists presented below shall govern. Unless specified by year and date, items listed as standards or references in this Specification shall be the latest edition(s) in effect on the Proposal Due Date.

In the event of any inconsistency between the requirements (as set forth in Section 5.0), the standards (as identified in Section 3.1), or the references (as identified in Section 3.2), the

inconsistency shall be resolved by giving precedence in the following order: (A) requirements; (B) standards; and (C) references.

#### 3.1 STANDARDS

- A) Louisiana Standard Specifications for Roads and Bridges, Supplemental Specifications and Special Provisions;
- B) LA DOTD Standard Plans;

http://wwwsp.dotd.la.gov/Inside\_LaDOTD/Divisions/Engineering/Standard\_Plans/Pages/default.aspx

- C) Manual on Uniform Traffic Control Devices (MUTCD);
- D) AASHTO Roadside Design Guide;
- E) LA DOTD Traffic Engineering Manual and
- F) LA DOTD Bridge Design and Evaluation Manual (BDEM).

# 3.2 REFERENCES

- A) LA DOTD Bridge Design Technical Memorandums;
- B) Sign Support Reports;
- C) LA DOTD Special Details; and
- D) LA DOTD Traffic Engineering Signing Manual

## 4.0 SCOPE

The Design-Builder shall plan, design, and construct all permanent traffic control as necessary to conform to the Contract Documents, Part 1 – Design Build Agreement, Appendix A - Project Scope.

# 5.0 REQUIREMENTS

Design and installation of permanent traffic control shall meet the following requirements:

A) Existing sign support structures with a structural rating of 5 or below shall be replaced if the proposed design requires the structure. Sign support structures

49

without a rating or a rating above 5 shall be evaluated by the Design-Builder for reuse or replacement;

- B) All sign faces within the Project limits shall be replaced;
- C) All ground mounted signs and supports within the Project limits shall be replaced;
- D) Existing signs outside of the Project limits in conflict with the Design-Builder's design plan shall be updated, removed and/or replaced to ensure the integrity of the roadway signing;
- E) New protective devices for support footings shall be provided if existing offset from the travel way is decreased. All new protective devices shall be installed in accordance with the standards identified in Section 3.1 of this Performance Specification;
- F) Overhead box trusses with trussed end frames shall be replaced;
- G) Submission of the Design-Builder's signing and striping plan and all required sign shop drawings to the LA DOTD for Consultation and Written Comment prior to installation;
- H) Existing sign support substructures to be abandoned which do not conflict with new construction may be left in place, but shall be removed to a minimum of 2' below the proposed final ground; and
- I) Coordination of the "Blue" logo signs along the corridors within the project limits between the Design-Builder and Louisiana Logos, LLC @ Louisianalogos@interstatelogo.com.

# **5.1** Engineering Record of Decisions Documents (ERDD)

The successful Proposer shall be required to provide an ERDD. The ERDD shall document the existing and final sign inventory and engineering reasoning for design decisions. Engineering decision for design choices shall include but not limited to reasoning for sign locations, non-standard sign layout characteristic, sign and letter sizing, sign support protective devices and sightline determination related to traffic signals for overhead signs.

## 5.1.1 Sign Inventory

The sign inventory shall include but not limited to the following:

A) Documentation of all sign type and GPS locations;

- B) Measurement of all sign faces;
- C) Photos of all signs showing the sign from the base to face and sign back;
- D) Record of sign installation date and sign size; and
- E) Documentation of all protective devices related to signs and their supports that includes dimensions and conditions of the device.

# 5.2 Final Signing Plan Packet

The Design-Builder shall submit a final signing plan packet to the LA DOTD for review and Approval prior to sign and support fabrication. The final signing plan packet shall include but not limited to the final signing plans, final shop drawings, final clearance diagrams for overhead signs, and the final ERDD.

# PROJECT OFFICE AND FIELD OFFICE PERFORMANCE SPECIFICATION

#### 1.0 INTRODUCTION

The Design-Builder shall provide a Project Office and a Field Office for the use of LA DOTD personnel and their designated agents and representatives in accordance with the criteria established in this Project Office and Field Office Performance Specification. It is the Design-Builder's responsibility to obtain clarification of any unresolved ambiguity within this Project Office and Field Office Performance Specification prior to proceeding with design and/or construction.

## 2.0 PERFORMANCE GOALS

The Design-Builder shall meet the following performance goals:

- A) Project and Field Offices which meet the requirements of this Performance Specification; and
- B) To provide the Design-Builder and the LA DOTD and their representatives with meeting areas to aid in Project collaboration.

Determination of Performance Goal attainment is at the sole discretion of the LA DOTD.

## 3.0 STANDARDS AND REFERENCES

Standards cited in this Specification are LA DOTD's Project Office and Field Office Standards and shall be followed.

References cited in this Specification are LA DOTD's Project Office and Field Office Guidelines and are suggestions to be followed.

Should the requirements in any standard or reference conflict with those in another, the standard or reference highest on the lists presented below shall govern. Unless specified by year and date, items listed as standards or references in this Specification shall be the latest edition(s) in effect on the Proposal Due Date.

In the event of any inconsistency between the requirements (as set forth in Section 5.0), the standards (as identified in Section 3.1), or the references (as identified in Section 3.2), the inconsistency shall be resolved by giving precedence in the following order: (A) requirements; (B) standards; and (C) references.

# 3.1 STANDARDS

A) International Building Code (IBC);

- B) International Residential Code (IRC); and
- C) International Existing Building Code (IEBC) as of the date of adoption by the Louisiana State Uniform Construction Code Council (LSUCCC) as amended and published by the International Code Council, Inc.

## 3.2 REFERENCES

- A) East Baton Rouge Parish Inspection and Code Enforcement Section; and https://www.brla.gov/474/Code-Enforcement
- B) East Baton Rouge Parish Permit and Inspection Division.

https://www.brla.gov/458/Permits-Inspections

# 4.0 SCOPE

The Design-Builder shall provide a project office and field office as necessary to conform to the Contract Documents, Part 1 – Design Build Agreement, Appendix A - Project Scope.

# 5.0 REQUIREMENTS

## 5.1 PROJECT OFFICE

Within 45 calendar days of the Contract Notice to Proceed date, the Design-Builder shall provide a Project Office either at the Project site or within a 10-mile radius of the Project site, at the discretion of the Design-Builder. This Project Office shall be located on a site provided by the Design-Builder, which will allow adequate parking space.

The Project Office shall house the Design-Builder's Key Personnel, including the Design-Builder's Project Manager, Construction Manager, and Design Manager; Project records and reports; and all equipment necessary for administering the Contract. Also, the Project Office shall have at least one (1) conference room of sufficient size to accommodate Project-related meetings; and appropriate storage areas, restroom facilities and kitchen facilities for the Project.

The Project Office shall be equipped with all necessary office, conference room and kitchen furniture, refrigerator, microwave oven, stove, heating and air conditioning, and all necessary utilities including electricity, water, gas, sewer, telephones and telephone service, and internet service. The Project Office shall be handicapped accessible.

# 5.2 FIELD OFFICE

Within 30 calendar days of the Contract Notice to Proceed date, the Design-Builder shall provide

a Field Office at the Project site or within a 10-mile radius of the Project site with the approval of the LA DOTD. This Field Office shall be separate from the Design-Builder's Project Office and shall be solely for the use of LA DOTD personnel and their designated agents and representatives. This Field Office shall be located on a site provided by the Design-Builder, which will allow adequate parking space for LA DOTD personnel and their designated agents and representatives.

The Field Office shall be of sufficient size to accommodate LA DOTD personnel and their designated agents and representatives and shall be handicapped accessible. The Field Office shall be a minimum of 1,700 S.F. in size, and shall include the following:

- A) Two (2) offices with minimum dimensions of 12' X 14';
- B) Two (2) offices with minimum dimensions of 10' X 12';
- C) One (1) work station area with minimum dimensions of 16' X 24';
- D) One (1) reception area with minimum dimensions of 10' X 12';
- E) One (1) kitchenette with minimum dimensions of 10' X 12';
- F) One (1) windowless, lockable storage area with minimum dimensions of 10' X 12';
- G) One (1) conference room with minimum dimensions of 12' X 16';
- H) One (1) men's restroom;
- I) One (1) women's restroom; and
- J) Covered exterior entry way.

The Field Office shall be equipped with all necessary office, conference room and kitchenette furniture, refrigerator, stove, microwave oven, heating and air conditioning, and all necessary utilities including electricity, water, gas, sewer, telephones and telephone service, and internet service. The Field Office shall be handicapped accessible.

# PUBLIC INFORMATION PERFORMANCE SPECIFICATION

#### 1.0 INTRODUCTION

It is anticipated that during the course of the I-10 and I-12 College Dr. Flyover Ramp Design Build Project public information needs will arise. The Louisiana Department of Transportation and Development (LA DOTD) intends to designate the primary responsibility for presenting information to the public to an entity separate from the Design-Build Team. Therefore, for the purposes of this Public Information Performance Specification references to the LA DOTD will be taken to mean the Louisiana Department of Transportation and Development and/or its designee for public information activities. The LA DOTD and/or its designee will be responsible for disseminating information to the public. The Design-Buildershall be responsible for supporting the public information efforts of and cooperating with the LA DOTD and/or its designee. It is the Design-Builder's responsibility to obtain clarification of any unresolved ambiguity within this Public Information Performance Specification prior to proceeding with design and/or construction.

## 2.0 PERFORMANCE GOALS

The Design-Builder shall meet the following performance goals:

- A) Timely response to requests for information by the LA DOTD; and
- B) Close coordination of the design and construction activities to assure that the LA DOTD has the ability to provide the public with timely information that allows the public to keep abreast of the project developments and make travel decisions accordingly.

Determination of Performance Goal attainment is at the sole discretion of the LA DOTD.

# 3.0 STANDARDS AND REFERENCES

No Standards or References apply to this Public Information Performance Specification.

## 4.0 SCOPE

The Design-Builder shall provide public information services as necessary to conform to the Contract Documents, Part 1 – Design Build Agreement, Appendix A - Project Scope.

# 5.0 REQUIREMENTS

The Design-Builder shall provide information necessary to interface with the public. This information shall include but not be limited to the following:

- A) High resolution photographs taken at regular intervals that document the Project progress;
- B) Video clips that document the construction phasing and operations;
- C) Graphic layout drawings that show project sequencing and maintenance of traffic plans;
- D) Aerial photographs that show the key work zones of the Project, as well as the completed Project;
- E) Written descriptions of the design and construction work suitable for use in technical and non-technical articles; and
- F) Project briefings and site tours as requested by the LA DOTD.

**Public Information Performance Specification** 

# RIGHT-OF-WAY ACQUISITION PERFORMANCE SPECIFICATION

## 1.0 INTRODUCTION

The Design-Builder shall provide all Right-of-Way (ROW) acquisition services necessary for the Project in accordance with the criteria established in this ROW Acquisition Performance Specification. Through the course of final design efforts, the Design-Builder shall identify the parcels to be acquired and shall be responsible for the activities needed to secure the required ROW. The Louisiana Department of Transportation and Development (LA DOTD) will retain final authority for reviewing appraisals, approving just compensation, approval of all relocation benefits, and approval of administrative settlements. LA DOTD will also retain the expropriation authority. The LA DOTD is not aware of any issues related to the ROW and has not acquired any ROW for the purposes of this project. The LA DOTD ROW Manager for this project is Ms. Kiawasha Pierrre-White or her representative with the Region 4 Real Estate office. It is the Design-Builder's responsibility to obtain clarification of any unresolved ambiguity within this ROW Acquisition Performance Specification prior to proceeding with design and/or construction.

# 2.0 PERFORMANCE GOALS

The Design-Builder shall meet the following performance goals:

- A) Design and construct the project to minimize the necessity to purchase real property outside existing ROW;
- B) Ensure that property acquisition services are performed in a timely manner to avoid delays in the projects critical path;
- C) Conduct good faith negotiations to maximize the number of properties that are acquired amicably; and
- D) ROW acquisition shall be performed in accordance with the Uniform Relocation and Real Property Acquisition Act of 1970, as amended and all other applicable State and Federal requirements.

Determination of Performance Goal attainment is at the sole discretion of the LA DOTD.

#### 3.0 STANDARDS AND REFERENCES

Standards cited in this Specification are LA DOTD's ROW Acquisition Standards and shall be followed.

References cited in this Specification are LA DOTD's ROW Acquisition and are suggestions to be followed.

Should the requirements in any standard or reference conflict with those in another, the standard or reference highest on the lists presented below shall govern. Unless specified by year and date, items listed as standards or references in this Specification shall be the latest edition(s) in effect on the Proposal Due Date.

In the event of any inconsistency between the requirements (as set forth in Section 5.0), the standards (as identified in Section 3.1), or the references (as identified in Section 3.2), the inconsistency shall be resolved by giving precedence in the following order: (A) requirements; (B) standards; and (C) references.

#### 3.1 **STANDARDS**

A) LA DOTD Real Estate Operations Manual;

> http://wwwsp.dotd.la.gov/Inside\_LaDOTD/Divisions/Engineering/Real\_Estat e/Manuals/DOTD%20Real%20Estate%20Operations%20Manual%202018-12-13.pdf

LA DOTD Office OF ROW Title Research Manual; B)

> http://wwwsp.dotd.la.gov/Inside LaDOTD/Divisions/Engineering/Real Estat e/Manuals/Title%20Research%20Manual.pdf

C) LA DOTD Location and Survey Manual;

> http://wwwsp.dotd.la.gov/Inside LaDOTD/Divisions/Engineering/LocationSu rvey/Manuals%20and%20Forms/Location\_and\_Survey\_Manual.pdf

D) LA DOTD Location and Survey Manual - Addendum A;

> http://wwwsp.dotd.la.gov/Inside LaDOTD/Divisions/Engineering/LocationSu rvey/Manuals%20and%20Forms/Location%20and%20Survey%20Manual%2 0-%20Addendum%20A.pdf

- E) 23 U. S. C Part 710;
- F) 49 U. S. C. Part 24;
- G) Uniform Relocation Assistance and Real Property Acquisition Policies Act of 1970 as amended;

58

- H) Title 9, Title 19, Title 38, Title 48, Louisiana Civil Code;
- I) Louisiana Constitution Article I, Section 4;

- J) Louisiana Constitution Article VI, Section 21;
- K) Louisiana Constitution Article VII, Section 14;
- L) Louisiana Administrative Code Chapter 70; and
- M) LA DOTD ROW Contract Services Minimum Requirements.

http://wwwsp.dotd.la.gov/Inside\_LaDOTD/Divisions/Engineering/Real\_Estate/Manuals/LADOTD%20Right%20of%20Way%20Contract%20Services%20-%20Minimum%20Requirements.pdf

## 3.2 REFERENCES

No References apply to this Right-of-Way Acquisition Performance Specification.

## 4.0 SCOPE

The Design-Builder shall execute all ROW acquisition related work as necessary to conform to the Contract Documents, Part 1 – Design Build Agreement, Appendix A - Project Scope.

# 5.0 REQUIREMENTS

# 5.1 DESIGN-BUILDER'S REQUIREMENTS

The Design-Builder shall perform the following ROW acquisition services, if acquisition of ROW is necessary for the successful completion of the work.

Within 30 days from notice-to-proceed, the Design-Builder shall prepare and submit a ROW Acquisition Service Plan for the LA DOTD's review and Approval prior to commencing ROW activities. The ROW Acquisition Service Plan shall include in part a prioritized appraisal, acquisition, and relocation strategy, as well as check points for LA DOTD approval; a detailed organizational chart showing the individuals who will be providing the right-of-way acquisition services; a written description of the Design-Builder's approach to acquiring the necessary ROW for the project; a flow chart of the activities/process needed; a Gantt Chart schedule showing the anticipated start/durations/finish for the activities, providing reasonable timeframes for the orderly relocation of residences and businesses and any other information that the Design-Builder deems necessary to adequately describe their ROW acquisition process. The Design-Builder shall provide assurance to the LA DOTD in accordance with 23 CFR 710.309 (a) that necessary ROW has been acquired prior to beginning physical construction on the acquired parcels. The Design-Builder shall use the LA DOTD electronic tracking system showing appraisal, acquisition and relocation status of all parcels.

The Design-Builder's ROW acquisition activities shall include but not be limited to the following:

A) Title Research Reports – The Design-Builder shall select an abstractor which meets the LA DOTD title research minimum qualifications. Title work shall consist of obtaining the necessary title research reports in accordance with LA DOTD Title Research Report Manual.

The term "Title Research Report" is defined as a report of the ownership of the required property with addresses, acquisition data, assessment and tax information, description of the property, conveyances of full ownership, conveyances of other rights (servitudes, leases, restrictions, etc.), existing ROW, recorded plats, and copy of the last acquisition. One title research report shall be obtained for each ownership.

The original and three paper copies and one electronic copy of the title research reports shall be furnished to the LA DOTD along with the final ROW map submittal, for forwarding to the Real Estate Section.

- B) Property Survey Shall consist of all investigations, studies, and field property surveys required for the preparation of a Base ROW map. The Field Property Survey shall be based on the same survey control as the Topographic Survey. The Property Survey Plat shall show all surveyed property lines and existing right of way with ties to the project centerline. Upon completion of the property survey, the Design-Builder shall notify the LA DOTD, in writing, and provide the following:
  - 1) ASCII file listing coordinates and descriptions of all found monuments;
  - 2) PDF copy of all documents (plats, maps, etc.) used to determine property line locations;
  - 3) PDF copy of title take-offs or title research reports used to determine property line locations;
  - 4) MicroStation DGN file of the Property Survey Plat; and
  - 5) PDF file of the Property Survey Plat.
- C) Title Updates Shall consist of obtaining updates of the originally acquired title research reports, if the reports are more than six months old. These updates shall be used in the preparation of the final ROW maps and also by the Design-Builder in acquiring title to the property required for the construction project.

- D) ROW Maps Shall consist of all services required to complete the Base and Final ROW Maps, described more specifically as follows:
  - 1) The Base ROW Maps shall show the adopted project centerline, all existing ROW, limits of construction, appropriate topography (residences, commercial buildings, structures, etc.), parcel line locations and ownerships, and required taking lines, with ties to the adopted project centerline. Individual parcel metes and bounds and precise area calculations are not required at this time, however, the approximate area of each required parcel and remaining area shall be determined and shown on the Base Map. These Maps shall be in the same standard format and shall form the basis for the Final ROW map. Specifically, this work shall be performed in accordance with all principles and objectives set forth in the latest issue of the LA DOTD's Location and Survey Manual-Addendum A, although currently acceptable surveying standards and methods, as approved by the Location and Survey Administrator, may be used. For purposes of a joint review meeting, the Base ROW map along with one copy of each of the title reports used in preparation of the base ROW map, shall be furnished at approximately 60% completion, to the LA DOTD for Consultation and Written Review.

Base Right of Way Map deliverables shall be as follows:

- a) Two full size paper copies of the Base Map; and
- b) PDF copy of the Base Map including all sheets named "H.xxxxxx\_60% Base Map\_yymmdd.PDF"
- The Final ROW Map preparation shall include all activities necessary to complete the Final ROW Map and shall be performed in accordance with the requirements specified in the latest issue of the LA DOTD's Location and Survey Manual Addendum A. The final ROW Map shall be the Base ROW map as described above and shall also include all revisions recommended by the LA DOTD, parcel metes and bounds, parcel acquisition blocks, parcel areas, remaining areas, Lambert coordinates on project centerline at each end of each map sheet and points of curvature (P.C.'s), points of intersection (P.I.'s) and points of tangency (P.T.'s) of project centerline curves.

Final Right of Way Map deliverable shall be as follows:

- a) The original matte films;
- b) MicroStation DGN file of the Right of Way Map;

- PDF copy of the Final Right of Way Map named "H.xxxxxx\_FINAL ROW Map\_yymmdd.PDF";
- c) PDF copy of each required Full Title Research Report with affected Parcel Numbers listed in the upper righthand corner and named "H.XXXXXX\_Parcel X.PDF"; and
- d) ASCII file containing the DOTD COGO program input commands for creating parcel descriptions suitable for use by the DOTD's Real Estate Section, named "H.XXXXXX.IN".
- E) Title Take-Off A report of the deed of ownership of the current property owner, and all survey documents, (plats, maps, etc.) associated with the current ownership deed. One Title Take-Off may be obtained for each parcel, if necessary, to expedite commencement of field work. The Title Take-Off is not considered a part of the Title Research Report and may be performed by the surveyor.
- Appraisals The Design-Builder shall select Appraisers and Review Appraisers to perform the appraisal services that meet the qualifications in the LA DOTD ROW Contract Services Minimum Requirements.. The Design-Builder shall provide two independent appraisals of each parcel that is valued over \$30,000 and will obtain a single independent appraisal for properties valued at less than \$30,000 and in those instances when the Department cannot amicably acquire clear title to property solely for reasons unrelated to the amount of just compensation to be paid, such as unopened successions, absentee defendants, or partial interests. The Design-Builder shall select a Review Appraiser to recommend compensation for approval by LA DOTD.
- G) Just Compensation The Design-Builder shall study and examine each appraisal and shall certify to LA DOTD Real Estate that the appraisals were prepared in accordance with the LA DOTD Real Estate Operations Manual. The Design-Builder shall submit the appraisals to LA DOTD for review and Approval of the recommended estimated Just Compensation amount. LA DOTD will determine the estimated Just Compensation amount and will notify the Design-Builder of the estimated Just Compensation amount to be used for negotiations.
- H) Right of Way Acquisition The Design-Builder shall select Right-of-Way Negotiators to perform the acquisition services which meet the qualifications in the LA DOTD ROW Contract Services Minimum Requirements. The Design-Builder shall be responsible for the following elements relative to ROW acquisition and shall perform such services in accordance with the LA DOTD Real Estate Operations Manual.:

- Document Preparation. The Negotiator shall prepare a negotiation packet for each affected ownership. Each negotiation packet shall include the LA DOTD informational brochure entitled "Acquisition of Right Of Way And Relocation Assistance", an Estimate of Just Compensation Letter and Summary of Just Compensation, reduced copies of the ROW and construction plan sheets that affect the required parcel, and a draft copy of the Sale instrument. In the case of multiple interests, individual packages shall be prepared for each interest owner by the Negotiator.
- Negotiations. The Negotiator shall initiate negotiations in person with affected owners within ten days of receipt of the establishment of estimated just compensation for the parcel. Each owner will be provided a minimum of thirty (30) days to review the offer. All owners will receive an Estimate of Just Compensation letter and Summary of Just Compensation. All contacts made with landowners shall be fully documented in an excel workbook created for project management provided by LA DOTD. All requests made by landowners for meetings shall be accommodated by the Negotiator. The Negotiator shall submit all counter offers made by landowners to LA DOTD for review and Approval/denial.
- Mortgage Certificates. The Negotiator shall order mortgage certificates covering the properties to be acquired for total takings, parcels with major improvements and/or damages. For those properties for which a mortgage certificate is required, all encumbrances shall be cleared. Property taxes shall be cleared for each ownership, ensuring that LA DOTD will be vested with clear, unencumbered title to the property. Any additional fees required by individual mortgage companies and financial institutions relative to clearances will be paid by LA DOTD.
- 4) Recordation. The Negotiator shall record all documents (i.e., Acts of Sale, Servitudes, etc.) in the office of the Clerk of Court. No documents need to be filed in the event of expropriation.
- 5) Payment. The Negotiator shall prepare the required vouchers for payment to property owner. Letters and check receipts shall be prepared, and delivery of payments shall be made by the Negotiator.
- Expropriation. In those instances where amicable negotiations are unsuccessful, an expropriation file shall be prepared by the Negotiator include the ownership certificate, description of parcel, letters, Negotiator's Log, and letter explaining the reasons for termination of

negotiation.

- Improvement Control. The Design-Builder shall perform all 7) improvement control activities specified in LA DOTD Real Estate Operations Manual.
- I) Relocation and Advisory Services - The Design-Builder shall provide LA DOTD with a Conceptual Stage Relocation Plan based on the preliminary plans and shall provide a ROW Stage Relocation Plan and other data necessary to begin negotiations and relocation assistance services with the affected relocatees. The Design-Builder shall select Relocation Specialist to perform the relocation assistance services which meet the qualifications in the LA DOTD ROW Contract Services Minimum Requirements. The Relocation Specialist shall prepare a relocation packet for each relocatee. The file shall identify the needs of the relocatee in support of providing relocation assistance. All contacts made with relocatee shall be fully documented in an excel workbook created for project management provided by LA DOTD. The Design-Builder shall include all appropriate documentation as detailed in LA DOTD Real Estate Operations Manual. .
  - The Design-Builder shall ensure that utility service is made available 1) to all occupied properties at all times prior to and until relocation is completed.
  - 2) The Design-Builder shall provide adequate access to all occupied properties to ensure emergency and personal vehicle access.
  - Open burning should not occur within 1,000 feet of an occupied 3) dwelling.

#### 5.2 LA DOTD'S REAL ESTATE RESPONSIBILITIES

The LA DOTD shall perform the following ROW acquisition services for the successful completion of the Work:

Review and Approval of all deliverables according to the following review A) times:

64

LA DOTD Deliverable Review Times			
	LA DOTD Review	Maximum Number	
LA DOTD Required Review	Time	of Submittals per	
	(Business Days)	Week*	
Acquisition Plan Review	10	1	

LA DOTD Deliverable Review Times				
LA DOTD Required Review	LA DOTD Review Time (Business Days)	Maximum Number of Submittals per Week*		
Title Research Report Review	10	10		
Title Update Review	5	10		
Relocation Plan Approval	10	1		
Appraisal Plan Review	10	1		
Appraisal Review	15	10		
Just Compensation Review	3	10		
Counter Offer Review	3	10		
Voucher Review /Approval/Payment	10	10		

<sup>\*</sup>Please note, LA DOTD Review Times are based on the maximum number of submittals per week. If the maximum number of submittals per week is exceeded, the review time will be adjusted accordingly.

- B) When acquisition negotiations fail for a parcel, commence condemnation proceedings pursuant to the LA DOTD Real Estate Operations Manual., provided that (1) once Design-Builder determines that eminent domain is necessary to acquire a particular parcel, Design-Builder has promptly notified LA DOTD, (2) Design-Builder has first complied with all Technical Requirements and with applicable Laws, including the Uniform Act, prerequisite to the exercise of LA DOTD's eminent domain powers, (3) Design-Builder has delivered to LA DOTD complete Expropriation Packages for Approval by LA DOTD;
- C) Process valid vouchers for payment of (1) the cost of land, improvements, damages, and administrative adjustments paid to landowners for the acquisition of parcels whether the parcels have been acquired by deed, settlement or eminent domain, and (2) relocation assistance payments to those persons or entities eligible for such payments pursuant to the Uniform Act, applicable State Law and the LA DOTD Real Estate Operations Manual., including moving expenses, supplemental housing payments, re-establishment payments and fixed payments;
- D) Attend monthly meetings with Design-Builder to review and discuss the ROW Acquisition Plan and the progress of ROW acquisition; and
- E) Make available personnel qualified to answer questions by Design-Builder and

Louisiana Department of Transportation and Development to give advice regarding ROW issues.

# ROADWAY PERFORMANCE SPECIFICATION

#### 1.0 INTRODUCTION

The Design-Builder shall plan, design and construct roadways and related work, including main roadways, ramps, travel lanes, shoulders, barriers, transitions and all other required roadway-related facilities in accordance with the criteria established in this Roadway Performance Specification. It is the Design-Builder's responsibility to obtain clarification of any unresolved ambiguity within this Roadway Performance Specification prior to proceeding with design and/or construction.

### 2.0 PERFORMANCE GOALS

The Design-Builder shall meet the following performance goals:

- A) Roadway and related features designed and constructed to LA DOTD and AASHTO guidelines with minimal design exceptions;
- B) Safe and effective roadway and roadside design;
- C) Efficient and comfortable ride for the traveling public; and
- D) Project design which provides geometric features consistent with the operational conditions in the Design-Builder's approved IMR.

Determination of Performance Goal attainment is at the sole discretion of the LA DOTD.

#### 3.0 STANDARDS AND REFERENCES

Standards cited in this Specification are LA DOTD's Roadway Standards and shall be followed.

References cited in this Specification are LA DOTD's Roadway Guidelines and are suggestions to be followed.

Should the requirements in any standard or reference conflict with those in another, the standard or reference highest on the lists presented below shall govern. Unless specified by year and date, items listed as standards or references in this Specification shall be the latest edition(s) in effect on the Proposal Due Date.

In the event of any inconsistency between the requirements (as set forth in Section 5.0), the standards (as identified in Section 3.1), or the references (as identified in Section 3.2), the inconsistency shall be resolved by giving precedence in the following order: (A) requirements; (B) standards; and (C) references.

#### 3.1 STANDARDS

- A) Louisiana Standard Specifications for Roads and Bridges, Supplemental Specifications and Special Provisions;
- B) LA DOTD Minimum Design Guidelines, urban freeway preferred values; 60 mph design speed;
- C) LA DOTD Minimum Design Guidelines, urban arterial preferred values, 45 mph design speed;
- D) LA DOTD Minimum Design Guidelines, interstate ramp preferred values, minimum 45 mph design speed;
- E) AASHTO A Policy on Design Standards Interstate System;
- F) Manual on Uniform Traffic Control Devices (MUTCD);
- G) LA DOTD Engineering Directives and Standards Manual (EDSM);
- H) AASHTO Policy on Geometric Design of Highways and Streets;
- I) AASHTO Roadside Design Guide;
- J) LA DOTD Standard Plans;
  - http://wwwsp.dotd.la.gov/Inside\_LaDOTD/Divisions/Engineering/Standard\_Plans/Pages/default.aspx
- K) Implementation Letter for Rumble Strips 07/09/2012
  - http://wwwsp.dotd.la.gov/Inside\_LaDOTD/Divisions/Engineering/Road\_Design/Systems\_Preservation/Documents/Implementation%20Letter%20for%20Rumble%20Strips%2007%2009%202012.pdf
- L) Implementation Letter for Shoulder Wedge
  - http://wwwsp.dotd.la.gov/Inside\_LaDOTD/Divisions/Engineering/Road\_Design/Systems\_Preservation/Documents/Implementation%20Letter%20for%20Shoulder%20Wedge.pdf
- M) LA DOTD Software and Deliverable Standards for Electronic Plans;
  - http://wwwsp.dotd.la.gov/Inside\_LaDOTD/Divisions/Engineering/Electronic\_

## Plans\_Delivery/Pages/default.aspx

N) Rumble Strips Special Details (Full Size);

http://wwwsp.dotd.la.gov/Inside\_LaDOTD/Divisions/Engineering/Standard\_Plans/Special%20Details/Special%20Details/Road/Rumble%20Strips-Plan%20and%20Section%20Views%20(Full%20Size)(Sht.%201%20of%202).pdf

http://wwwsp.dotd.la.gov/Inside\_LaDOTD/Divisions/Engineering/Standard\_Plans/Special%20Details/Special%20Details/Road/Rumble%20Strips-Gen%20Notes%20and%20Table%20(Full%20Size)(Sht.%202%20of%202).pdf

O) Shoulder Wedge Special Details (Full Size);

http://wwwsp.dotd.la.gov/Inside LaDOTD/Divisions/Engineering/Standard\_Plans/Special%20Details/Special%20Details/Pavement%20Preservation/Shoulder%20Wedge%20Details%20(full-size).pdf

P) Special Detail BD.2.6.1.3.01\_36 in Single Slope Bridge Barrier;

http://wwwsp.dotd.la.gov/Inside\_LaDOTD/Divisions/Engineering/Standard\_Plans/Special%20Details/Special%20Details/Bridge/06.%20Bridge%20Railing,%20Barrier%20and%20Guard%20Rail/1.%20Bridge%20Railing/BD.2.6. 1.3.01 36in%20Single%20Slope%20Bridge%20Barrier.pdf

- Q) Manual for Assessing Safety Hardware (MASH); and
- R) NCHRP Report 350.

## 3.2 REFERENCES

- A) LA DOTD Roadway Design Procedures and Details;
- B) LA DOTD Special Details;
- C) TRB Highway Capacity Manual;
- D) FHWA Interstate System Access Information Guide;

69

- E) Code of Federal Regulations (CFRs); and
- F) AASHTO Highway Safety Manual.

#### 4.0 SCOPE

The Design-Builder shall plan, design, and construct all roadway related work as necessary to conform to the Contract Documents, Part 1 – Design Build Agreement, Appendix A - Project Scope.

### 5.0 REQUIREMENTS

#### 5.1 DESIGN CRITERIA

The roadway design criteria shall be in accordance with the standards identified in Section 3.1 of this Specification and documented using the Design Report for 2017 Minimum Design Guidelines form. Materials shall conform to the Standard Specifications, Supplemental Specifications and Special Provisions.

#### 5.2 ROADWAY BARRIERS

The following requirements apply to roadway barriers;

- A) Roadway barriers are required between existing interstate mainline and new ramps to be constructed;
- B) Roadway barrier shall be <u>single slope</u> reinforced concrete and constructed on a reinforced concrete footing independent of the roadway/shoulder section;
- C) Roadway barriers shall meet the requirements of MASH Test Level 4 (TL-4) minimum. Mainline interstate median barriers shall be a minimum of 54" in height;
- D) Drain slots in all roadway barriers shall be sized and spaced equally in accordance with LA DOTD Special Detail BD.2.6.1.3.01\_36 in Single Slope Bridge Barrier;
- E) When area between the roadway shoulder section and the concrete roadway barrier/footing is less than 20' wide, full-depth paving that matches the roadway typical section and cross slope shall be placed. When area between the roadway shoulder section and the concrete roadway barrier/footing is between 20' and 40' wide, incidental concrete paving shall be placed. When area between the roadway shoulder section and the concrete roadway barrier/footing is greater than 40' wide, no paving shall be required; and
- F) Cable barrier construction shall not be permitted. Guard rail shall not be permitted, except for terminals and transitions.

# SOUND BARRIERS PERFORMANCE SPECIFICATION

#### 1.0 INTRODUCTION

The Design-Builder shall design and construct permanent sound barrier structures and foundations in accordance with the criteria established in this Sound Barriers Performance Specification. The completed sound barrier shall provide safety, functionality, durability, ease of inspection and maintenance, and pleasant aesthetics. It is the Design-Builder's responsibility to obtain clarification of any unresolved ambiguity within this Sound Barrier Performance Specification prior to proceeding with design and/or construction.

### 2.0 PERFORMANCE GOALS

The Design-Builder shall meet the following performance goals:

- A) Sound barriers consistent in color, texture, and style with existing sound barrier design throughout the I-10 and I-12 corridor within East Baton Rouge Parish. Cleaning, resurfacing, and/or repairing of existing sound barriers to remain in place shall not be required;
- B) Sound barriers that compliment other features present in the Project area such as structures, landscaping, and other highway components; and
- C) Sound barriers that meet the basic requirements with regard to height and location identified in the Highway Traffic Noise Study (the "Noise Study") performed as part of the accepted environmental document for the Project.

Determination of Performance Goal attainment is at the sole discretion of the LA DOTD.

#### 3.0 STANDARDS AND REFERENCES

Standards cited in this Specification are LA DOTD's Sound Barrier Standards and shall be followed.

References cited in this Specification are LA DOTD's Sound Barrier Guidelines and are suggestions to be followed.

Should the requirements in any standard or reference conflict with those in another, the standard or reference highest on the lists presented below shall govern. Unless specified by year and date, items listed as standards or references in this Specification shall be the latest edition(s) in effect on the Proposal Due Date.

In the event of any inconsistency between the requirements (as set forth in Section 5.0), the standards (as identified in Section 3.1), or the references (as identified in Section 3.2), the

inconsistency shall be resolved by giving precedence in the following order: (A) requirements; (B) standards; and (C) references.

#### 3.1 **STANDARDS**

- Louisiana Standard Specifications for Roads and Bridges, Supplemental A) Specifications and Special Provisions;
- B) LA DOTD State Project No. H.013897 I-10 and I-12 College Dr. Flyover Ramp, East Baton Rouge Parish, Categorical Exclusion (CE), anticipated acceptance April 2020;
- C) AASHTO LRFD Bridge Design Specifications Chapter 15 for "Design of Sound Barriers."
- D) LA DOTD Bridge Design and Evaluation Manual (BDEM) and Bridge Design Technical Memorandum (BDTM);

http://wwwsp.dotd.la.gov/Inside LaDOTD/Divisions/Engineering/Bridge D esign/Pages/BDEM.aspx

http://wwwsp.dotd.la.gov/Inside LaDOTD/Divisions/Engineering/Bridge D esign/Pages/Technical-Memoranda.aspx

- E) AASHTO LRFD Bridge Design Specifications;
- AASHTO LRFD Bridge Construction Specifications; F)
- AASHTO A Policy on Geometric Design of Highways and Streets (Desired G) Values);
- H) NS Item Description for Visual Barrier;
- LA DOTD Software and Deliverable Standards for Electronic Plans; I)

http://wwwsp.dotd.la.gov/Inside LaDOTD/Divisions/Engineering/Electroni c Plans Delivery/Pages/default.aspx.

72

- I) LA DOTD Approved Materials List (AML);
- J) **ASTM E413**;
- K) ASTM E90; and
- L) ASTM C423

#### 3.2 REFERENCES

There are no references for this Sound Barriers Performance Specification.

#### 4.0 SCOPE

The Design-Builder shall plan, design, and construct all related sound barrier work as necessary to conform to the Contract Documents, Part 1 – Design Build Agreement, Appendix A - Project Scope.

## 5.0 REQUIREMENTS

The following requirements apply to sound barriers:

#### 5.1 DESIGN CRITERIA

- A) Sound Barriers and their related substructure shall be designed and constructed according with the standards identified in Section 3.1 of this specification;
- B) Existing sound barrier substructures to be abandoned which do not conflict with new construction may be left in place, but shall be removed to a minimum of 2' below the proposed final ground;
- C) Timber components and systems shall not be allowed;
- D) Design shall include considerations for emergency access, maintenance, graffiti removal, fire hose access, and drainage;
- E) Openings shall be provided in sound walls to facilitate maintenance and mowing access. All openings shall be secured with fencing and gates to prevent unauthorized access;
- F) Design-Builder's work plan shall identify when sound barriers are to be installed, and shall stage this work such that sound barrier construction can be completed as soon as practical;
- G) Certified laboratory/test results for Sound Transmission Class (STC) (ASTM E413 and ASTM E90) shall be submitted to the Materials Section for reflective and absorptive type barrier systems. Barriers shall have a minimum STC of 30. In addition to STC, absorptive-type barrier systems require acoustical testing for Noise Reduction Coefficient (NRC) in accordance with ASTM C423. Absorptive barriers shall have a minimum

NRC of 0.80; and

H) When the area between the relocated sound barrier and the existing ROW line is less than 12' wide, incidental concrete paving shall be placed

### 5.2 SITE SECURITY

The Design-Builder shall maintain a full-time security presence when workers are not present in the immediate area of sound barrier relocation work. Security activities shall prevent unauthorized individuals from gaining access to adjacent properties where sections of sound barriers are missing.

# STRUCTURES PERFORMANCE SPECIFICATION

#### 1.0 INTRODUCTION

The Design-Builder shall design and construct new structures, and design and rehabilitate/widen existing structures, in accordance with the criteria established in this Specification. Structures may include, but are not limited to, bridges, retaining walls, major drainage structures, visual screening walls, and sign structures. The completed structures shall provide safety, functionality, durability, ease of inspection and maintenance, and an overall aesthetically consistent appearance. It is the Design-Builder's responsibility to obtain clarification of ambiguities within this Specification prior to proceeding with design and/or construction.

## 2.0 PERFORMANCE GOALS

The Design-Builder shall meet the following performance goals:

- A) Provide safe structures to the traveling public;
- B) Provide smooth ride for the traveling public on bridges and transitions from roadway surfaces to bridge surfaces;
- C) Provide structures that allow ease of access for inspection and maintenance; and
- D) Provide structures that preserve and enhance the environment and have an aesthetically consistent appearance.

Determination of Performance Goal attainment is at the sole discretion of the LA DOTD.

## 3.0 STANDARDS AND REFERENCES

Standards cited in this Specification are LA DOTD's Structures Standards and shall be followed.

References cited in this Specification are LA DOTD's Structures Guidelines and are suggestions to be followed.

Should the requirements in any standard or reference conflict with those in another, the standard or reference highest on the lists presented below shall govern. Unless specified by year and date, items listed as standards or references in this Specification shall be the latest edition(s) in effect on the Proposal Due Date.

In the event of any inconsistency between the requirements (as set forth in Section 5.0), the standards (as identified in Section 3.1), or the references (as identified in Section 3.2), the

75

inconsistency shall be resolved by giving precedence in the following order: (A) requirements; (B) standards; and (C) references.

#### 3.1 **STANDARDS**

- LA DOTD Bridge Design and Evaluation Manual (BDEM) and Bridge Design A) Technical Memoranda (BDTMs);
  - http://wwwsp.dotd.la.gov/Inside LaDOTD/Divisions/Engineering/Bridge De sign/Pages/BDEM.aspx
  - http://wwwsp.dotd.la.gov/Inside\_LaDOTD/Divisions/Engineering/Bridge\_De sign/Pages/Technical-Memoranda.aspx
- B) FHWA Load Rating for the FAST Act's Emergency Vehicles 11/03/16;
  - http://wwwsp.dotd.la.gov/Inside LaDOTD/Divisions/Engineering/Bridge De sign/Downloads/Bridge%20Load%20Rating/FHWA%20Memorandum-Load%20Rating%20For%20the%20FAST%20Act's.pdf
- Special Provision for Removal of Bridge (Hydrodemolition); C)
- D) NS Item Description for Latex Modified Concrete Overlay;
- NS Item Description for Visual Barrier; E)
- Louisiana Standard Specifications for Roads and Bridges, Supplemental F) Specifications and Special Provisions:
- G) LA DOTD Standard Plans and Special Details;
  - http://wwwsp.dotd.la.gov/Inside LaDOTD/Divisions/Engineering/Standard P lans/Pages/default.aspx
- LA DOTD Minimum Design Guidelines, Preferred Values; H)
- AASHTO A Policy on Geometric Design of Highways and Streets, Desired I) Values; and
- LA DOTD Software and Deliverable Standards for Electronic Plans. J)
  - http://wwwsp.dotd.la.gov/Inside LaDOTD/Divisions/Engineering/Electronic Plans Delivery/Pages/default.aspx

### 3.2 REFERENCES

- A) AASHTO Guide Specifications for Bridge Temporary Works;
- B) AASHTO Construction Handbook for Bridge Temporary Works;
- C) AASHTO Manual for Assessing Safety Hardware (MASH); and
- D) NCHRP Report 350.

#### 4.0 SCOPE

The Design-Builder shall plan, design, and construct all structures related project work as necessary to conform to the Contract Documents, Part 1 – Design Build Agreement, Appendix A - Project Scope.

## **5.0 REQUIREMENTS**

#### 5.1 DESIGN CRITERIA

Structural design and details shall be as required in the Standards listed in Section 3.1 and, as a minimum, materials shall conform to the Standard Specifications, Supplemental Specifications and Special Provisions.

## 5.1.1 Bridge Types

Bridge types will not be restricted to those traditionally used by the LA DOTD. Other types and components may be allowed only if they are currently accepted for general use by other United States State Department of Transportation authorities, and the Design-Builder demonstrates to LA DOTD that they will perform according to this Specification.

Experimental bridge types, timber bridges, masonry bridges, and arches will not be permitted.

Spread footings, cast-in-place piles, timber piles, and auger cast piles for bridge structure foundations will not be permitted. Steel piles exposed above ground line will not be permitted.

### **5.1.2** Bridge Aesthetics

<u>Bridges containing Sspans</u> over existing or future roadways, <u>existing or future railroad tracks</u>, <u>or navigable waterways</u> shall be supported by column bents or piers. <u>Bridge abutments may be supported by pile bents.</u>

All Class 3 concrete surface finish color shall be tinted to match Federal Standard 595C color number 30372.

The Class 3 concrete surface finish limits of BDTM.72 and Special Details may be extended as deemed appropriate to provide enhanced aesthetics to structure areas visible by the traveling public.

## **5.1.3** Bridge Cross Section and Profile

New bridge deck(s) shall be 2.5% normal crown, except for areas requiring super elevation or transition. For bridges that are to be widened, deck cross slopes shall match the existing.

The bridge railings shall be cast-in-place concrete and conform to a minimum of MASH TL-4. The bridge railing height shall be 36 inches minimum.

#### 5.1.4 Load Factors

Load factors shall conform to the BDEM. Operational Importance Factor shall be 1.05 for all structures.

### 5.1.5 Revetments

Front (longitudinal) slopes of revetments shall be 3:1 (H:V) or flatter.

Cast-in-place concrete revetments shall be provided, with the exception of revetments near streams, where riprap shall be utilized.

## **5.1.6** Existing Approach Slabs

Existing approach slabs that do not show signs of deterioration, such as pavement growth, settlement, cracking, spalling, embankment erosion, etc., do not need to be replaced and may be widened in kind if needed; otherwise, approach slabs shall be replaced. Replacement of existing approach slabs may require additional evaluation and strengthening of the end bents. Approach slabs may be modified to accommodate the existing end bent or vice versa.

#### **5.1.7** Decks

Partial depth pre-cast concrete deck forms will not be permitted.

Asphalt overlay on structures will not be permitted.

#### **5.1.8** Bridge Bearing Assemblies

All anchor bolts, nuts, and washers shall be stainless steel.

## 5.1.9 Structural Steel

All structural steel, such as girders, cross-frames, and connections, shall be painted. The

Design-Builder shall provide a gloss finish for top coat. The color numbers in Table 811-1 of the Standard Specifications are for pigment color matching purposes only.

## 5.1.10 Bridge Load Rating

The Design-Builder shall submit As-Designed and As-Built bridge load ratings in accordance with the BDEM and this Structures Performance Specification.

#### 5.2 STRUCTURE REHABILITATION AND PRESERVATION

Rehabilitation and preservation plans shall be developed by the Design-Builder in accordance with this Specification. The plans shall be based upon the Design-Builder's review of the inspection reports included in Part 5 - Engineering Data and inspection of the structures by the Design-Builder.

Structure preservation work shall include, but is not limited to; structural concrete patching of exposed surfaces, bridge washing and Class 3 surface finish application. Installation of scour countermeasures, such as revetment, at the existing portion of the I-10 Ward's Creek Bridge abutments, shall not be considered required structure preservation work. Bridge washing shall include cleaning decks, joints, drains, bearings, superstructure and substructure elements, and visible concrete revetment of debris, bird droppings, contaminants, and other deleterious materials. Class 3 surface finish application shall include surface preparation and finish application. The Design-Builder shall apply Class 3 surface finish in accordance with the table in BDTM.72, titled "Concrete Surface Finish Application Guidelines."

All work requiring lane closures shall adhere to the closure restrictions and requirements of the Maintenance of Traffic Performance Specification. If widening bridge structures as part of project work, Design-Builder shall follow Part I, Chapter 6 of the BDEM.

## **5.2.1** Existing Drainage Structures to Remain in Place

Rehabilitation of drainage structures shall include, but is not limited to, cleaning, repair of cracks, correction of settlement issues, including barrels and headwalls. Rehabilitation shall not reduce the hydraulic capacity of the structure as defined in the Drainage Performance Specification included in this RFP.

## 5.3 VISUAL SCREENING WALL (VSW)

The new I-10 westbound flyover ramp to College Drive shall have a VSW placed along the full length of the right side of the structure in relation to the direction of travel. A VSW shall be placed on the north side of any portion of roadway and/or structure that meets the following:

A) An offset from the existing ROW line of 250 feet or less and

## B) A surface elevation of 44 feet or greater.

The top of the VSW shall follow the vertical geometry of the <u>roadway structure</u> and shall be no less than 14 feet above the highest point of the <u>roadway surface and/or</u> bridge deck.

#### 5.4 HURRICANE PREPAREDNESS

The Design-Builder shall have a hurricane preparedness plan to address securing and protection of the structure elements and the project site during a hurricane event. The Design-Builder shall submit a copy of the plan within 90 days of NTP to LA DOTD for Consultation and Written Comment.

#### 6.0 FINAL SUBMITTALS

All submittals shall be logically organized and indexed for the entire project. All plans and calculations shall be sealed, signed and dated by a Louisiana Licensed Professional Engineer.

Final submittals shall be as follows:

- A) Design Calculation Book (including As-Designed Rating);
- B) Final Plans;
- C) As-Built Plans;
- D) Working Drawings/Shop Drawings;
- E) As-Built Rating; and
- F) Other information as required in the standards listed in Section 3.1 of this specification.

Design Calculation Book contents and format shall conform to BDEM.

Final Plans format shall be Microstation DGN files conforming to requirements of Section 3.1.

As-Built Rating contents and format shall conform to BDEM.

Working Drawings and Shop Drawings format shall be electronic PDF format conforming to Section 801.05.2.1 of the Standard Specifications.

## UTILITIES PERFORMANCE SPECIFICATION

#### 1.0 INTRODUCTION

The relocation of utility lines conflicting with the construction of the Project shall be done in accordance with the criteria established in this Utilities Performance Specification. The Design-Builder may choose to design around existing utility lines where not restricted elsewhere; otherwise, the Design-Builder will be responsible for resolving the relocation of any utility conflicts in accordance to LA DOTD policies and procedures so that there is no loss of service during the contract period. It is the Design-Builder's responsibility to obtain clarification of any unresolved ambiguity within this Utilities Performance Specification prior to proceeding with design and/or construction.

#### 2.0 PERFORMANCE GOALS

The Design-Builder shall meet the following performance goals:

- A) Design that minimizes utility conflicts;
- B) Construction methods that ensure existing utility services are not disrupted; and
- C) Resolution of utility conflicts which does not delay the Project.

Determination of Performance Goal attainment is at the sole discretion of the LA DOTD.

### 3.0 STANDARDS AND REFERENCES

Standards cited in this Specification are LA DOTD's Utilities Standards and shall be followed.

References cited in this Specification are LA DOTD's Utilities Guidelines and are suggestions to be followed.

Should the requirements in any standard or reference conflict with those in another, the standard or reference highest on the lists presented below shall govern. Unless specified by year and date, items listed as standards or references in this Specification shall be the latest edition(s) in effect on the Proposal Due Date.

In the event of any inconsistency between the requirements (as set forth in Section 5.0), the standards (as identified in Section 3.1), or the references (as identified in Section 3.2), the inconsistency shall be resolved by giving precedence in the following order: (A) requirements; (B) standards; and (C) references.

#### 3.1 STANDARDS

- A) 23 U.S.C. Part 109(I) (1);
- B) 23 Code of Federal Regulation (C.F.R.) Titles 23 and 49;
- C) 23 U.S.C. Part 123;
- D) 23 U.S.C. Part 645, Subpart a;
- E) 23 U.S.C. Part 645, Subpart b;
- F) 49 C.F.R., 186 to 199.
- G) Louisiana Revised Statute 48:381;
- H) Louisiana Administrative Code, Title 70 Transportation, Part II Utilities;
- I) "ASCE Standard Guideline for the Collection and Depiction of Existing Subsurface Utility Data.", CI/ASCE 38-02; and
- J) LA DOTD Utilities Relocation Website

http://wwwsp.dotd.la.gov/Inside\_LaDOTD/Divisions/Engineering/Road\_Design/UtilitiesRelocation/Pages/default.aspx

#### 3.2 REFERENCES

A) LA DOTD Utilities Relocation Forms

http://wwwsp.dotd.la.gov/Inside\_LaDOTD/Divisions/Engineering/Road\_Design/UtilitiesRelocation

B) LA DOTD Right-of-Way/Utility Permit

http://wwwsp.dotd.la.gov/Inside\_LaDOTD/Divisions/Engineering/Road\_Design/Right-of-Way/Pages/default.aspx

#### 4.0 SCOPE

The Design-Builder shall execute all utilities related project work as necessary to conform to the Contract Documents, Part 1 – Design Build Agreement, Appendix A - Project Scope.

## 5.0 REQUIREMENTS

## 5.1 EXISTING UTILTIES

Subsurface Utility Engineering (SUE) within the existing ROW throughout the Project corridor is provided in the Reference Documents. The Design-Builder is responsible for gathering any additional information as may be required to determine any conflicts between utilities and the design of the Project.

Utilities may remain in their existing locations within the Project Right-of-Way (ROW) if the existing location will not adversely affect the construction, operation, safety, maintenance, and/or use of the Project, and will not conflict with LA DOTD policies.

### 5.2 RELOCATION OF UTILTIES

#### **5.2.1** Coordination

If utility relocation is required, the Design-Builder shall communicate, cooperate, and coordinate with LA DOTD, the utility owners and potentially affected third parties, as necessary for performance of the utility relocation Work.

When utilities are to be relocated, the Design-Builder shall coordinate with the utility owner to determine which of the following three options will be utilized:

- A) The utility owner designs and relocates utility;
- B) The utility owner provides the design for the relocation of the utility and the Design-Builder relocates the utility; or
- C) The Design-Builder designs and relocates the utility. Prior to relocation, the utility owner must approve the design.

The Design-Builder must ensure complete satisfaction of the utility owner in the relocation of any utility. The Design-Builder must ensure that the utility owner will accept the utility and responsibility for maintenance and upkeep of the utility once it has been relocated.

The LA DOTD will not reimburse, as a utility relocation cost, the acquisition of property outside of the Project ROW.

### **5.2.2** Agreements and Permits

The Design-Builder shall be responsible for coordinating all efforts in the relocation of any utility located within the LA DOTD right-of-way that are in conflict with the construction of the project, including the verification of existing utilities, and preparing all necessary Utility Relocation Agreements (URAs) and permits for such relocation as described below. Subject to LA DOTD's approval, the Design-Builder shall be responsible for (a) entering into all

necessary URAs with the utility owners and securing execution (by the utility owner and the Design-Builder's authorized representative) of all such URAs, and (b) securing execution (by the Department and the utility owner) of all such permits.

URAs between the utility owner and the Design-Builder and/or permits between the utility owner and the LA DOTD are required for the following situations:

- A) A URA is required whenever a utility line located within LA DOTD right-ofway is required to be relocated. In this agreement, the cost distribution and responsibility of the work to be done is specified;
- B) An LA DOTD Right-of-Way utility permit with appropriate supplement(s) is required whenever a utility line is to be relocated inside the LA DOTD right-of-way; and
- C) A URA is required if the utility owner relocates their utility line outside of the LA DOTD right-of-way stating that the utility line will be moved to private property and includes the cost distribution required between the Department and utility owner.

## **5.2.3** Federal Utility Requirements

The Design-Builder shall comply with any federal laws/codes governing the design and construction of a utility.

The Project is subject to 23 CFR Part 645 Subpart A (including without limitation its requirements as to plans, specifications, estimates, charges, tracking of costs, credits, billings, records retention, and audit) and FHWA's associated policies. The Design-Builder shall comply (and shall require the utility owners to comply) with 23 CFR Part 645 Subpart A and all associated FHWA policies as necessary for any utility relocation costs to be eligible for reimbursement from any federal financing or funding. The Design Builder acknowledges, however, that (a) it is not anticipated that the Design-Builder will be eligible for FHWA reimbursement of any utility relocation outlays, and (b) the Design-Builder will not have any share in any reimbursement from FHWA or other federal financing or funding that LA DOTD may receive on account of utility relocations. All costs incurred by the Design Builder in complying with 23 CFR Part 645 Subpart A and the associated FHWA policies are included in the Lump Sum Contract Price.

#### **5.2.4** Documentation

The Design-Builder is responsible of providing written documentation to the LA DOTD of any written URAs and procedures affecting the utilities on the project.

## 5.2.5 Cost of Relocating Utility Lines

The following requirements apply to the cost of relocating utility lines:

- A) LA DOTD Obligations The LA DOTD will reimburse the Design-Builder by Change Order for any pre-approved utility relocation costs, in accordance with URAs executed under Section 5.2.2 of this Specification. The LA DOTD will not pay for betterments as a utility relocation cost.
- B) Betterments Replacements for existing Utilities shall be designed and constructed to provide service at least equal to that offered by the existing Utilities, unless the utility owner specifies a lesser replacement. Utility Enhancements are not included in the Work. All betterments will be at 100% the utility owner cost, regardless of location.

## I-10 & I-12 COLLEGE DR FLYOVER RAMP DESIGN-BUILD PROJECT

EAST BATON ROUGE PARISH

STATE PROJECT NO. H.013897 FEDERAL PROJECT NO. H013897

## **REQUEST FOR PROPOSALS**

February 11, 2020 CONFORMED COPY

**CONTRACT DOCUMENTS** 

PART 4 – REQUEST FOR PROPOSALS PLANS







## TABLE OF CONTENTS

1.0	INTRODUCTION
2.0	DIRECTIVE PLANS
3.0	INDICATIVE PLANS
	NDIX A - I-10 & I-12 COLLEGE DR FLYOVER RAMP <del>PROJECT LIMITS ANI</del> NCEPTUAL LAYOUT
<b>A DDE</b>	NDIY R - 1.10 & 1.12 COLI FOE DR FLYOVER RAMP REVISED PROJECT LIMITS

#### 1.0 INTRODUCTION

This Part 4 – Request for Proposal Plans contains one a Project conceptual layout plan at Appendix A – I-10 & I-12 College Dr Flyover Ramp Project Limits and Conceptual Layout and an Appendix B – I-10 & I-12 College Dr. Flyover Ramp Revised Project Limits layout, both are to be used for the Project. The proposed Project conceptual layout plan contained in Appendix A and the revised Project limits in Appendix B shows the layouts that defines the design-build project. This plan is categorized as having both Directive and Indicative features.

## 2.0 DIRECTIVE PLANS

The Project layout plan contained in Appendix AB is categorized as Directive for the Project limits.

#### 3.0 INDICATIVE PLANS

The Project conceptual layout plan—contained in Appendix A is categorized as indicative in all aspects—other than those listed in Section 2.0. The Design-Builder shall use the Project layout planAppendix A – I-10 & I-12 College Dr Flyover Ramp Conceptual Layout and Appendix B – I-10 & I-12 College Dr. Flyover Ramp Revised Project Limits layout to develop the final design of the proposed facility. The Project layout—conceptual plan may be modified as required by the Design-Builder's final design efforts. However, any changes to the Project layout—conceptual plan that result in reduced capacity and/or modifications to the Environmental Document will require approval from LA DOTD.

## I-10 & I-12 COLLEGE DR FLYOVER RAMP DESIGN-BUILD PROJECT

EAST BATON ROUGE PARISH

STATE PROJECT NO. H.013897 FEDERAL PROJECT NO. H013897

## **REQUEST FOR PROPOSALS**

February 11, 2020 CONFORMED COPY

CONTRACT DOCUMENTS

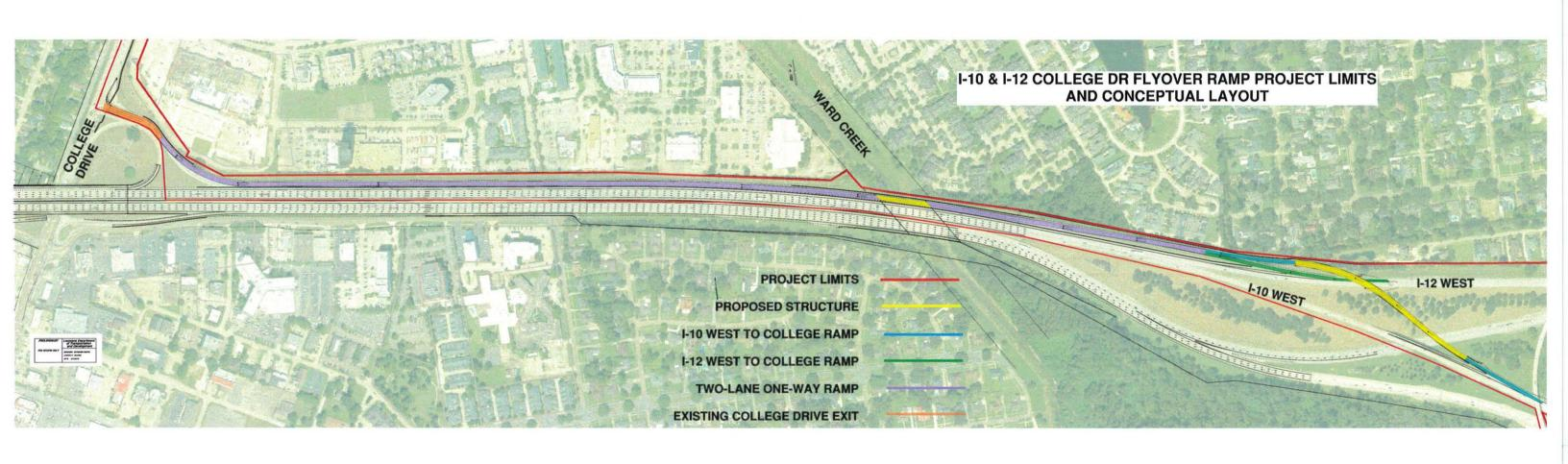
PART 4 – REQUEST FOR PROPOSALS PLANS

APPENDIX A
I-10 & I-12 COLLEGE DR FLYOVER RAMP
PROJECT LIMITS AND CONCEPTUAL LAYOUT









## I-10 & I-12 COLLEGE DR FLYOVER RAMP DESIGN-BUILD PROJECT

**EAST BATON ROUGE PARISH** 

STATE PROJECT NO. H.013897 FEDERAL PROJECT NO. H013897

## **REQUEST FOR PROPOSALS**

**CONFORMED COPY** 

**CONTRACT DOCUMENTS** 

PART 4 – REQUEST FOR PROPOSALS PLANS

APPENDIX B

I-10 & I-12 COLLEGE DR FLYOVER RAMP

REVISED PROJECT LIMITS









## I-10 & I-12 COLLEGE DR FLYOVER RAMP DESIGN-BUILD PROJECT

EAST BATON ROUGE PARISH

STATE PROJECT NO. H.013897 FEDERAL PROJECT NO. H013897

## **REQUEST FOR PROPOSALS**

February 11, 2020 CONFORMED COPY

**CONTRACT DOCUMENTS** 

PART 5 – ENGINEERING DATA







## TABLE OF CONTENTS

1.0	INTRODUCTION	1
2.0	BATON ROUGE GREEN	1
3.0	BRIDGE REPORTS	1
4.0	ENVIRONMENTAL	1
5.0	GEOTECHNICAL	.22
	HYDRAULICS	
	NON-STANDARD ITEMS	_
	SPECIAL PROVISIONS	_
	SURVEY	
	TRAFFIC	_
10.0		· <u>'</u> '

## 1.0 INTRODUCTION

This Part 5 – Engineering Data contains the Engineering Data that is being provided by LA DOTD to the Design-Builder for use on this Project. This data may not be all Engineering Data required by the Design-Builder to design and construct this Project. If additional data is required, it is the responsibility of the Design-Builder to obtain. The Design Builder is responsible for field verifying any provided data on their own, and are not to rely on this data exclusively.

The Engineering Data contained herein is categorized as follows:

### 2.0 BATON ROUGE GREEN

A) H.013897 BRG Cost Estimate.

#### 3.0 BRIDGE REPORTS

- A) 052770 I-10 WB over Wards Creek:
  - 1) Inspection Report; and
  - 2) Rating Report;
- B) 611950 I-10 WB over I-12 EB:
  - 1) Inspection Resport;
  - 2) Rating Report 1997; and
  - 3) Rating Report 2002; and
- C) 612090 I-12 WB to I-10 EB (Ramp):
  - 1) Inspection Report; and
  - 2) Rating Report.
- D) Bridge Lead Testing:
  - 1) H.013897 10Wover12E and 12Wto10E Lead Test Results.pdf
  - 2) H.013897 10W over Ward Creek Lead Test Results.pdf

#### 4.0 ENVIRONMENTAL

- A) Environmental Documents (placeholder);
  - 1) H.013897 USACE JD.
  - 2) H.013897 CE Document FHWA APP.pdf
- B) Permits:
  - 1) Shape Files:
    - a) 040\_012\_001\_Wetlands\_061418.cpg;
    - b) 040 012 001 Wetlands 061418.dbf;
    - c) 040\_012\_001\_Wetlands\_061418.idx;
    - d) 040\_012\_001\_Wetlands\_061418.prj;
    - e) 040 012 001 Wetlands 061418.sbn;

1

- f) 040\_012\_001\_Wetlands\_061418.sbx;
- g) 040\_012\_001\_Wetlands\_061418.shp; and
- h) 040\_012\_001\_Wetlands\_061418.shx; and
- C) Phase I ESA:
  - 1) H.004100 Phase I ESA Report; and
  - 2) H.004100 Phase I ESA Report Appendices.
- D) Noise Study:
  - 1) H.013897 TNM Model.

## 5.0 GEOTECHNICAL

- A) H.013897 Borings Logs-Final-Sealed;
- B) H.013897 Geotechnical Field and Lab Report
- C) H.013897 Raw geotechnical data.gpj; and
- D) H.013897 Soil Survey.

### 6.0 HYDRAULICS

A) H.013897 Hydraulic Analysis.pdf.

## 7.0 NON-STANDARD ITEMS

- A) NS Latex Modified Concrete Overlay (05-17);
- B) NS Visual Barrier (09-19);
- C) NS Fiber Optic Cable (05-17) (NSITS);
- D) NS Fiber Optic Conn Splice (-5-17) (NSITS);
- E) NS Fiber Optic Conn Splice Tray (-5-17) (NSITS);
- F) NS Pullbox in Ground (05-17) (NSITS); and
- G) NS Splice Closure, Outdoor (05-17) (NSITS).

### 8.0 SPECIAL PROVISIONS

A) SP Removal of Bridge (Hydrodemolition) (04-19).

#### 9.0 SURVEY

- A) Updated Survey:
  - 1) ALG File:
    - a) H.004100.5\_Phase II & III.alg;
  - 2) Documents:
    - a) H.004100.5\_Project Control Report;
    - b) H.004100.5 Project Location Report Phase III;
    - c) H.004100.5\_ TBM Tabulation Form\_Phase III;
    - d) H.004100.5\_ Utility Letter District;
    - e) H.004100.5\_ Utility Letter HQ;
    - f) H.004100.5\_ Utility Owner Contact List; and
    - g) H.004100.5\_ Work Area Sketch;
  - 3) Electronic Survey:
    - a) H.004100.5\_2D Alignment\_Phase III;
    - b) H.004100.5 DTM Phase III;
    - c) H.004100.5\_DTM\_Phase III\_Bridges;
    - d) H.004100.5\_Phase III.alg;
    - e) H.004100.5\_Phase III;
    - f) H.004100.5\_Phase III.dtm;
    - g) H.004100.5\_Phase III\_All Points;
    - h) H.004100.5\_Phase III\_All Points2;
    - i) H.004100.5 Phase III City Lake Bridge.dtm;
    - j) H.004100.5\_Phase III\_I10 at College.dtm;
    - k) H.004100.5\_Phase III\_I10 over I12.dtm;
    - 1) H.004100.5\_Phase III\_I10.dtm;
    - m) H.004100.5\_Phase III\_I12 LOOP TO I10.dtm;
    - n) H.004100.5 Phase III NarinDr.dtm;
    - o) H.004100.5\_Phase III\_Wards Creek.dtm;
  - 4) Field Data:
    - a) Bench Levels:
      - i) GSI Files:
        - A. 150 GSI Files;
      - ii) Levels:
        - B. 33 EXCEL Files;
    - b) FWD:
      - i) H.004100.5\_Phase III.fwd;
    - c) GPS:
      - i) GPS Files:
        - A. GPS-2:
          - 1. 01-11-18:
            - a. 1232\_0111\_080849.m00; and
            - b. 1232\_0111\_124011.m00;
          - 2. 01-12-18:
            - a. 1232\_0112\_075010.m00; and
            - b. 1232\_0112\_130310.m00;

```
3.
             01-19-18:
                    1232_0119_100223.m00;
      4.
             02-20-18:
                    1232_0220_131354.m00;
             a.
      5.
             04-05-18:
                    6683 0405 074220.m00;
             a.
      GPS-5:
В.
       1.
             01-12-18:
                    6712_0112_074423.m00;
      2.
             01-16-18:
                    1232_0116_073828.m00; and
                    1232_0116_115558.m00;
             b.
      3.
             01-18-18:
                    6683_0118_113117.m00;
             a.
C.
      GPS-6:
             01-11-18:
       1.
                    6683_0111_081531.m00;
             a.
      2.
             01-16-18:
                    4170_0116_120602.m00;
       3.
             01-18-18:
                    1232_0118_100101.m00;
      4.
             01-19-18:
                    6683_0119_102300.m00;
             a.
             02-20-18:
      5.
                    6683_0220_093725.m00; and
             a.
                    6683_0220_123413.m00;
             b.
D.
      GPS-7:
       1.
             01-11-18:
                    6712_0111_080126.m00;
             a.
      2.
             01-18-18:
                    6712_0118_091735.m00;
             a.
      GPS-8:
E.
       1.
             01-11-18:
                    4170_0111_080515.m00;
      2.
             01-16-18:
                    6712_0116_123515.m00;
      3.
             01-18-18:
                    4170_0118_092933.m00;
             a.
      4.
             02-20-18:
                    1232_0220_101540.m00;
             a.
F.
      GPS-9:
             01-11-18:
       1.
                    6683_0111_135927.m00;
             a.
      2.
             01-12-18:
                    6683_0112_130237.m00;
             a.
```

```
3.
             01-16-18:
                    4170_0116_072049.m00;
             02-20-18:
      4.
                    4170_0220_100210.m00; and
             a.
                    4170_0220_124840.m00;
             b.
G.
      GPS-10:
       1.
             01-12-18:
                    6712_0112_125402.m00;
      2.
             01-18-18:
                    6683_0118_093037.m00; and
             a.
                    6683_0118_134818.m00;
             b.
      GPS-11:
H.
       1.
             01-11-18:
                    6712_0111_124943.m00
      2.
             01-18-18:
                    4170_0118_115538.m00;
             a.
      GPS-12:
I.
       1.
             01-12-18:
                    6683_0112_075302.m00;
      2.
             01-16-18:
                    6712_0116_072259.m00;
             a.
       3.
             01-18-18:
             a.
                    1232_0118_121943.m00; and
                    1232_0118_133605.m00;
             b.
J.
      GPS-13:
             01-12-18:
       1.
                    4170_0112_130601.m00;
             a.
      2.
             01-18-18:
                    4170_0118_140948.m00;
             a.
K.
      GPS-14:
       1.
             01-12-18:
                    4170_0112_081625.m00;
      2.
             01-18-18:
                    6712_0118_144222.m00;
             a.
L.
      GPS-15:
       1.
             04-05-18:
                    1232_0405_074701.m00; and
             a.
                    1232_0405_074752.m00;
             b.
M.
      GPS-16:
       1.
             04-05-18:
                    6712 0405 074548.m00;
             a.
                    6712_0405_074700.m00; and
             b.
                    6712 0405 074807.m00;
             c.
Processed Files:
      231 FWD Files;
A.
```

ii)

- c) RAW:
  - i) 446 SDR Files; and
  - ii) 261 RAW Files;
- 5) Field Notes:
  - a) 212 PDF Files;
- 6) Reference Files Updates:
  - a) H.004100.5\_Phase III\_Additional Bridge Data; and
  - b) H.004100.5\_Phase III\_Additional Bridge Data.fwd.

### B) Property Survey

- 1) Geometry:
  - a) H013897\_RWpnts.csv
- 2) Miscellaneous Plats
  - a) 2486 001.pdf
  - b) assessor info.pdf
  - c) CLOISTER THE.jpg
  - d) CLOISTER THE.pdf
  - e) CLOISTER THE\_7A.jpg
  - f) CLOISTER THE\_7A.pdf
  - g) CORPORATE SQUARE\_44A (1).jpg
  - h) CORPORATE SQUARE\_44A (1).pdf
  - i) CORPORATE SQUARE\_44A.jpg
  - j) CORPORATE SQUARE\_44A.pdf
  - k) H103897\_MAPS.pdf
  - 1) index map 1.pdf
  - m) index map 2.pdf
  - n) index map 2a.pdf
  - o) index map 2b.pdf
  - p) index maps.pdf
  - q) JEFFERSON PLACE\_\_1.jpg
  - r) JEFFERSON PLACE\_\_1.pdf
  - s) JEFFERSON PLACE\_1.jpg
  - t) JEFFERSON PLACE\_1.pdf
  - u) maps.pdf

#### 3) Survey

- a) Baton\_Rouge\_East\_O30091D1\_geo.pdf
- b) Baton\_Rouge\_West\_O30091D2\_geo.pdf
- c) border right-of-way plan.dgn
- d) border\_right-of-way\_plan\_title sheet.dgn
- e) border\_right-of-way\_plan-Default.dwn
- f) H013897\_000.dgn
- g) H013897\_000.pdf
- h) H013897 001.dgn
- i) H013897\_001.pdf
- j) H013897\_002.dgn
- k) H013897 002.pdf

- l) H013897\_003.dgn
- m) H013897\_003.pdf
- n) H013897\_004.dgn
- o) H013897\_004.pdf
- p) h013897\_exrw.dgn
- q) H013897\_Property Survey.pdf
- <u>r)</u> Points.dgn
- s) right-of-way title sheet.dgn
- t) VIC-5.tfw
- u) VIC-5.tiff

#### 10.0 TRAFFIC

- A) MOU:
  - 1) <u>Memorandum of Understanding, Interchange Modification Report Directional Ramp from I-10 WB to College Drive, East Baton Rouge Parish, LA (executed)<del>LA DOTD</del> and FHWA Signed MOU for IMR;</u>
- B) Sign Support Reports:
  - 1) 6117-060 8.18.2016;
  - 2) 6117-079 9.20.2016;
  - 3) 6117-080 9.10.2016;
  - 4) 6117-120 10.12.2016;
  - 5) 6117-126 10.12.2016;
  - 6) 6117-127 10.12.2016;
  - 7) 6117-128 10.12.2016;
  - 8) 6117-133 10.14.2016;
  - 9) 6117-134 10.14.2016;
  - 10) 6117-136 10.14.2016;
  - 11) 6117-137 10.14.2016;
  - 12) 6117-138 10.14.2016;
  - 13) 6117-141 10.20.2016;
  - 14) 6117-192 12.21.2016; and
  - 15) 6117-193 12.21.2016.
- C) Mesoscopic Model:
  - 1) Final AM:
    - a) errors;
    - b) Media;
    - c) Scripts;
    - d) tmp;
    - e) BR\_AM\_FINAL.dqp;
    - f) BR\_AM\_FINAL (zipped);
    - g) charts;
    - h) legends;
    - i) properties;

- j) Scenarios (zipped);
- k) timespace; and
- l) worksheets;
- 2) Final PM:
  - a) Animation:
    - i) layers:
      - A. Vehicles: and
      - B. Web Basemap;
    - ii) PM:
      - A. Calibration 22:
        - 1. Dynameq\_191014\_131846.webm; and
        - 2. Dynameq\_191014\_144141;
        - B. Custom\_subareas; and
      - C. Dynameq\_subareas;
  - b) errors;
  - c) Media;
  - d) Scripts;
  - f) tmp;
  - g) BR\_PM\_FINAL.dqp;
  - h) charts;
  - i) legends;
  - j) properties;
  - k) Scenarios (zipped);
  - 1) timespace; and
  - m) worksheets;
- 3) 3TrafficVolume\_VehicleClassCounts\_UpdateOct2018\_map.kmz;
- 4) Appendix A-2 Raw Traffic Count Data (zipped);
- 5) Appendix B-1 CRPC Travel Demand Model (zipped);
- 6) Appendix B-2 Traffic Signal Inventory (zipped);
- 7) Appendix B-3 Origin-Destination Data (zipped);
- 8) DYNAMEQ Model User Information.pdf; and
- 9) H004100-Traffic Eng Analysis Rpt Mesoscopic Model Development and Calibration-FINAL.pdf.
- D) Traffic Counts:
  - 1) Legend for traffic counts.pdf
  - 2) Site 10-11-55.pdf
  - 3) Site 56.pdf
  - 4) Site 57.pdf
  - 5) Site 58.pdf
- E) Additional Traffic Data:
  - 1) 1 Appendix 1A- Count Checklists.pdf
  - 2) 7 Appendix 1B- Final Data Collection Results Report (College TMC 3-31-2011).pdf
  - 3) 2019 Congestion Scan (Essen to Acadian).png

- 4) 2019 Congestion Scan (Siegen to LA 1).png
- 5) College (Bennington to Concord) NB ADT.pdf
- 6) College (Bennington to Concord) SB ADT.pdf
- 7) College (Concord to Perkins) NB ADT.pdf
- 8) College (Concord to Perkins) SB ADT.pdf
- 9) College (Constitution to Bennington) NB ADT.pdf
- 10) College (Constitution to Bennington) SB ADT.pdf
- 11) College (Corporate to I-10 WB Ramp) NB ADT.pdf
- 12) College (Corporate to I-10 WB Ramp) SB ADT.pdf
- 13) College (I-10 WB Ramp to I-10 EB Ramp) NB ADT.pdf
- 14) College (I-10 WB Ramp to I-10 EB Ramp) SB ADT.pdf
- 15) College @ Constitution and I-10 EB (9-9-14) (S-327) .pdf
- 16) College @ Corporate (03-17-20) (C-026) .pdf
- 17) College @ I-10 WB 2-10-11.pdf
- 18) College @ I-10 Westbound (3-18-20) (S-036).pdf
- 19) Congestion Scan Results.xls
- 20) I-10 EB @ College Dr\_Volume.jpg
- 21) I-10 EB @ College Dr\_Volume.pdf
- 22) Site 59 COLLEGE DR @ I-10 WB RAMPS.pdf
- 23) Speed Curves from Essen to Acadian.pdf
- 24) Origin Destination Data
  - 1) H.013897 LADOTD Provided Origin Destination Information

### F) Traffic Assignments:

- 1) CRPC Traffic Assignment 2022-2042.pdf
- 2) CRPC TransCAD Map 2022 and 2042.pdf
- 3) H.013897 2015 BaseYear\_NoBuild.

## I-10 & I-12 COLLEGE DR FLYOVER RAMP DESIGN-BUILD PROJECT

EAST BATON ROUGE PARISH

STATE PROJECT NO. H.013897 FEDERAL PROJECT NO. H013897

## **REQUEST FOR PROPOSALS**

February 11, 2020 CONFORMED COPY

**CONTRACT DOCUMENTS** 

PART 6 – DESIGN-BUILDER'S PROPOSAL







## DESIGN-BUILDER'S TECHNICAL PROPOSAL

## DESIGN-BUILDER'S LUMP SUM PRICE PROPOSAL